

April 12, 2021

By email
SECURITIES AND EXCHANGE COMMISSION
Secretariat Building, PICC Complex
Roxas Boulevard, Pasay City

Attention: Dir. Vicente Graciano P. Felizmenio, Jr.

Market and Securities Regulation Department

Re: Definitive Information Statement for 2021 Annual Meeting

- DMCI Holdings, Inc.

Gentlemen:

We respectfully submit the following documents of **DMCI HOLDINGS**, **INC.** (the "Corporation") in relation to the conduct of its annual stockholders' meeting on May 18, 2021, at 9:30 a.m. via remote communication:

- (1) Notice of Meeting signed by the Corporate Secretary with Agenda Rationale;
- (2) Proxy form;
- (3) Definitive Information Statement ("PIS") signed by the Corporate Secretary;
- (4) List of Beneficial Owners as of March 31, 2021;
- (5) Management Report;
- (6) 2020 Audited Financial Statements ("AFS");
- (7) Statement of Management Responsibility ("SMR") signed by the required signatories;
- (8) Certification of its Compliance Officer that except for Mr. Isidro A. Consunji who is a board member of the Construction Industry Authority of the Philippines (CIAP) and Philippine Overseas Construction Board (POCB), none of the directors / officers is connected with the government;
- (9) POCB and CIAP certification consenting to the election of Mr. Isidro A. Consunji;
- (10) Certifications of the Independent Directors, Messrs. Honorio Reyes-Lao and Antonio Jose Periquet, signed by each independent director; and,
- (11) Instructions on participation in the annual meeting via remote communication.

We also refer to your comments on the Preliminary Information Statement of the Corporation and we provide our answers/ comments thereon as follows:

are e	Ъ.				
SEC Comment	Response				
Present to the stockholders various	The DIS was revised to incorporate				
matters relating to the previous	the various matters pertaining to the				
meeting	previous stockholders' meeting.				
	-				
Security ownership of certain record	Please refer to Page 8				
and beneficial owners of more than					
5%					
Security ownership of management	Please refer to Page 8				
Summary compensation table	The DIS was revised to provide the				
	total per diems received by the				
	directors in 2020. The directors are				
	not entitled to any compensation				
	other than per diem.				
Market Price and Dividends -	Revised to indicate "first quarter of				
	<u> </u>				
presentation of high and low sales	2021" instead of "first quarter of				
price for each quarter within the last	2020"				
two fiscal years					
Legal matter paragraph in the	The legal matter is in the Auditor's				
Auditor's Report (Financial	Report on supplementary schedules				
Reporting Bulletin No. 1)	(page 141 of the Consolidated				
	Audited Financial Statements).				
	l				

Thank you.

Very truly yours,

ATTY. NOEL A. LAMAN

Corporate Secretary



NOTICE OF ANNUAL MEETING OF STOCKHOLDERS

Dear Stockholders:

Please be notified that the annual meeting of stockholders of DMCI Holdings, Inc. (the "Corporation") will be held virtually on May 18, 2021 at 9:30 A.M. with the following agenda:

- (1) Call to Order
- (2) Report on Attendance and Quorum
- (3) Approval of Minutes of Previous Stockholders' Meeting
- (4) Management Report for the year ended December 31,2020
- (5) Ratification of All Acts of the Board of Directors and Officers during the preceding year
- (6) Appointment of Independent Auditor
- (7) Re-Election of Independent Directors (SEC MC No. 4-2017)
 - (a) Mr. Antonio Jose Periquet
 - (b) Mr. Honorio O. Reyes-Lao
- (8) Election of Directors including the Independent Directors
- (9) Other Matters
- (10) Adjournment

Stockholders of record as of April 7, 2021 will be entitled to notice of and to vote at the said annual meeting or any adjournment or postponement thereof.

Given the current emergency health crisis, stockholders may only attend by remote communication, by voting in absentia, or by appointing the Chairman or the President or the Chief Finance Officer as proxy. Stockholders who intend to attend the said meeting should notify the Corporation by sending an email to dmcihi asm@dmcinet.com. The Corporation will send the instructions for joining the virtual annual meeting via email to each stockholder who will signify his/her intention to attend the same.

Deadline for submission of proxies is on May 8, 2021 via mail or email at dmcihi_asm@dmcinet.com. Validation of proxies shall be held on May 13, 2021, 2:00 p.m., at the principal office of the Corporation, or virtually, as may be necessary or required.

Makati City, Metro Manila,

April 12. 2021

For the Board of Directors:

ATTY. NOEL A. LAMAN

Corporate Secretary

^{*} DMCI Holdings, Inc. Dividend Policy: The Corporation is committed to provide reasonable economic returns to its shareholders with a dividend payout ratio of at least 25% of the preceding year's Consolidated Core Net Income, or the reported net income excluding all foreign exchange, mark-to-market gains and losses and non-recurring items. The Corporation may, from time to time, pay special dividends as a return of excess funds to shareholders as determined by the Board of

Directors upon considering the investing and operating needs of the Corporation. The policy is subject to availability of retained earnings, and subject further to compliance with applicable laws, rules and regulations on dividend declarations.

AGENDA DETAILS AND RATIONALE

- 1. Call to Order. The Chairman of the Board of Directors, Mr. Isidro A. Consunji, will call the meeting to order.
- Certification of Notice and Quorum. The Corporate Secretary, Atty. Noel A. Laman, will certify that copies of the Notice were sent to the stockholders of record, and will certify the number of shares present at the meeting, for the purpose of determining the presence of quorum for the transaction of corporate business.
- 3. Approval/ratification of the minutes of the annual meeting of stockholders held on July 14, 2020. The minutes of the July 14, 2020 annual stockholders' meeting are posted on the company's website. Hardcopies will also be distributed during the meeting. The stockholders will be requested to approve the said minutes. The proposed resolution reads as follows:

"RESOLVED, That the stockholders of DMCI Holdings, Inc. (the "Corporation") hereby approve the minutes of the annual stockholders' meeting of the Corporation held on July 14, 2020."

4. Approval of the Management Report for the year ending December 31,2020. The President will report on the performance of the company for the year 2020. The proposed resolution reads as follows:

"RESOLVED, That the stockholders of DMCI Holdings, Inc. (the "Corporation") hereby approve the Management Report for the year ending December 31, 2020."

5. Ratification of Acts of Directors and Officers Resolutions, contracts, and acts of the board of directors and management for ratification refer to those passed or undertaken by them during the year and for the day to day operations of the Company as contained or reflected in the attached annual report and financial statements and more specifically identified in item 9 (2) of the Information Statement. The proposed resolution reads as follows:

"RESOLVED, That the stockholders of DMCI Holdings, Inc. approve, ratify and confirm all the acts, decisions and resolutions of the Board of Directors and officers of the Corporation made or undertaken from July 14, 2020 and until the date of this meeting as they are reflected in the books and records of the Corporation."

6. Appointment of Independent Auditors. The stockholders will be requested to approve the appointment of SyCip, Gorres, Velayo & Co. as independent auditors of the Corporation. The proposed resolution reads as follows:

"RESOLVED, That the stockholders of DMCI Holdings, Inc. approve, ratify and confirm, as they do hereby, the appointment of SyCip Gorres Velayo & Co. as the external auditors of the Corporation for the current year."

- 7. Re-election of Mr. Antonio Jose U. Periquet as Independent Director. The Company will seek shareholders' approval to re-elect Mr. Periquet as Independent Director for the current term May 2021 to May 2022), notwithstanding that this will be his tenth (10th) year counted from 2012 pursuant to SEC MC No. 4-2017.
- 8. Re-election of Mr. Honorio O. Reyes-Lao as Independent Director. The Company will seek shareholders' approval to re-elect Mr. Periquet as Independent Director for the current term May 2021 to May 2022), notwithstanding that this will be his tenth (10th) year counted from 2012 pursuant to SEC MC No. 4-2017.
- 9. Election of Directors. The profiles / business experience of the candidates to the Board of Directors are provided in the information statement. The candidates for this year are as follows:

Regular Directors:

ISIDRO A. CONSUNJI CESAR A. BUENAVENTURA JORGE A.CONSUNJI HERBERT M. CONSUNJI MA. EDWINA C. LAPERAL LUZ CONSUELO A. CONSUNJI MARIA CRISTINA C. GOTIANUN

Independent Directors:

HONORIO O.REYES-LAO ANTONIO JOSE U. PERIQUET

- 10. Other Matters. The stockholders to propose such other matters.
- 11. Adjournment. After all the businesses have been considered, the meeting shall be adjourned.

Participation via Remote Communication

The conduct of the annual stockholders' meeting will be streamed live, and stockholders may attend, and participate at the annual meeting by remote communication by following the instructions below:

- 1. Starting April 17, 2021, stockholders who intend to participate remotely should notify the Corporation by sending an email to dmcihi asm@dmcinet.com.
- 2. An email confirmation and further instructions for the registration and voting will be provided to the stockholders.
- 3. A link will be sent by email to stockholders who will indicate their intention to participate at the annual meeting through remote communication. The stockholders should access the link provided by the company in order to register their attendance at the annual stockholders' meeting. Once the registration of the stockholders is validated by the company, the company shall send an email to the stockholders which shall contain the link for the May 18, 2021 annual stockholders' meeting. The stockholders may attend the said annual meeting on May 18, 2021 by accessing such link.
- 4. Stockholders who intend to vote in absentia are required to submit their vote through the online voting portal to be provided by the company upon confirmation of their registration. Votes should be submitted not later than 5:00 PM on May 17, 2021.
- 5. Stockholders who intend to attend and vote by proxy should submit their respective proxies by mail or by email to dmcihi_asm@dmcinet.com not later than May 8, 2021. No further changes on the proxies will be accommodated after the deadline.

Access to Notice of Meeting, Agenda and Rationale, Proxy Form, Definitive Information Statements, Financial Statements, Minutes of Annual Stockholders' Meeting dated May 18, 2021 can be downloaded by scanning the QR Code provided herewith.

Likewise, you may also download it from the company's website by clicking this link:

http://www.dmciholdings.com/corporate_governance/page/2021-annual-stockholders-meeting

Electronic copies of the same documents are also available at the PSE Edge.

Hard copies of the DIS will be available upon request of the stockholder. You can submit your request by calling (632) 8888 3000 or by sending an email to dmcihi_asm@dmcinet.com



PROXY FORM DMCI HOLDINGS, INC.

Item 1. Identification

This proxy is being solicited for and on behalf of the Management of the Corporation. The Chairman of the Board of Directors or, in his absence, the President of the Corporation will vote the proxies at the annual stockholders' meeting to be held on May 18, 2021.

Item 2. Instruction

- (a) The proxy must be duly accomplished by the stockholder of record as of Record Date. A proxy executed by a corporation shall be in the form of a board resolution duly certified by the Corporate Secretary or in a proxy form executed by a duly authorized corporate officer accompanied by a Corporate Secretary's Certificate quoting the board resolution authorizing the said corporate officer to execute the said proxy.
- (b) Duly accomplished proxies may be mailed or submitted via email to the Corporate Secretary of the Corporation not later than May 8, 2021 at the following address:

The Corporate Secretary
DMCI Holdings, Inc.
3rd Floor, DACON Building
2281 Pasong Tamo Extension
1231 Makati City
Philippines

Email: asm2020@dmcinet.com

- (c) In case of shares of stock owned jointly by two or more persons, the consent of all co-owners must be necessary for the execution of the proxy. For persons owning shares in an "and/or" capacity, any one of them may execute the proxy.
- (d) Validation of proxies will be held by the Stock Transfer Agent on May 13, 2021 at 2:00 p.m. at the principal office of the Corporation at the 3rd Floor, DACON Building, 2281, Don Chino Roces Avenue, Makati City, Philippines.
- (e) Unless otherwise indicated by the stockholder, a stockholder shall be deemed to have designated the Chairman of the Board of Directors, or in his absence, the President of the Corporation, or in his absence, the Chief Finance Officer, as his proxy for the annual stockholders meeting to be held on May 18, 2021.
- (f) If the number of shares of stock is left in blank, the proxy shall be deemed to have been issued for all of the stockholder's shares of stock in the Corporation as of Record Date.
- (g) The manner in which this proxy shall be accomplished, as well as the validation hereof shall be governed by the provisions of SRC Rule 20 (11)(b)
- (h) The stockholder executing the proxy shall indicate the manner by which he wishes the proxy to vote on any of the matters in (1), (2), (3), (4), and (5) below by checking the appropriate box. Where the boxes (or any of them) are unchecked, the stockholder executing the proxy is deemed to have authorized the proxy to vote for the matter.

The Undersigned hereby appoints the Chairman of the Board of Directors of DMCI Holdings, Inc., or in his absence, the President of DMCI Holdings, Inc., or in his absence, the Chief Finance Officer of DMCI Holdings, Inc. as his/her/its Proxy to attend the above annual meeting of the stockholders of DMCI Holdings, Inc., and any adjournment or postponement thereof, and thereat to vote all shares of stock held by the undersigned as specified below and on any matter that may properly come before said meeting.

FOR	(1)	Approval/rat	ification of the minutes o	f the annual stockholders' meeting held on July 14, 2020.	
FOR		□ FOR	☐ AGAINST	□ ABSTAIN	
Ratification of the acts of the Board of Directors and Officers as contained in the attached annual report, the audited financial statements of the Corporation for the year ended December 31, 2020 and discussed in item 9 (2) of the Information Statement. FOR	(2)	Approval of t	he Management Report		
financial statements of the Corporation for the year ended December 31, 2020 and discussed in item 9 (2) of the Information Statement. FOR		□ FOR	☐ AGAINST	□ ABSTAIN	
Appointment of SGV & Co. as Independent External Auditors FOR	(3)	financial stat	ements of the Corporation	•	
Gong Gong Gong Gong Gong Gong Gong Gong		□ FOR	☐ AGAINST	□ ABSTAIN	
(5) Re-election of Mr. Antonio Jose U. Periquet as Independent Director FOR	(4)	Appointment of S	GV & Co. as Independent	External Auditors	
Gordan Grand		□ FOR	☐ AGAINST	□ ABSTAIN	
Grown	(5) 1		•	·	
FOR all nominees listed below, except those whose names are stricken out WITHHOLD authority to vote for all nominees listed below. (Instruction: To strike out a name or withhold authority to vote for any individual nominee, draw a line through the nominee's name in the list below). Regular Directors: ISIDRO A. CONSUNJI CESAR A. BUENAVENTURA JORGE A. CONSUNJI HERBERT M. CONSUNJI MA. EDWINA C. LAPERAL LUZ CONSUELO A. CONSUNJI MARIA CRISTINA C. GOTIANUN Independent Directors: ANTONIO JOSE U. PERIQUET HONORIO O. REYES-LAO	(6)				
□ WITHHOLD authority to vote for all nominees listed below. (Instruction: To strike out a name or withhold authority to vote for any individual nominee, draw a line through the nominee's name in the list below). Regular Directors: ISIDRO A. CONSUNJI CESAR A. BUENAVENTURA JORGE A. CONSUNJI HERBERT M. CONSUNJI MA. EDWINA C. LAPERAL LUZ CONSUELO A. CONSUNJI MARIA CRISTINA C. GOTIANUN Independent Directors: ANTONIO JOSE U. PERIQUET HONORIO O. REYES-LAO	(7) I	Election of Direct	ors.		
(Instruction: To strike out a name or withhold authority to vote for any individual nominee, draw a line through the nominee's name in the list below). Regular Directors: ISIDRO A. CONSUNJI CESAR A. BUENAVENTURA JORGE A. CONSUNJI HERBERT M. CONSUNJI MA. EDWINA C. LAPERAL LUZ CONSUELO A. CONSUNJI MARIA CRISTINA C. GOTIANUN Independent Directors: ANTONIO JOSE U. PERIQUET HONORIO O. REYES-LAO		□ FOR	all nominees listed below	, except those whose names are stricken out	
nominee's name in the list below). Regular Directors: ISIDRO A. CONSUNJI CESAR A. BUENAVENTURA JORGE A. CONSUNJI HERBERT M. CONSUNJI MA. EDWINA C. LAPERAL LUZ CONSUELO A. CONSUNJI MARIA CRISTINA C. GOTIANUN Independent Directors: ANTONIO JOSE U. PERIQUET HONORIO O. REYES-LAO		□ WIT	HHOLD authority to vote	for all nominees listed below.	
ISIDRO A. CONSUNJI CESAR A. BUENAVENTURA JORGE A. CONSUNJI HERBERT M. CONSUNJI MA. EDWINA C. LAPERAL LUZ CONSUELO A. CONSUNJI MARIA CRISTINA C. GOTIANUN Independent Directors: ANTONIO JOSE U. PERIQUET HONORIO O. REYES-LAO		•		vithhold authority to vote for any individual nominee, draw a line throu	ıgh the
CESAR A. BUENAVENTURA JORGE A. CONSUNJI HERBERT M. CONSUNJI MA. EDWINA C. LAPERAL LUZ CONSUELO A. CONSUNJI MARIA CRISTINA C. GOTIANUN Independent Directors: ANTONIO JOSE U. PERIQUET HONORIO O. REYES-LAO	Regu	lar Directors:			
ANTONIO JOSE U. PERIQUET HONORIO O. REYES-LAO	CES JOI HE MA LUZ	SAR A. BUENAVEI RGE A. CONSUNJI RBERT M. CONSU A. EDWINA C. LAP Z CONSUELO A. C	ntura Inji Peral Ponsunji		
HONORIO O. REYES-LAO	Inde	pendent Director	s:		
□ FOR □ AGAINST □ ABSTAIN					
		□ FOR	☐ AGAINST	□ ABSTAIN	

Item 3. Revocability of Proxy

Any stockholder who executes the proxy enclosed with this statement may revoke it at any time before it is exercised. The proxy may be revoked by the stockholder executing the same at any time by submitting to the Corporate Secretary a written notice of revocation not later than the start of the meeting, or by attending the meeting in person and signifying his intention to personally vote his shares. Shares represented by an unrevoked proxy will be voted as authorized by the stockholder.

Item 4. Persons Making the Solicitation

The solicitation is made by the Management of the Corporation. No director of the Corporation has informed the Corporation in writing that he intends to oppose an action intended to be taken up by the Management of the Corporation at the annual meeting. Solicitation of proxies shall be made through the use of mail or personal delivery. The Corporation will shoulder the cost of solicitation which is approximately Php80,000.00.

Item 5. Interest of Certain Persons in Matters to be Acted Upon

	for director, or associate of any of the foregoing, has any substantial interest, direct or indirect, any matter to be acted upon at the annual stockholders' meeting to be held on May 18, 2021
Date	(Signature above printed name, including title when signing for a corporation or partnership or as an agent, attorney or fiduciary).
	No. of shares held:

COVER SHEET

																			_			O 9) 5					8	3
			-	I	1			_	-		_		I	-						SLC	. Ne	yısı	lau)	vuii	IDEI	1 1		_
D	М	С	Ι		Н	0	L	D	Ι	N	G	S	,	Ι	N	С	•												
											(Cor	npa	ny's	Fu	II Na	ame	!)											
3	R	D		F	L	R		D	Α	С	0	N		В	L	D	G			2	2	8	1						
Р	Α	S	0	N	G		Т	Α	М	0		Е	Х	Т		М	Α	K	Α	Т	Ι		С	Ι	Т	Υ			
			•				(B	Busir	ness	Ad	dre	ss:	No.,	Str	eet	City	/ / T	ow	n /	Prov	inc	e)			•			,	
		Н	ERB	ERT	М.	COI	NSU	JNJI			1											888	8-30	000					
					act F												L		Со	mp		Tel				ımb	er		
1 Mo	SEC Form 20-IS Definitive Information Statement (2021 Annual Stockholders' Meeting) Month Day Fiscal Year SEC Form 20-IS Definitive Information Statement (2021 Annual Stockholders' Meeting) Month Day Annual Meeting																												
									S	eco	nda	ıry l	ice	N. nse		oe, I	f Ap] oplic	able	е									
С		F	[)																	Nor	ne							
De	pt F	Requ	uirir	g th	nis D	oc										Am	end	led .	Arti	cles	Nu	mbe	er/	Sec	tior	1			
							_					ĺ				To	otal	Am	<u>o</u> un	t <u>of</u>	Во	rrov	ving	S					
Tot	al I	No.	of S	Stoc	khol	der	S							D	om	estic	2						Fore	eign)				
	To be accomplished by SEC Personnel concerned																												
File	: Nu	ımb	er			<u> </u>	<u> </u>	<u> </u>	_			•				L	CU				_								
Do	cun	nen	t ID	<u> </u>		I										Cas	hie	r			_								
	STAMPS																												
	Remarks: Please use BLACK ink for scanning purposes $_{f Page\ 1\ of\ 42}$																												

SECURITIES AND EXCHANGE COMMISSION

SEC FORM 20-IS

INFORMATION STATEMENT PURSUANT TO SECTION 20 OF THE SECURITIES REGULATION CODE

- 1. Check the appropriate box:
 - [] Preliminary Information Statement
 - $\lceil \sqrt{\rceil}$ Definitive Information Statement
- 2. Name of Corporation as specified in its charter: **DMCI Holdings, Inc.**
- 3. Province, country or other jurisdiction of incorporation or organization: **Philippines**
- 4. SEC Identification Number: ASO95-002283
- 5. BIR Tax Identification Code: **004-703-376**
- 6. Address of principal office Postal Code: 3rd Floor, Dacon Building

2281 Don Chino Roces Avenue

1231 Makati City Metro Manila

- 7. Corporation's telephone number, including area code: (632) 8888-3000
- 8. Date, time and place of the meeting of security holders:

May 18, 2021 9:30 A.M.

Via Remote Communication

- 9. Approximate date on which the Information Statement is first to be sent or given to security holders: **April 17, 2021**
- 10. In case of Proxy Solicitations:

Name of Person Filing the Statement/Solicitor: The Management of the Corporation

Address and Telephone No.: 3rd Floor, Dacon Building

2281 Don Chino Roces Avenue

1231 Makati City Metro Manila (632) 8888-3000

11.	Securities registered pursuant to Sections 8 and 12 of the Code or Sections 4 and 8 of the RSA
	(information on number of shares and amount of debt is applicable only to corporate registrants):

Title of Each Class	No. of Shares Outstanding	<u>Amount</u>
Common Shares	13,277,470,000	Php13,277,470,000.00
Preferred Shares	960	960.00
TOTAL	13,277,470,960	Php13,277,470,960.00

12.	Are any or all of Corp	oration's Securities Listed with t	he Philippine Stock Exchange?
	Yes	()	No ()

PART I INFORMATION REQUIRED IN INFORMATION STATEMENT

A. GENERAL INFORMATION

Item 1. Date, Time and Place of Meeting

The enclosed proxy is solicited for and on behalf of the Management of **DMCI HOLDINGS, INC.** (hereinafter called the "Corporation") for use in connection with the annual meeting of the stockholders to be held on May 18, 2021 (Tuesday), at 9:30 A.M. via virtual or remote communication.

The Notice, form of proxy and QR Code with access to the Definitive Information Statement and other related documents will be sent to the stockholders of record as of April 7, 2021 (the "Record Date") or will be published in two newspapers of general circulation in both print and online format on or before April 17, 2021, in accordance with the requirements of the Securities and Exchange Commission (SEC).

The matters to be considered and acted upon at such meeting are referred to in the Notice and are more fully discussed in this statement.

The complete mailing address of the Corporation is:

3rd Floor, Dacon Building 2281 Don Chino Roces Avenue 1231 Makati City Metro Manila, Philippines

In view of the current COVID-19 global pandemic, stockholders may only attend by remote communication, by voting in absentia, or by appointing the Chairman of the meeting as proxy. Stockholders who intend to attend the said meeting by remote communication should notify the Corporation by sending an email to dmcihi asm@dmcinet.com

Participation via Remote Communication

The conduct of the annual stockholders' meeting will be streamed live, and stockholders may attend, and participate at the annual meeting by remote communication by following the instructions below:

- 1. Starting April 17, 2021, stockholders who intend to participate remotely should notify the Corporation by sending an email to dmcihi asm@dmcinet.com.
- 2. An email confirmation and further instructions for the registration and voting will be provided to the stockholders.
- 3. A link will be sent by email to stockholders who will indicate their intention to participate at the annual meeting through remote communication. The stockholders should access the link provided by the company in order to register their attendance at the annual stockholders' meeting. Once the registration of the stockholders is validated by the company, the company shall send an email to the stockholders which shall contain the

- link for the May 18, 2021 annual stockholders' meeting. The stockholders may attend the said annual meeting on May 18, 2021 by accessing such link.
- 4. Stockholders who intend to vote in absentia are required to submit their vote through the online voting portal to be provided by the company upon confirmation of their registration. Votes should be submitted not later than 5:00 PM of May 17, 2021.
- 5. Stockholders who intend to attend and vote by proxy should submit their respective proxies by mail or by email to dmcihi_asm@dmcinet.com not later than May 8, 2021. No further changes on the proxies will be accommodated after the deadline.

Item 2. Dissenter's Right of Appraisal

The proposed corporate actions to be voted upon by the stockholders at the May 18, 2021 annual meeting are not among the items provided in Section 80 of the Revised Corporation Code of the Philippines, with respect to which a dissenting stockholder may exercise his appraisal right. Thus, the dissenter's right of appraisal as provided under Section 80 of the Revised Corporation Code of the Philippines is not applicable in any of the matters to be voted upon by the stockholders.

Item 3. Interest of Certain Persons in or Opposition to Matters to be Acted Upon

No director, officer, nominee for director, or associate of any of the foregoing, has any substantial interest, direct or indirect, by security holdings or otherwise, on any matter to be acted upon, other than election to office. No director has informed the Corporation in writing of any intention to oppose any action to be taken during the meeting.

B. CONTROL AND COMPENSATION INFORMATION

Item 4. Voting Securities and Principal Holders thereof

(a) As of March 31, 2021, the Corporation has the following outstanding shares:

Common shares (voting)

13,277,470,000 shares*

*Of the total outstanding common shares, 688,113,605 common shares representing 5.18% of the outstanding common shares are owned by foreign shareholders.

(b) The Record Date for the Annual Stockholders' Meeting is on April 7, 2021. Only the holders of Common Shares as of the Record Date shall be entitled to vote on the following matters to be submitted for stockholders' approval: (i) approval of the minutes of the previous meeting, (ii) approval of the Management Report for the year ending December 31, 2020; (iii) ratification of all acts of the Board of Directors and officers during the previous year, (iv) appointment of the independent auditor, (v) reappointment of the independent directors who have served for more than nine years from January 1, 2012, and (v) election of directors.

(c) In the election of directors, every stockholder entitled to vote shall have the right to vote in person or by proxy the number of common shares of stock standing in his name as of Record Date. A stockholder entitled to vote may vote such number of shares for as many persons as there are directors to be elected, or he may cumulate said shares and give one candidate as many votes as the number of directors to be elected multiplied by the number of his shares shall equal, or he may distribute them on the same principle among as many candidates as he shall see fit. Provided, that the total number of votes cast by a stockholder shall not exceed the number of shares owned by him as shown in the books of the Corporation multiplied by the whole number of directors to be elected.

Pursuant to the provisions of Article III, Section 3 of the Amended By-Laws of the Corporation, all nominations for the election of directors shall be submitted in writing to the Board of Directors, with the consent of the nominees, at least sixty (60) days before the scheduled annual stockholders' meeting.

With respect to the other matters to be submitted for stockholders' approval, each outstanding common share shall be entitled to one vote.

(d) Security Ownership of Certain Record and Beneficial Owners

The following table sets forth as of **March 31, 2021**, the record and/or beneficial owners of more than 5% of the outstanding Common Shares of the Corporation which are entitled to vote and the amount of such record and/or beneficial ownership.

Title of Class	Name, Address of Record Owner and Relationship with Issuer	Name and Address of Beneficial Owner and Relationship with Record Owner	Citizenship	Number of Shares Held	Percent of Class
Common	DACON Corporation 2281 Chino Roces Ave., Makati City Dacon Corp. is a stockholder of the Corporation	See attached Schedule 2. Beneficial owners are stockholders of Dacon Corp. 1	Filipino	6,621,561,069	49.87%
Common	DFC Holdings, Inc.	See attached Schedule 2		2,379,799,910	17.92%

¹ Mr. Jorge A. Consunji and/or Ma. Edwina C. Laperal, and/or Maria Cristina C. Gotianun shall have the right to vote the shares of DACON Corporation.

	Dacon Bldg.	Beneficial	Filipino		
	2281 Don	owners are	,		
	Chino Roces	stockholders			
	Avenue,	of DFC			
	Makati City	Holdings,			
	DFC	Inc.			
	Holdings, Inc.	iiic.			
	is a				
	stockholder				
	of the				
	Corporation				
Common	Philippine	See			
Common	Central	attached			
	Depository,	Schedule 2.		3,127,845,343	23.56%
		Scriedule 2.	Filipino	5,127,645,545	25.50%
	Inc. (PCD) Ground	The	Filipino		
		The			
	Floor, Makati	beneficial			
	Stock	owners of			
	Exchange	such shares			
	Building	are			
	6767, Ayala	Philippine			
	Avenue	Depository			
	Makati City	and Trust			
	PCD is the	Corporation			
	registered	("PDTC")			
	owner of the	participants,			
	shares in the	who hold			
	books of the	the shares			
	Corporation's	on their			
	transfer	behalf or on			
	agent	behalf of			
		their clients			
	Philippine	(See			
	Central	attached			
Common	Depository,	Schedule 2.)	Foreign		
	Inc. (PCD)				
	Ground	The		646,676,705	04.87%
	Floor, Makati	beneficial			
	Stock	owners of			
	Exchange	such shares			
	Building	are			
	6767, Ayala	Philippine			
	Avenue	Depository			
	Makati City	and Trust			
	PCD is the	Corporation			
	registered	("PDTC")			
	owner of the	participants,			
	3	participanto,	<u> </u>	<u> </u>	

shares in the	who hold		
books of the	the shares		
Corporation's	on their		
transfer	behalf or on		
agent	behalf of		
	their clients		

Below is the list of the individual beneficial owners under PCD, Inc. account holding more than 5% of the outstanding Common Shares of the Corporation.

Title of Class	Name and Address of Beneficial Owner and Relationship with Record Owner	Citizenship	Number of Shares Held	Percent of Class
Common	NONE	-	-	-

There is no person under PCD account who hold more than 5% of the company's shares.

(e) Security Ownership of Management

The table sets forth as of **March 31, 2021** the record or beneficial stock ownership of each Director of the Corporation and all Officers and Directors as a group.

Title of	Name of Beneficial Owner	Amount and	Nature of	Citizenship	Percent of
Class		Beneficial O	wnership		Class
Common	Isidro A. Consunji	65,000	Direct	Filipino	0.0005%
Common	Cesar A. Buenaventura	900,000	Direct	Filipino	0.0068%
Common	Ma. Edwina C. Laperal	3,315,000	Direct	Filipino	0.0050%
Common	Jorge A. Consunji	5,000	Direct	Filipino	0.0000%
Common	Herbert M. Consunji	23,000	Direct	Filipino	0.0002%
Common	Luz Consuelo A. Consunji	101,000	Direct	Filipino	0.0008%
Common	Antonio Jose U. Periquet	125,000	Direct	Filipino	0.0009%
Common	Honorio O. Reyes-Lao	185,000	Direct	Filipino	0.0014%
Common	Maria Cristina C. Gotianun	5,500	Direct	Filipino	0.0000%
Common	Noel A. Laman	100,000	Direct	Filipino	0.0008%
Common	Ma. Pilar P. Gutierrez	0	N/A	Filipino	0.0000%
Common	Cherubim O. Mojica	0	N/A	Filipino	0.0000%
Aggregate	Ownership of Directors and				
Officers as	a group, unnamed	4,824,500	Direct	Filipino	0.0164%

All the above named directors and officers of the Corporation are the record and beneficial owners of the shares of stock set forth opposite their respective names.

(f) Voting Trust Holders of 5% or more

The Corporation is not aware of any person holding more than 5% of the shares of Corporation under a voting trust or similar agreement.

(g) Changes in Control

From January 1, 2020 to date, there has been no change in control of the Corporation. Neither is the Corporation aware of any arrangement which may result in a change in control of it.

(h) Certain Relationship and Related Transactions

Related parties are considered to be related if one party has the ability, directly or indirectly, to control the other party or exercise significant influence over the other party in making the financial and operating decisions. Parties are also considered to be related if they are subject to common control or common significant influence which includes affiliates. Related parties may be individuals or corporate entities.

The Group, in the regular conduct of business, has entered into transactions consisting of construction contracts, equipment rentals, sale and purchases of goods, services and properties, reimbursement of operating expenses, with associates, joint ventures and other related parties. Transactions entered into with related parties are made at normal commercial prices and terms. These are settled in cash, unless otherwise specified.

Material related party transactions are reviewed by the Audit and Related Party Transactions Committee of the Board and properly disclosed in the accompanying consolidated financial statements. The Company have approval requirements and limits on the amount and extent of related party transactions in compliance with the requirements under Revised SRC Rule 68.

Refer to **Note 20 – Related Party Transactions of the 2020 Audited Consolidated Financial Statements** for further details.

Item 5. Directors and Executive Officers

(a) Incumbent Directors and Executive Officers.

The following are the incumbent directors and executive officers of the Corporation:

Name	Position	Age	Citizenship
Isidro A. Consunji	Chairman of the Board President/Chief Executive Officer	72	Filipino
Cesar A. Buenaventura	Vice-Chairman of the Board	91	Filipino
Herbert M. Consunji	Director/Executive Vice President & Chief Finance Officer/Chief Compliance Officer/Chief Risk Officer	68	Filipino
Ma. Edwina C. Laperal	Director/ Treasurer	59	Filipino

Maria Cristina C. Gotianun	Director/ Assistant Treasurer	66	Filipino
Luz Consuelo A. Consunji	Director	67	Filipino
Jorge A. Consunji	Director	69	Filipino
Antonio Jose U. Periquet	Director (Independent)	59	Filipino
Honorio O. Reyes-Lao	Director (Independent)	76	Filipino
Noel A. Laman	Corporate Secretary	81	Filipino
Ma. Pilar P. Gutierrez	Asst. Corporate Secretary	44	Filipino
Cherubim O. Mojica	Vice President & Corporate	43	Filipino
	Communications Head		

The incumbent directors of the Corporation have been nominated to the Board of Directors for the ensuing year and they have all accepted their respective nomination.

The following are the Corporate Governance Committees pursuant to the Corporation's Manual on Corporate Governance and Article VI of the Amended By-laws.

BOARD COMMITTEES	MEMBERS
Audit and Related Party Transaction (RPT)	Honorio O. Reyes-Lao (Chairman)
	Antonio Jose U. Periquet
	Cesar A. Buenaventura
Risk Oversight	Antonio Jose U. Periquet (Chairman)
	Honorio O. Reyes-Lao
	Jorge A. Consunji
Corporate Governance	Antonio Jose U. Periquet (Chairman)
(with functions of Nomination & Election and	Honorio O. Reyes-Lao
Compensation & Remuneration committees)	Cesar A. Buenaventura
Executive Committee	Isidro A. Consunji (Chairman)
	Cesar A. Buenaventura
	Jorge A. Consunji
	Herbert M. Consunji
	Antonio Jose U. Periquet

On February 14, 2007, the SEC approved the Company's Amended By-Laws which incorporated the provisions of SRC Rule 38. The nominees for independent directors namely, Messrs. Antonio Jose U. Periquet and Honorio O. Reyes-Lao. Pursuant to SEC Memorandum Circular No. 4, series of 2017, the independent directors shall serve for a maximum cumulative term of nine (9) years, and that the reckoning of the cumulative nine-year term is from the year 2012. Pursuant to the said SEC circular, both Messrs. Honorio Reyes-Lao and Antonio Jose U. Periquet have been independent directors of the Company for nine (9) years since 2012. The Corporation is seeking shareholders' approval of the re-election of Messrs. Antonio Jose U. Periquet and Honorio O. Reyes-Lao as independent directors for the current year (2021-2022) which will be their 10th year as independent directors counted from their term for the period July

2012- July 2013 under SEC Memorandum Circular No. 4, series of 2017. Please refer to Item 5 (d) providing for the justification on their re-election.

(b) Term of office.

The term of office of the directors and executive officers is one (1) year from their election as such until their successors are duly elected and qualified.

(c) Business experience of the Directors and Officers during the past five (5) years.

BOARD OF DIRECTORS

1. Regular Directors

Isidro A. Consunji – is 72 years old; has served the Corporation as a regular director for twenty five (26) years since March 1995; is a regular Director of the following: (Listed) Semirara Mining and Power Corp. and Atlas Consolidated Mining and Development Corp.; (Non-listed) D. M. Consunji, Inc., DMCI Project Developers, Inc., DMCI Mining Corp., DMCI Power Corp., DMCI Masbate Corp., Maynilad Water Holdings, Co. Inc., Maynilad Water Services, Inc., Sem-Calaca Power Corp., Southwest Luzon Power Generation Corp., Sem-Calaca Res Corp., Sem-Cal Industrial Park Developers, Inc., Semirara Claystone, Inc., Dacon Corp., DFC Holdings, Inc., Beta Electric Corp. and Crown Equities, Inc., Wire Rope Corporation of the Philippines, Philippine Overseas Construction Board (Chairman), Construction Industry Authority of the Phils. Education. Bachelor of Science in Engineering (University of the Philippines), Master of Business Economics (Center for Research and Communication), Master of Business Management (Asian Institute of Management), Advanced Management (IESE School, Barcelona, Spain). Civic Affiliations. Philippine Overseas Construction Board, Chairman, Construction Industry Authority of the Philippines, Board Member, Philippine Constructors Association, Past President, Philippine Chamber of Coal Mines, Past President, Asian Institute of Management Alumni Association, Member, UP Alumni Engineers, Member, UP Aces Alumni Association, Member.

Cesar A. Buenaventura — is 91 years old; has served the Corporation as a regular director for twenty six (26) years since March 1995; is a regular/independent Director of the following: (Listed) Semirara Mining and Power Corp., iPeople Inc. (Independent Director), Petroenergy Resources Corp., Concepcion Industrial Corp (Independent Director); Pilipinas Shell Petroleum Corp. (Independent Director); International Container Terminal Services, Inc. (Independent Director); (Non-listed) D.M. Consunji, Inc., Mitsubishi-Hitachi Power Systems Phils, Inc. (Chairman) Education. Bachelor of Science in Civil Engineering (University of the Philippines), Masters Degree in Civil Engineering, Major in Structures (Lehigh University, Bethlehem, Pennsylvania). Civic Affiliations. Pilipinas Shell Foundation, Founding Member, Makati Business Club, Board of Trustee University of the Philippines, Former Board of Regents, Asian Institute of Management, Former Board of Trustee, Benigno Aquino Foundation, Past President, Trustee of Bloomberry Cultural Foundation, Trustee of ICTSI Foundation Inc.; Special Recognition. Honorary Officer, Order of the British Empire (OBE) by Her Majesty Queen Elizabeth II; MAP Management Man of the Year 1985; One of the top 100 graduates of the University of the Philippines College of Engineering in its 100-year History

Herbert M. Consunji – is 68 years old; has served the Corporation as a regular director for twenty six (26) years since March 1995; is a regular Director of the following: (*Listed*) Semirara Mining and Power Corporation; (*Non-listed*) D.M. Consunji, Inc., Subic Water and Sewerage Company, Inc., DMCI Mining Corp., Sem-Calaca Res Corporation, DMCI Power Corp., Sem-Calaca Power Corp., Southwest Luzon Power Generation Corp., Sem-Cal Industrial Park Developers, Inc. *Education*. Top Management Program, Asian Institute of Management; Bachelor of Science in Commerce, Major in Accounting (De La Salle University), Certified Public Accountant (CPA). *Civic Affiliations*. Philippine Institute of Certified Public Accountants, *Member*; Financial Executives Institute of the Phils., *Member*; Shareholders' Association of the Phils., *Member*; Management Association of the Philippines, Member.

Jorge A. Consunji — is 69 years old; has served the Corporation as a regular director for twenty six (26) years since March 1995; is a regular Director of the following: (Listed) Semirara Mining and Power Corp.; (Non-listed) D.M. Consunji Inc., DMCI Project Developers, Inc., DMCI Mining Corp., DMCI Power Corp., DMCI Masbate Corp., Sem-Calaca Power Corp., Southwest Luzon Power Generation Corp., DMCI Concepcion Power Corp., Maynilad Water Holdings, Co. Inc., Maynilad Water Services, Inc., Dacon Corp., DFC Holdings, Inc., Beta Electric Corporation, Wire Rope Corporation of the Phils., Private Infra Dev Corp., Manila Herbal Corporation, Sirawai Plywood & Lumber Co., M&S Company, Inc. Education. Bachelor of Science in Industrial Engineering (De La Salle University); Attended the Advanced Management Program Seminar at the University of Asia and the Pacific and Top Management Program at the Asian Institute of Management. Civic Affiliations. Construction Industry Authority of the Phils, Board Member, Asean Constructors Federation, Former Chairman, Phil. Constructors Association, Past President/Chairman, Phil. Contractors Accreditation Board, Former Chairman, Association of Carriers & Equipment Lessors, Past President.

Ma. Edwina C. Laperal - is 59 years old; has served the Corporation as a regular director from March 1995 to July 2006 (11 years and 4 months) and from July 2008 to present (13 years); is a regular Director of the following: (Listed) Semirara Mining and Power Corporation; (Non-listed) D.M. Consunji, Inc., DMCI Project Developers, Inc., Dacon Corporation, DMCI Urban Property Developers, Inc, Sem-Calaca Power Corp., DFC Holdings, Inc. Education. BS Architecture (University of the Philippines), Masters in Business Administration (University of the Philippines). Civic Affiliations. UP College of Architecture Alumni Foundation Inc., Member; United Architects of the Philippines, Member; Guild of Real Estate Entrepreneurs And Professionals (GREENPRO) formerly Society of Industrial-Residential-Commercial Realty Organizations, Member; Institute of Corporate Directors, Fellow.

Luz Consuelo A. Consunji – is 67 years old; has served the Corporation as a regular director for five (5) years since 2016. She is a regular director of the following: *(Listed)* Semirara Mining and Power Corporation; *(Non-listed)* South Davao Development Corp., Dacon Corp. and Zanorte Palm-Rubber Plantation, Inc.; *Education*. Bachelor's Degree in Commerce, Major in Management (Assumption College), Master's in Business Economics (University of Asia and the Pacific). *Civic Affiliations*. Mary Mother of the Poor Foundation, Treasurer (May 2012-July 2014), Missionaries of Mary Mother of the Poor, Treasurer (May 2012 – present).

Maria Cristina C. Gotianun is 66 years old; has served the Corporation as a regular director for two years since 2019 and as Assistant Treasurer for twenty six (26) years. She is a regular director the following positions: (Listed) Semirara Mining and Power Corporation; (Non-listed) Dacon Corporation, D.M. Consunji, Inc., DMCI Power Corporation, Sem-Calaca Power Corp., Southwest Luzon Power Generation Corp., Sirawan Food Corporation, Sem-Cal Industrial Park Development Corp., St. Raphael Power Generation Corp., Semirara-Energy Utilities, Inc., Semirara Claystone, Inc., Sem Calaca Res Corp. Education. Bachelor of Science in Business Economics (University of the Philippines), Major in Spanish Instituto de Cultura Hispanica, Madrid, Spain; Special Studies in Top Management Program, AIM ACCEED; and Strategic Business Economics Progam, University of Asia & the Pacific. Civic Affiliations. Institute of Corporate Directors, Fellow.

INDEPENDENT DIRECTORS

Honorio O. Reyes-Lao - is 76 years old. Pursuant to SEC Memorandum Circular No. 4-2017, an independent director shall serve for a maximum cumulative term of nine (9) years, and that the reckoning of the cumulative nine-year term is from the year 2012. Pursuant to the said SEC circular, Mr. Lao is deemed to have been an independent director of the Company for nine (9) years since 2012. Mr. Reyes-Lao is also an independent director of Semirara Mining and Power Corporation and a director of Philippine Business Bank (Listed); (Public but Non-Listed) DMCI Project Developers, Inc. (independent director from 2016-present); (Non-Listed) Southwest Luzon Power Generation Corp. (2017-present), Sem-Calaca Power Corp. (2017-present), Gold Venture Lease and Management Services Inc. (2008-2009), First Sovereign Asset Management Corporation (2004-2006, CBC Forex Corporation (1998-2002), CBC Insurance Brokers, Inc. (1998-2004), CBC Properties and Computers Center, Inc. (1993-2006); Education. Bachelor of Arts, Major in Economics (De La Salle University), Bachelor of Science in Commerce, Major in Accounting (De La Salle University), Masters Degree in Business Management (Asian Institute of Management); Civic Affiliations. Institute of Corporate Directors, Fellow, Rotary Club of Makati West, Member/Treasurer, Makati Chamber of Commerce and Industries, Past President.

Antonio Jose U. Periquet - is 59 years old. Pursuant to SEC Memorandum Circular No. 4-2017, an independent director shall serve for a maximum cumulative term of nine (9) years, and that the reckoning of the cumulative nine-year term is from the year 2012. Pursuant to the said SEC circular, Mr. Periquet is deemed to have been an independent director of the Company for nine (9) years since July 2012. Mr. Periquet is also a director of the following: (Listed) ABS-CBN Corporation, Ayala Corporation, Bank of the Philippine Islands, The Max's Group of Companies, Philippine Seven Corporation, Inc. Semirara Mining and Power Corporation; (Non-listed) Albizia ASEAN Tenggara Fund, Campden Hill Group, Inc. (Chairman), Campden Hill Advisors, Inc., Pacific Main Properties and Holdings (Chairman), Lyceum of the Philippines University, BPI Capital Corporation, BPI Family Savings Bank, Inc., BPI Asset Management and Trust Corporation (Chairman), The Straits Wine Company, Inc.; Education. Mr. Periquet is a graduate of the Ateneo de Manila University (AB Economics). He also holds an MSc in Economics from Oxford University and an MBA from the University of Virginia. Civic Affiliations. Global Advisory Council, Darden Graduate School of Business Administration, University of Virginia, Member; Finance and Budget Committee of the Board, Ateneo de Manila University, Member; Finance Committee, Philippine Jesuit Provincial, Member.

The Board of Directors of the Corporation have attended the following trainings / seminars during the year 2020:

Name	Training	Date
Isidro A. Consunji	Philippine Economic Briefing by the University of Asia and the Pacific	November 4, 2020
Cesar A. Buenaventura	None	
Jorge A. Consunji	Philippine Economic Briefing by the University of Asia and the Pacific	November 4, 2020
Ma. Edwina C. Laperal	Philippine Economic Briefing by the University of Asia and the Pacific	November 4, 2020
Ma. Cristina C. Gotianun	Philippine Economic Briefing by the University of Asia and the Pacific	November 4, 2020
Luz Consuelo A. Consunji	Philippine Economic Briefing by the University of Asia and the Pacific	November 4, 2020
Herbert M. Consunji	Philippine Economic Briefing by the University of Asia and the Pacific	November 4, 2020
Antonio Jose U. Periquet	The Board Agenda 2020: The Business of Building Back Better by the Institute of Corporate Directors	November 10, 2020
Honorio O. Reyes-Lao	Philippine Economic Briefing by the University of Asia and the Pacific	November 4, 2020

Attendance Report of Directors

The attendance record of directors in board and committee meetings in 2020 is summarized below:

	Name	Number of Meetings Held During the Year	Number of Meetings Attended	Percentage
Board Chairman	Isidro A. Consunji	10	9	90%
Board Vice-Chairman	Cesar A. Buenaventura	10	10	100%
Board Member	Jorge A. Consunji	10	10	100%
Board Member	Herbert M. Consunji	10	10	100%

Board Member	Ma. Edwina C. Laperal	10	10	100%
Board Member	Luz Consuelo A. Consunji	10	10	100%
Board Member	Ma. Cristina C. Gotianun	10	10	100%
Independent Director	Antonio Jose U. Periquet	10	10	100%
Independent Director	Honorio O. Reyes-Lao	10	10	100%

Audit and Related Party Transaction Committee

Name	Number of Meetings Held During the Year	Number of Meetings Attended	Percentage
Honorio O. Reyes-Lao (Chairman)	4	4	100%
Antonio Jose U. Periquet	4	4	100%
Cesar A. Buenaventura	4	4	100%

Risk Oversight Committee

Name	Number of Meetings	Number of	Percentage
	Held During the Year	Meetings Attended	
Antonio Jose U. Periquet (Chairman)	2	2	100%
Honorio O. Reyes-Lao	2	2	100%
Jorge A. Consunji	2	2	100%

Corporate Governance Committee

Name	Number of Meetings Held During the Year	Number of Meetings Attended	Percentage
Antonio Jose U. Periquet (Chairman)	2	2	100%
Honorio O. Reyes-Lao	2	2	100%
Cesar A. Buenaventura	2	2	100%

Appraisal and Performance Report for the Board and Criteria and Procedure for Assessment

The Board of Directors conducts an annual self-evaluation to determine whether it and its Committees are functioning effectively and to ensure that members effectively fulfill their obligations. The annual performance assessment is divided into four sets:

- a. Board Appraisal
- b. Director Appraisal
- c. Committee Appraisal
- d. Chief Executive Officer Appraisal

Full Board Review	The Full Board Review covers Board activities, mission and purpose, governance, board organization, meetings and membership, and management support.
CEO Appraisal	The Board will assess separately the performance of the CEO to rate his financial,
	strategic, governance, internal processes and business development capacities.

Peer Board Review The Peer Board Review allows each Director to assess their Co-directors in ter
leadership, interpersonal skills, strategic thinking and their contribution to the Boa
Board Committees: Audit & RPT Board Risk Oversight Corporate Governance Discrepance In compliance with the Company's CG Manual and Board Charter, the annual assess of the performance of the Board Committees has been adapted which contains oversight responsibilities under the Code of Corporate Governance, i.e. compositions meetings, duties and responsibilities of the members of the committees

In addition, the Chief Compliance Officer, Chief Risk Officer and the Chief Audit Executive are evaluated by its respective board committees.

Chief Compliance Officer	The assessment of the CCO contains the monitoring, reviewing, and ensuring the compliance by the corporation, its directors, officers and employees with the relevant laws, CG Code, and all governance issuances by the regulators
Chief Risk Officer	This evaluates the performance of the CRO in supervising the entire Enterprise Risk Management process, communicating the top risk, implementing the risk management strategies and action plans.
Chief Audit Executive	The Board will assess the performance of the Chief Audit Executive (Punogbayan & Araullo) mainly in providing independent risk-based assurance service to the Board, Audit Committee and Management. They are evaluated based on their regular and special audit on the company's risk assessment; reviewing, auditing and assessing the efficiency and effectiveness of the internal control system of all areas of the company.

Performance Evaluation Criteria and Process

The criteria for the performance evaluation of the CEO, Board and its committees include the leadership, strategic thinking, governance, financial management skills, interpersonal skills, board contribution, structure and composition, meeting attendance, duties and responsibilities, and management support.

The Chief Compliance Officer administers the distribution of the online assessment forms to the members of the Board and committees. The Company engaged Castillo Laman Tan and Pantaleo and San Jose Law Office to facilitate the tabulation of ratings and results, after which it summarizes the evaluation comments.

2. Officers

Noel A. Laman is 81 years old; has been the Corporate Secretary for twenty six (26) years since March 1995; he holds the following positions: *(Non-listed)* Castillo Laman Tan Pantaleon & San Jose Law Offices, Founder/Senior Partner; Co-founder, DCL Group of Companies; President, DCL Management Ventures, Inc. *Education*. Bachelor of Science, Jurisprudence (University of the Philippines); Bachelor of Laws (University of the Philippines); Master of Laws (University of Michigan Law School); *Civic Affiliations*. Integrated Bar of the Philippines, Past Secretary, Treasurer, Vice President, Makati Chapter; Rotary Club Makati West, Past President; Intellectual Property Association of the Philippines (IPAP), Past President;

Asian Patent Attorneys Association (APAA), Past Council Member; Firm Representative to the German Philippine Chamber of Commerce, Inc., Member.

Ma. Pilar P. Gutierrez is 44 years old; has served the Corporation as Assistant Corporate Secretary for ten (10) years since 2010; she holds the following positions: (Listed) National Reinsurance Corporation of the Philippines, Assistant Corporate Secretary; (Non-listed) Castillo Laman Tan Pantaleon & San Jose Law Firm, Senior Partner. She serves as Assistant Corporate Secretary of the following subsidiaries/affiliates of the Corporation: D.M. Consunji, Inc., DMCI Project Developers, Inc., Dacon Insurance Brokers, Inc., Wire Rope Corporation of the Philippines, and DM Consunji Technical Training Center Inc. She is also the Corporate Secretary of the following companies: Pricon Microelectronics, Inc., Test Solution Services, Inc., Manpower Resources of Asia, Inc., Sealanes Marine Services, Inc., Software AG Philippines, Inc., Mercury Battery Industries, Inc., Philippine Advanced Processing Technology, Inc., Rentokil Initial Philippines, Inc., Draeger Philippines Corporation, NCSI Philippines Inc., CBRE GWS IFM Phils. Corp., CBRE GWS Business Support Services Philippines Inc., Pratt Whitney Global Philippines, Inc. Cement Roadstone Holdings Philippines Inc., Zico Corporate Services Inc., Top Keen Philippines Inc. and Jacobs Projects Philippines, Inc. She is likewise the Assistant Corporate Secretary of the following companies: Honeywell CEASA (Subic Bay) Company, Inc., IQVIA Solutions Philippines, Inc., IQVIA Solutions Operations Center Philippines, Inc., SingTel Philippines, Inc., CCT Constructors Corporation, GTVL Manufacturing Industries, Inc., Multisports, Inc., KBP Real Estate Corporation and JTEKT Philippines Corporation. She is currently an Instructor at the University of the Philippines, College of Law. Education. Bachelor of Laws, University of the Philippines (2001); Bachelor of Science in Management, Major in Legal Management (B.S.L.M.), Ateneo de Manila University (1997).

Cherubim O. Mojica is 43 years old, worked as the Head of Corporate Communications Department of Maynilad from October 2008 to 2014; Corporate Communications Coordinator of First Philippine Corp. from December 2000 to July 2007; Deputy Supervisor of the US Embassy Manila from July 2000 to November 2007; and Political Affairs Officer VI of House of Representatives of the Philippines from March 1999 to February 2000. She joined the Company last September 2014 as Corp. Communications Officer and was appointed as Vice President & Corporate Communications Officer in November 2016.

(d) Independent Directors.

Mr. Antonio Jose U. Periquet and Mr. Honorio O. Reyes Lao are currently the Corporation's independent directors. Mr. Honorio Reyes Lao was first elected to such position during the annual meeting held in July, 2009, while Mr. Periquet was first elected to such position on August 24, 2010. SEC Memorandum Circular No. 4 - 2017 provides that a company's independent director shall serve for a maximum cumulative term of nine (9) years, and that the reckoning of the cumulative nine-year term is from the year 2012. Pursuant to the said SEC circular, both Messrs. Honorio O. Reyes-Lao and Antonio Jose U. Periquet are deemed to have been independent directors of the Company for almost nine (9) years since their election in July, 2012.

Under its Manual of Corporate Governance, the Corporation is required to have at least two (2) Independent Directors or such number of Independent Directors as shall constitute at least twenty (20%) percent of the members of the Board of Director of the Corporation. Attached hereto as Schedule 1 is the Final List of Candidates for Independent Directors. The candidates for independent directors were

nominated as such by Mr. Edgardo Veron Cruz, who has no family and/ or business relationships or affiliations with the two (2) nominees. The two (2) nominees for Independent Directors were selected by the Board Nomination and Election Committee in accordance with the guidelines in the Manual of Corporate Governance, the Code of Corporate Governance (SEC Memorandum Circular No. 2, Series of 2002), and the Guidelines on the nomination and election of Independent Directors (SRC Rule 38).

The Corporation is seeking shareholders' approval of the re-election of Messrs. Antonio Jose U. Periquet and Honorio O. Reyes-Lao as independent directors for the current term (May 2021 to May 2022) notwithstanding that this will be their tenth (10th) year counted from 2012 pursuant to SEC MC No. 4-2017.

Mr. Antonio Jose U. Periquet

Mr. Periquet has gained a comprehensive understanding of the business of the Corporation, including those of its subsidiaries and affiliates, and he has always provided significant analysis and suggestions every board and committee meetings of the Corporation.

Mr. Periquet has always been diligent in attending the board and committee meetings and the Annual Stockholders Meetings of the company. He actively participates in meetings, he challenges management's decisions and perspectives, and has always made valuable proposals in addressing various issues faced by the Corporation.

The attendance record of Mr. Periquest in the Corporation's meetings is summarized below:

MEETINGS	ATTENDANCE in 2020
Board	10/10
Annual Stockholders	1/1
Audit and RPT Committee	4/4
Risk Oversight Committee	2/2
Corporate Governance Committee	2/2

The Management of the Corporation strongly believes that retaining Mr. Periquet in the company's board as Independent Director will be very beneficial to the Corporation, especially now that it is facing very challenging times in view of the global pandemic.

Mr. Honorio O. Reyes-Lao

Mr. Reyes-Lao has likewise gained a comprehensive understanding of the business of the Corporation, including those of its subsidiaries and affiliates. His views, opinions and perspectives are very valuable every board and committee meetings of the Corporation.

Mr. Reyes-Lao has always been diligent in attending the board and committee meetings and the Annual Stockholders Meetings of the company. He actively participates in meetings and provides fresh and independent perspectives when reviewing management's actions and proposals. He thoroughly reviews financial reports and the various updates on accounting standards and as such he has been a very effective and efficient Chairman of the Corporation's Audit and RPT Committee.

The attendance record of Mr. Reyes-Lao in the Corporation's meetings in 2020 is summarized below:

MEETINGS	ATTENDANCE in 2020
Board	10/10
Annual Stockholders	1/1
Audit and RPT Committee	4/4
Risk Oversight Committee	2/2
Corporate Governance Committee	2/2

The Management of the Corporation strongly believes that retaining Mr. Reyes-Lao in the company's board as Independent Directors will be very beneficial to the Corporation, especially now that it is facing very challenging times in view of the global pandemic.

(e) Other directorships held in reporting companies naming each company.

	Corporate Name of the			
Director's Name	Group Company			
Isidro A. Consunji	D.M. Consunji, Inc.			
	Semirara Mining and Power Corp.			
	DMCI Project Developers, Inc.			
	DMCI Mining Corp.			
	DMCI Power Corp.			
	DMCI Masbate Corp.			
	DMCI-MPIC Water Company Inc.			
	Maynilad Water Services, Inc.			
	Sem-Calaca Power Corp.			
	Southwest Luzon Power Generation Corp.			
	Sem Calaca Res Corporation (formerly DMCI Calaca Corp.)			
	Semirara Claystone, Inc.			
	Dacon Corporation			
	DFC Holdings, Inc.			
	Wire Rope Corporation of the Philippines			
	Atlas Consolidated Mining and Development Corp.			
	Construction Industry Authority of the Phils.			
	Philippine Overseas Construction Board			
Cesar A. Buenaventura	D.M. Consunji, Inc.			
	Semirara Mining and Power Corp.			
	iPeople Inc.			
	Petroenergy Resources Corp.			
	Concepcion Industrial Corp.			
	Mitsubishi-Hitachi Phils, Inc.			
	Pilipinas Shell Petroleum Corp.			
Herbert M. Consunji	Semirara Mining and Power Corp. (Listed)			
	D.M. Consunji, Inc.			
	DMCI Project Developers, Inc.			
	Subic Water and Sewerage Company, Inc.			

	DMCI Mining Corp.
	DMCI Power Corp.
	Sem-Calaca Res Corporation
	Sem-Calaca Power Corp.
	Sem-Cal Industrial Park Developers, Inc.
	Southwest Luzon Power Generation Corp.
Ma Edwina C Langual	·
Ma. Edwina C. Laperal	Semirara Mining and Power Corp. (Listed)
	D.M. Consunji, Inc.
	DMCI Project Developers, Inc.
	Dacon Corporation
	DMCI Urban Property Developers, Inc
	Sem-Calaca Power Corp.
	Dacon Corp.
	·
	DFC Holdings, Inc.
Jorge A. Consunji	Semirara Mining and Power Corp. (company subsidiary)
	D.M. Consunji Inc.
	DMCI Project Developers, Inc.
	DMCI Mining Corp.
	DMCI Power Corp.
	DMCI Masbate Corp.
	Sem-Calaca Power Corp.
	Southwest Luzon Power Generation Corp.
	·
	Maynilad Water Holdings, Inc.
	Maynilad Water Services, Inc.
	Dacon Corp.
	DFC Holdings, Inc.
	Beta Electric Corporation
	Wire Rope Corporation of the Philippines
Honorio O. Reyes-Lao	Philippine Business Bank (Listed)
Honorio O. Reyes Lao	Semirara Mining and Power Corporation (Listed) (Independent Director)
	, , , , , , , , , , , , , , , , , , , ,
	Southwest Luzon Power Generation Corp. (Independent Director)
	Sem-Calaca Power Corp. (Independent Director)
	DMCI Project Developers, Inc. (Public but not listed; Independent
	Director)
	Gold Venture Lease and Management Services Inc (2008-2009)
	First Sovereign Asset Management Corporation (2004-2006
	CBC Forex Corporation (1998-2002)
	CBC Insurance Brokers, Inc. (1998-2004)
	CBC Properties and Computers Center, Inc. (1993-2006)
Antonio Jose U. Periquet	ABS-CBN Corporation (Listed)
	Ayala Corporation (Listed)
	Bank of the Philippine Islands (Listed)
	Max's Group Inc. (Listed)
	Philippine Seven Corporation (Listed)
	Semirara Mining and Power Corporation (Listed) (Independent Director)
	Campden Hill Group, Inc.
	Pacific Main and Properties Holdings

Lyceum of the Philippines University
BPI Capital Corporation
BPI Family Savings Bank, Inc.
Albizia ASEAN Tenggara Fund

(f) Family Relationship

The family relationship up to the fourth civil degree either by consanguinity or affinity among directors, executive officers or persons nominated or chosen by the Corporation to become directors or executive officers is stated below:

<u>Name</u>	Relationship
Isidro A. Consunji	Brother of Jorge A. Consunji, Luz Consuelo A. Consunji, Ma. Edwina C. Laperal and Maria Cristina C. Gotianun
Herbert M. Consunji	Cousin of Isidro A. Consunji, Jorge A. Consunji, Luz Consuelo A. Consunji, Ma. Edwina C. Laperal and Maria Cristina C. Gotianun

(g) Since the last annual stockholders' meeting of the Corporation, no Director has resigned or declined to stand for re-election to the Board of Directors of the Corporation because of any disagreement with the Corporation on any matter relating to the Corporation's operations, policies or practices.

(h) Involvement in Legal Proceedings

None of the directors and officers was involved in the past five (5) years in any bankruptcy proceeding. Neither have they been convicted by final judgment in any criminal proceeding, nor been subject to any order, judgment or decree of competent jurisdiction, permanently enjoining, barring, suspending, or otherwise limiting their involvement in any type of business, securities, commodities or banking activities, nor found in an action by any court or administrative body to have violated a securities or commodities law.

Except for the following, none of the directors, executive officers and nominees for election is subject to any pending material legal proceedings as of the date of this information statement.

(1) **Pp. vs. Consunji, et. al., Criminal Case No. Q-02-114052, RTC-QC, Branch 78.** - A complaint for violation of Article 315(2)(a) of the Revised Penal Code, as qualified by Presidential Decree No. 1689 was filed in RTC-QC Branch 78 as Criminal Case No. Q-02-114052 pursuant to a resolution of the Quezon City Prosecutor dated December 3, 2002 in I.S. No. 02-7259 finding probable cause against the directors and officers of Universal Leisure Club (ULC) and its parent company, Universal Rightfield Property Holdings, Inc., including Isidro A. Consunji as former Chairman, Cesar A. Buenaventura and Ma. Edwina C. Laperal as former directors of ULC. Complainants claim to have been induced to buy ULC shares of stock on the representation that ULC shall develop a project known as "a network of 5 world clubs."

The case was re-raffled to RTC-QC Branch 85 (the "Court"). On January 10, 2003 respondents filed their Motion for Reconsideration on the resolution dated December 3, 2002 recommending the filing of the complaint in court, which was granted on August 18, 2003. Accordingly, a Motion to Withdraw Information was filed in Court. On September 11, 2003, complainants' sought reconsideration of the resolution withdrawing the information, but was denied by the City Prosecutor. By reason of the denial, Complainants' filed a Petition for Review with the Department of Justice (DOJ) on August 26, 2005.

Meanwhile, the Court granted the withdrawal of information on June 6, 2005. Complainants filed a Motion for Reconsideration and Urgent Motion for Inhibition, but were both denied by the Court in its Omnibus Order dated November 29, 2005. Thereafter, a Notice of Appeal was filed by the complainants, but was ordered stricken out from records by the Court for being unauthorized and declaring the Omnibus Order final and executory in its Order dated February 22, 2007. The Petition for Review, however, filed by the Complainants with the DOJ on August 26, 2005 is pending to date.

(2) Rodolfo V. Cruz, et. al. vs. Isidro A. Consunji, et. al., I.S. Nos. 03-57411-I, 03-57412-I, 03-57413-I, 03-57414-I, 03-57415-I, 03-57446-I and 03-57447-I, Department of Justice, National Prosecution Service. - These consolidated cases arose out of the same events in the immediately above-mentioned case, which is likewise pending before the DOJ.

In its 1st Indorsement dated December 9, 2003, the City Prosecutor for Mandaluyong City, acting on a motion for inhibition filed by complainants, through counsel, recommended that further proceedings be conducted by the DOJ. In an order dated February 3, 2004, the DOJ designated State Prosecutor Geronimo Sy to conduct the preliminary investigation of this case. The last pleading filed is a notice of change of address dated June 27, 2008 filed by complainants' counsel. This case remains pending to date.

(3) Sps. Andrew D. Pope and Annalyn Pope vs. Alfredo Austria, et al., NPS Docket No. XV-INV-14K-01066, Office of the City Prosecutor, Taguig City. – This involves a complaint for syndicated estafa filed against certain directors of the Corporation, namely Messrs. Isidro A. Consunji, Jorge A. Consunji, Ma. Edwina C. Laperal, Victor A. Consunji, Cesar A. Buenaventura, certain directors of the Corporation's subsidiaries D.M. Consunji, Inc. ("DMCI") and DMCI Project Developers, Inc. ("DMCI-PDI"), namely, Alfredo A. Austria, Victor S. Limlingan, Maria Cristina C. Gotianun, David Consunji, Edilberto C. Palisoc, and the Corporation's Corporate Secretary and Assistant Corporate Secretary, Atty. Noel A. Laman and Atty. Ma. Pilar Pilares-Gutierrez. The complainants alleged that DMCI failed to deliver the transfer certificate of title over the parcel of land they bought in Mahogany Place III, one of the developments of DMCI-PDI. In a Resolution dated February 16, 2016, the Office of the City Prosecutor for Taguig City dismissed the Complaint-Affidavit dated November 6, 2014 of complainants Andrew David Pope and Annalyn Pope, because of Spouses Pope's failure to show the element of deceit as would establish probable cause to indict the respondents for syndicated estafa. Spouses Pope filed a Petition for Review dated May 6, 2016 ("Petition") with the Department of Justice ("DOJ"), seeking to reverse and set aside the Taguig City Prosecutor's Office's ("TCPO") Resolution dated February 16, 2016 insofar as it dismissed Pope Spouses' complaint for syndicated estafa against the Corporation's directors and officers. The impleaded officers and directors filed their Comment on May 27, 2016. The review is still pending with the DOJ.

(i) Significant employees

There are no other significant employees of the Corporation other than the executive officers.

Although the Corporation has and will likely continue to rely significantly on the aforementioned individuals, it is not dependent on the services of any particular employee. It does not have any special arrangements to ensure that any employee will remain with the Corporation and will not compete upon termination.

(j) Business experience of the significant employees of the Corporation for the last five years:

Not applicable.

Item 6. Compensation of Directors and Executive Officers

ANNUAL COMPENSATION

Name	Principal Position	Salary	Bonus	Per Diem Allowance**	Other annual compensation
Isidro A. Consunji	Chairman of the Board of Directors/President		None		None
Herbert M. Consunji	Executive Vice President & Chief Finance Officer		None		None
Ma. Edwina C. Laperal ²	Treasurer		None		None
Maria Cristina C. Gotianun ³	Asst. Treasurer		None		None
Victor S. Limlingan⁴	Managing Director		None		None
	YEARS				
	2017	P 10,634,322.22	-	P 1,520,000.00	-
	2018	P 10,634,322.22	-	P 1,520,000.00	-
	2019	P 11,120,190.25	-	P 1,360,000.00	-
	2020	P 9,178,322.29	-	P 1,760,000.00	-
	2021*	P 9,178,322.29	-	P 1,760,000.00	-
	TOTAL:	P 50,745,479.27	-	P 7,920,000.00	-

² The Treasurer does not receive any compensation as Treasurer of the Corporation. However, she receives the usual *per diem* as a regular director of the Corporation.

³ The Assistant Treasurer does not receive any compensation as Assistant Treasurer of the Corporation. However, she receives the usual *per diem* as a regular director of the Corporation.

⁴ Retired on June 30, 2020

	YEARS				
All other directors and	2017	P 4,136,665.00		P 3,920,000.00	-
executive officers as a	2018	P 4,136,665.00		P 3,920,000.00	-
group unnamed	2019	P 4,267,289.17	None	P 2,880,000.00	-
	2020	P 2,059,876.48		P 2,720,000.00	-
	2021*	P 2,059,876.48		P 2,720,000.00	-
	TOTAL:	P 16,660,372.13		P 16,160,000.00	-

PER DIEM AS DIRECTORS FOR 2020

Name	Principal Position	Per Diem Allowance**
Isidro A. Consunji	Chairman of the Board of Directors/President	320,000.00
Herbert M. Consunji	Director/ Executive Vice President & Chief Finance Officer	640,000.00
Ma. Edwina C. Laperal	Director/ Treasurer	400,000.00
Maria Cristina C. Gotianun	Director/ Asst. Treasurer	400,000.00
Jorge A. Consunji	Director	440,000.00
Luz Consuelo A. Consunji	Director	400,000.00
Cesar A. Buenaventura	Vice Chairman of the Board	600,000.00
Antonio Jose U. Periquet	Independent Director	640,000.00
Honorio O. Reyes-Lao	Independent Director	640,000.00
	Total	P 4,480,000.00
	YEARS	
	2017	P 4,720,000.00
	2018	P 4,320,000.00
	2019	P 3,840,000.00
	2020	P 4,480,000.00
	2021*	P 4,480,000.00
	TOTAL (2017-2021):	P 21,840,000.00

^{*}Approximate figures

The directors receive per diem in the amount of Php80,000.00 for every board meeting and Php40,000.00 for every committee meeting.

There is no contract covering their employment with the Corporation and they hold office by virtue of their election to office. The Company has no agreements with its named executive officers regarding any bonus, profit sharing, pension or retirement plan.

There are no outstanding warrants, options, or right to repurchase any securities held by the directors or executive officers of the Company.

Item 7. Independent Public Accountant

- (a) The auditing firm, Sycip Gorres Velayo & Co. will be recommended to the stockholders for appointment as the Corporation's principal accountant for the ensuing fiscal year. Conformably with SRC Rule 68(3)(b)(iv), the Corporation's independent public accountant shall be rotated, or the handling partner shall be changed, every 5 years.
- (b) SyCip Gorres Velayo & Co. was the same principal accountant of the Corporation for the fiscal year most recently completed, December 31, 2020.
- (c) Representatives of SGV & Co. are expected to be present at the stockholders' meeting. They will have the opportunity to make a statement if they desire to do so and they are expected to be available to respond to appropriate questions.
- (d) The members of the Corporation's Audit Committee are:

Honorio O. Reyes-Lao (Independent Director)

Antonio Jose U. Periquet (Independent Director)

Cesar A. Buenaventura

Member

- (e) The audit firm Sycip Gorres Velayo & Co. has no shareholdings in the Corporation nor any right, whether legally enforceable or not, to nominate persons or to subscribe for the securities in the Corporation. Sycip Gorres Velayo & Co. will not receive any direct or indirect interest in the Corporation or in any securities thereof (including options, warrants or rights thereto) pursuant to or in connection with the Offer. The foregoing is in accordance with the Code of Ethics for Professional Accountants in the Philippines.
- (f) There are no disagreements on any matter of accounting principle or practices, FS disclosures, etc., between Sycip Gorres Velayo & Co. and the Corporation.

C. ISSUANCE AND EXCHANGE OF SECURITIES

Item 8. Authorization or Issuance of Securities Other than for Exchange

There are no issues regarding the issuance of securities other than for exchange.

D. <u>OTHER MATTERS</u>

Item 9. Action with respect to Reports

Summary of Items to be submitted for Stockholders' Approval

(1) Approval of the Minutes of the Annual Stockholders' Meeting held on July 14, 2020

The minutes of the annual stockholders' meeting held on July 14, 2020 will be submitted for approval of the stockholders at the annual meeting to be held on May 18, 2021. All of the incumbent directors of the Corporation attended the July 14, 2020 annual stockholders' meeting and this is indicated in the minutes of the said annual meeting which has been posted in the company's website since July 15, 2020.

Below is a summary of the items and/or resolutions approved at the annual stockholders' meeting held on July 14, 2020:

(a) The Chairman of the Board of Directors of the Corporation called the meeting to order.

(b) The Secretary of the meeting certified that a quorum existed	10,819,823,655 shares
for the transaction of business. The following is a record of the number	
of shares present via proxy or remote communication: Number of	
common shares present:	
Percentage of the total outstanding common shares	
present in via remote communication or by proxies:	81.49%
Total number of issued and outstanding capital stock:	13,277,470,000 shares

- (c) The stockholders approved the minutes of the annual stockholders' meeting held on May 19, 2019.
- (d) The President of the Corporation presented the management report. He presented the highlights of the performance of the Corporation, the details of which were incorporated into the Corporation's annual report as distributed to the stockholders. The management report included a discussion on (1) the Corporation's consolidated revenue and net income, (2) the Corporation's construction, coal and nickel mining, and real estate business segments, and (3) the Corporation's new businesses. Stockholders were given the opportunity to ask questions relating to the management report. After the question and answer portion, and upon motion duly made and seconded, the management report was approved.
- (e) Upon motion duly made and seconded, the stockholders ratified the acts of the officers and the Board of Directors of the Corporation for the year 2016 until the date of the annual stockholders' meeting, as they are reflected in the books and records of the Corporation.
- (f) Upon motion duly made and seconded, the auditing firm Sycip Gorres Velayo and Co. was appointed as independent auditors of the Corporation for the then current fiscal year.
- (g) Upon motion duly made and seconded, the stockholders approved the amendment of the articles of incorporation to increase the par value of preferred shares to Php1,000 per share.
- (h) Upon motion duly made and seconded, the stockholders approved the delisting of the preferred shares from the Philippine Stock Exchange.
- (i) The following were elected as directors of the Corporation for the then current year, to serve as such for a period of one year and until their successors shall have been elected and qualified:

- (1) Isidro A. Consunji
- (2) Cesar A. Buenaventura
- (3) Maria Cristina C. Gotianun
- (4) Jorge A. Consunji
- (5) Ma. Edwina C. Laperal
- (6) Luz Consuelo A. Consunji
- (7) Herbert M. Consunji
- (8) Honorio O. Reyes-Lao (independent director)
- (9) Antonio Jose U. Periquet (independent director)
- (j) Upon motion duly made and seconded, the annual stockholders' meeting was adjourned.

Description of Voting and Voting Tabulation Procedures used in the 2020 annual meeting

Stockholders of record were allowed to vote by proxy or in absentia through the link provided by the Corporation for the 2020 annual stockholders' meeting. SGV & Co. acted as board of canvassers for the previous annual meeting. They had access to the submitted proxies and the online voting portal of the Corporation, and based on the votes submitted, SGV & Co. was able to prepare the official tabulation of votes. Below is a summary of the tabulation of votes as confirmed by SGV & Co. The same was also provided in the minutes of the July 14, 2020 annual stockholders' meeting:

	For	Percetage to Outstanding Capital	Against	%	Abstain	%	Uncast Shares
Approval of Management Report	10,739,940,432	80.89%	0	0.00%	4,642,400	0.03%	75,240,823

	For	Percentage to Outstanding Capital Stock	Against	0/0	Abstain	%	Uncast Shares
Approval of the minutes of the annual stockholders' meeting held on May 21, 2019	10,744,582,832	80.92%	0	0.00%	0	0.00%	75,240,823
Ratification of the acts of the Board of Directors and Officers	10,739,940,432	80.89%	0	0.00%	4,642,400	0.03%	75,240,823
Approval of SGV & Co. as Independent External Auditors	10,744,579,432	80.92%	3,400	0.00%	0	0.00%	75,240,823

Result of Voting on the Election of Directors for the year 2020-2021:

TABULATION OF VOTES							
Agenda	Against						
Regular Directors	Regular Directors						
ISIDRO A. CONSUNJI	10,554,130,367	38,124,800	152,327,665				
CESAR A. BUENAVENTURA	10,085,132,727	120,987,800	538,462,305				
JORGE A. CONSUNJI	10,096,178,999	120,987,800	527,416,033				
HERBERT M. CONSUNJI	10,207,582,799	9,584,000	527,416,033				
MA. EDWINA C. LAPERAL	10,207,582,799	9,584,000	527,416,033				
LUZ CONSUELOCA. CONSUNJI	10,198,045,727	9,584,000	536,953,105				
MARIA CRISTINA C. GOTIANUN	10,199,586,299	9,584,000	535,412,533				
Independent Directors							
ANTONIO JOSE U. PERIQUET	10,666,992,866	38,124,800	39,465,166				
HONORIO O. REYES-LAO	10,706,458,032	38,124,800	0				

Description of opportunity given to stockholders to ask questions

The stockholders were encouraged to submit their questions before and during the July 14, 2020 annual stockholders' meeting. The questions raised were responded to by the company via electronic mail, and the questions and answers were likewise provided in the minutes of the July 14, 2020 annual meeting. A copy of the minutes was posted in the company's website on July 15, 2020, one day right after the meeting.

(2) Ratification of the Acts of the Board of Directors and Officers

Resolutions, contracts, and acts of the board of directors and management for ratification refer to those passed or undertaken by them during the year and for the day to day operations of the Company as contained or reflected in the minute books, annual report and financial statements. These acts are covered by resolutions of the Board of Directors. Specifically, these resolutions include the following:

Date of Board Meeting	Resolutions	Passed/ Matters Approved
March 5, 2020	Financial Staten - Re-appointment the Corporation	t of SGV & Co as the External Auditor of for the year 2020 Members for the Special Committees of
	Audit & Related Party Transactions	Honorio O. Reyes-Lao (C) Antonio Jose U. Periquet Cesar A. Buenaventura

	Risk Oversight	Antonio Jose U. Periquet (C)		
	_	Honorio O. Reyes-Lao		
		Jorge A. Consunji		
	-	Antonio Jose U. Periquet (C)		
		Honorio O. Reyes-Lao		
		Cesar A. Buenaventura		
	Executive	Isidro A. Consunji (C)		
	Committee	Cesar A. Buenaventura		
		Jorge A. Consunji		
		Herbert M. Consunji		
		Antonio Jose U. Periquet		
	 Authority to file a Codes in distribut Corporation to its Declaration of Cas of Php0.23/outsta cash dividends on Designation of pro DM Consunji, Inc. 	sh Dividends (a) regular cash dividends anding common share; and (b) special Php0.25/outstanding common share. exies for the shareholders' meetings of DMCI Project Developers, Inc., and Power Corporation and Wire Rope		
March 23, 2020	- Postponement of 2020 ASM originally scheduled on May 19, 2020 due to COVID 19 pandemic.			
May 14, 2020	March 31, 2020 - Calling 2020 ASM communication - Designation of pro	on July 14, 2020 via remote oxy for ASM of Semirara Mining and duled on July 3, 2020 via remote		
June 29, 2020	- Approval of Revised Material Related Party Transactions Policy			
	- Election of the fol	lowing officers:		
July 14, 2020	Isidro A. Consunji	Chairman and President/ CEO		
(Organizational	Cesar A. Buenaventura	Vice Chairman		
Board Meeting)	Herbert M. Consunji	EVP/ CFO/ Chief		
		Compliance/ Risk Officer		
	Ma. Edwina C. Laperal	Treasurer		

	Maria. Cristina C.	Asst. Treasurer			
	Gotianun				
	Noel A. Laman	Corporate Secretary			
	Ma. Pilar P. Gutierrez	Asst. Corporate Secretary			
	Brian T. Lim	Vice President & Senior			
		Finance Officer			
	Cherubim O. Mojica	Vice President & Corporate			
		Communications Head			
	 Appointment of the 	following:			
	Antonio Jose U. Periquet	Lead Independent			
		Director			
	Brian T. Lim	Internal Audit Lead			
		Coordinator			
	 Approval of Consolic 	dated Financial Statements as of			
August 10, 2020	June 30, 2020				
	-				
August 25, 2020	 Approval of Amende 	ed Insider Trading Policy			
November 4, 2020	- Application for Car Sticker from Forbes Park Association				
	 Approval of Consolic 	dated Financial Statements as of			
	September 30, 2020				
November 9, 2020	 Approval of Investor 	- Approval of Investor Relations Policy			
	- Designation of Official and Alternate Contacts in				
	compliance with SEC MC No. 28-2020				

Item 10. Summary of Voting Matters/Voting Procedures

(a) Summary of Matters to be presented to Stockholders

- (1) Approval/ratification of the minutes of the annual meeting of stockholders held on July 14, 2020. Approval of said minutes shall constitute confirmation of all the matters stated in the minutes. The minutes of the July 14, 2020 annual stockholders' meeting are posted in the website of the Corporation on July 15, 2020.
- (2) Approval of the Management Report for the year ending December 31, 2020. Upon approval thereof, the same shall form part of the records of the Corporation.
- (3) Ratification of Acts of Directors and Officer. Resolutions, contracts, and acts of the board of directors and management for ratification refer to those passed or undertaken by them during the year and for the day to day operations of the Company as contained or reflected in the attached annual report and financial statements and more specifically identified in item 9 (2) of this Information Statement.
- (4) Appointment of Independent Auditors. Selection by the stockholders of SyCip Gorres Velayo & Co. as independent auditors of the Corporation.

- (5) Approval of the Re-election of Independent Directors who have served for more than 9 years since 2012:
 - (a) Antonio Jose U. Periquet
 - (b) Honorio Reyes-Lao
- (6) Election of Directors

Election of a Board of nine (9) directors, each of whom will hold office until the next annual meeting of stockholders and until his or her successor is elected and qualified.

The nominees for directors are:

Regular Directors:

ISIDRO A. CONSUNJI
CESAR A. BUENAVENTURA
JORGE A. CONSUNJI
HERBERT M. CONSUNJI
MA. EDWINA C. LAPERAL
LUZ CONSUELO A. CONSUNJI
MARIA CRISTINA C. GOTIANUN

Independent Directors:

HONORIO O. REYES-LAO ANTONIO JOSE U. PERIQUET

Two (2) Independent Directors⁵ of the Corporation within the purview of SRC Rule 38 are Messrs. Honorio O. Reyes-Lao and Antonio Jose U. Periquet.

(b) Voting Procedures

- (1) Approval/ratification of the minutes of the annual stockholders' meeting held on July 14, 2020
 - (A) Vote required: A majority of the outstanding common stock present in person or by proxy, provided constituting a quorum.
 - (B) Method by which votes shall be counted: Each outstanding common stock shall be entitled to one (1) vote. The stockholders shall vote by proxy or in absentia.
- (2) Approval of the Management Report

⁵ An "Independent Director" shall mean a person other than an officer or employee of the Corporation or its subsidiaries, or any other individual having a relationship with the Corporation, which would interfere with the exercise of independent judgment in carrying out the responsibilities of a director.

- (A) Vote required: A majority of the outstanding common stock present in person or by proxy, provided constituting a quorum.
- (B) Method by which votes shall be counted: Each outstanding common stock shall be entitled to one (1) vote. The stockholders shall vote by proxy or in absentia.
- (3) Ratification of the Acts of the Board of Directors and Officers
 - (A) Vote required: A majority of the outstanding common stock present in person or by proxy, provided constituting a quorum.
 - (B) Method by which votes shall be counted: Each outstanding common stock shall be entitled to one (1) vote. The stockholders shall vote by proxy or in absentia.
- (4) Appointment of Independent External Auditors
 - (A) Vote required: A majority of the outstanding common stock present in person or by proxy, provided constituting a quorum.
 - (B) Method by which votes shall be counted: Each outstanding common stock shall be entitled to one (1) vote. The stockholders shall vote by proxy or in absentia.
- (5) Re-election of Mr. Antonio Jose Periquet as Independent Director
 - (A) Vote required: A majority of the outstanding common stock present in person or by proxy, provided constituting a quorum.
 - (B) Method by which votes shall be counted: Each outstanding common stock shall be entitled to one (1) vote. The stockholders shall vote by proxy or in absentia.
- (6) Re-election of Mr. Honorio O. Reyes-Lao as Independent Director
 - (A) Vote required: A majority of the outstanding common stock present in person or by proxy, provided constituting a quorum.
 - (B) Method by which votes shall be counted: Each outstanding common stock shall be entitled to one (1) vote. The stockholders shall vote by proxy or in absentia.
- (7) Election of Directors
 - (A) Vote required. The nine (9) candidates receiving the highest number of votes shall be declared elected.
 - (B) Method by which votes will be counted. Cumulative voting applies. Under this method of voting, a stockholder entitled to vote shall have the right to vote by proxy or in absentia the number of shares of stock standing in his own name on the stock books of the Corporation as of the Record Date, and said stockholder may vote such number of shares for as many persons as there are directors to be

elected or he may cumulate said shares and give one candidate as many votes as the number of directors to be elected multiplied by the number of his shares shall equal, or he may distribute them on the same principle among as many candidates as he shall see fit. The stockholders shall vote by proxy or in absentia.

The nine nominees obtaining the highest number of votes will be proclaimed as Directors of the Corporation for the ensuing year, provided two of whom must be independent directors.

Punongbayan & Araullo was appointed as Board of Canvassers for the 2021 annual stockholders' meeting. The Board of Canvassers shall have the power to count and tabulate all votes, assents and consents; determine and announce the result; and to do such acts as may be proper to conduct the election or vote with fairness to all stockholders.

PART II PROXY FORM DMCI HOLDINGS, INC.

Item 1. Identification

This proxy is being solicited for and on behalf of the Management of the Corporation. The Chairman of the Board of Directors or, in his absence, the President of the Corporation will vote the proxies at the annual stockholders' meeting to be held on May 18, 2021.

Item 2. Instruction

- (a) The proxy must be duly accomplished by the stockholder of record as of Record Date. A proxy executed by a corporation shall be in the form of a board resolution duly certified by the Corporate Secretary or in a proxy form executed by a duly authorized corporate officer accompanied by a Corporate Secretary's Certificate quoting the board resolution authorizing the said corporate officer to execute the said proxy.
- (b) Duly accomplished proxies may be emailed to dmcihi asm@dmcinet.com or submitted to the Corporate Secretary of the Corporation not later than May 8, 2021 at the following address:

The Corporate Secretary
DMCI Holdings, Inc.
3rd Floor, DACON Building
2281 Pasong Tamo Extension
1231 Makati City
Philippines

- (c) In case of shares of stock owned jointly by two or more persons, the consent of all co-owners must be necessary for the execution of the proxy. For persons owning shares in an "and/or" capacity, any one of them may execute the proxy.
- (d) Validation of proxies will be held by the Stock Transfer Agent on May 13, 2021 at 2:00 p.m. at the principal office of the Corporation at the 3rd Floor, DACON Building, 2281, Don Chino Roces Avenue, Makati City, Philippines.
- (e) Unless otherwise indicated by the stockholder, a stockholder shall be deemed to have designated the Chairman of the Board of Directors, or in his absence, the President of the Corporation, as his proxy for the annual stockholders meeting to be held on May 18, 2021.
- (f) If the number of shares of stock is left in blank, the proxy shall be deemed to have been issued for all of the stockholder's shares of stock in the Corporation as of Record Date.
- (g) The manner in which this proxy shall be accomplished, as well as the validation hereof shall be governed by the provisions of SRC Rule 20 (11)(b)

(h) The stockholder executing the proxy shall indicate the manner by which he wishes the proxy to vote on any of the matters in (1), (2), (3), (4), (5), (6) and (7) below by checking the appropriate box. Where the boxes (or any of them) are unchecked, the stockholder executing the proxy is deemed to have authorized the proxy to vote for the matter.

The Undersigned hereby appoints:

(7)

- (a) The Chairman of the Board of Directors of DMCI Holdings, Inc., or in his absence, the Chairman of the Stockholders' Meeting; or
- (b) the President or the Chief Finance Officer of DMCI Holdings, Inc.

as his/her/its Proxy to attend the above annual meeting of the stockholders of DMCI Holdings, Inc., and any adjournment or postponement thereof, and thereat to vote all shares of stock held by the undersigned as specified below and on any matter that may properly come before said meeting.

ersigned	as specific	ed below and on any matter i	that may properly come before said meeting.			
(1)	Approv 2021	Approval/ratification of the minutes of the annual stockholders' meeting held on July 1 2021				
	☐ FOF	R 🗆 AGAINST	☐ ABSTAIN			
(2)	Appro	val of the Management Repo	ort			
	☐ FOF	R □ AGAINST	☐ ABSTAIN			
(3)	(3) Ratification of the acts of the Board of Directors and Officers as contained in the atta annual report, the audited financial statements of the Corporation for the year of December 31, 2018 and discussed in item 9 (2) of the Information Statement.					
	□ FOF	R 🗆 AGAINST	☐ ABSTAIN			
(4)	Appointme	ent of SGV & Co. as Independ	lent External Auditors			
	☐ FOF	R 🗆 AGAINST	☐ ABSTAIN			
(5)	Re-ele	ction of Mr. Antonio Jose Per	riquet as Independent Director			
	□ FOF	R □ AGAINST	☐ ABSTAIN			
(6)	Re-ele	ction of Mr. Honorio O. Reye	s-Lao as Independent Director			
	☐ FOF	R □ AGAINST	☐ ABSTAIN			
Elect	ion of Dire	ctors.				
		FOR all nominees listed bel	ow, except those whose names are stricken out			
		WITHHOLD authority to vot	te for all nominees listed below.			

(Instruction: To strike out a name or withhold authority to vote for any individual nominee, draw a line through the nominee's name in the list below).

Regular Directors:

ISIDRO A. CONSUNJI
CESAR A. BUENAVENTURA
JORGE A. CONSUNJI
HERBERT M. CONSUNJI
MA. EDWINA C. LAPERAL
LUZ CONSUELO A. CONSUNJI
MARIA CRISTINA C. GOTIANUN

Independent Directors:

ANTONIO JOSE U. PERIQUET HONORIO O. REYES-LAO

Item 3. Revocability of Proxy

Any stockholder who executes the proxy enclosed with this statement may revoke it at any time before it is exercised. The proxy may be revoked by the stockholder executing the same at any time by submitting to the Corporate Secretary a written notice of revocation not later than the start of the meeting, or by attending the meeting in person and signifying his intention to personally vote his shares. Shares represented by an unrevoked proxy will be voted as authorized by the stockholder.

Item 4. Persons Making the Solicitation

The solicitation is made by the Management of the Corporation. No director of the Corporation has informed the Corporation in writing that he intends to oppose an action intended to be taken up by the Management of the Corporation at the annual meeting. Solicitation of proxies shall be made through the use of mail or personal delivery. The Corporation will shoulder the cost of solicitation which is approximately Php80,000.00.

Item 5. Interest of Certain Persons in Matters to be Acted Upon

No director, officer, nominee for director, or associate of any of the foregoing, has any substantial interest, direct or indirect, by security holdings or otherwise, on any matter to be acted upon at the annual stockholders' meeting to be held on May 18, 2021 other than election to office.

Date	(Signature above printed name, including title when signing for a corporation or partnership or as an agent, attorney or fiduciary).
	No. of shares held:

PART III **SIGNATURE**

Management does not intend to bring any matter before the meeting other than those set forth in the Notice of the annual meeting of stockholders and does not know of any matters to be brought before the meeting by others. If any other matter does come before the meeting, it is the intention of the persons named in the accompanying proxy to vote the proxy in accordance with their judgment.

ACCOMPANYING THIS INFORMATION STATEMENT ARE COPIES OF THE (1) NOTICE OF THE ANNUAL STOCKHOLDERS' MEETING CONTAINING THE AGENDA THEREOF; (2) PROXY INSTRUMENT; AND (C) THE CORPORATION'S MANAGEMENT REPORT PURSUANT TO SRC RULE 20 (4).

UPON THE WRITTEN REQUEST OF A STOCKHOLDER, THE CORPORATION WILL PROVIDE, WITHOUT CHARGE, A COPY OF THE CORPORATION'S ANNUAL REPORT IN SEC FORM 17-A AND THE CORPORATION'S LATEST QUARTERLY REPORT IN SEC FORM 17-Q DULY FILED WITH THE SECURITIES AND EXCHANGE COMMISSION. THE STOCKHOLDER MAY BE CHARGED A REASONABLE COST FOR PHOTOCOPYING THE EXHIBITS.

ALL REQUESTS MAY BE SENT TO THE FOLLOWING:

DMCI Holdings, Inc. 3rd Floor, DACON Building, 2281 Pasong Tamo Extension, 1231Makati City.

> **The Corporate Secretary** Attention:

After reasonable inquiry and to the best of my knowledge and belief, I certify that the information set forth in this report is true, complete and correct. This report is signed in the City of Makati on April 12, 2021.

DMCI HOLDINGS, INC.

By:

ATTY. NOEL A. LAMAN

Corporate Secretary

FINAL LIST OF CANDIDATES FOR THE BOARD OF DIRECTORS 2021-2022

Isidro A. Consunji – is 71 years old; has served the Corporation as a regular director for twenty five (25) years since March 1995; is a regular Director of the following: (Listed) Semirara Mining and Power Corp. and Atlas Consolidated Mining and Development Corp.; (Non-listed) D. M. Consunji, Inc., DMCI Project Developers, Inc., DMCI Mining Corp., DMCI Power Corp., DMCI Masbate Corp., Maynilad Water Holdings, Co. Inc., Maynilad Water Services, Inc., Sem-Calaca Power Corp., Southwest Luzon Power Generation Corp., Sem-Calaca Res Corp., Sem-Cal Industrial Park Developers, Inc., Semirara Claystone, Inc., Dacon Corp., DFC Holdings, Inc., Beta Electric Corp. and Crown Equities, Inc., Wire Rope Corporation of the Philippines, Philippine Overseas Construction Board (Chairman), Construction Industry Authority of the Phils. Education. Bachelor of Science in Engineering (University of the Philippines), Master of Business Economics (Center for Research and Communication), Master of Business Management (Asian Institute of Management), Advanced Management (IESE School, Barcelona, Spain). Civic Affiliations. Philippine Overseas Construction Board, Chairman, Construction Industry Authority of the Philippines, Board Member, Philippine Constructors Association, Past President, Philippine Chamber of Coal Mines, Past President, Asian Institute of Management Alumni Association, Member, UP Alumni Engineers, Member, UP Aces Alumni Association, Member.

Cesar A. Buenaventura — is 90 years old; has served the Corporation as a regular director for twenty five (25) years since March 1995; is a regular/independent Director of the following: (Listed) Semirara Mining and Power Corp., iPeople Inc. (Independent Director), Petroenergy Resources Corp., Concepcion Industrial Corp (Independent Director); Pilipinas Shell Petroleum Corp. (Independent Director); International Container Terminal Services, Inc. (Independent Director); (Non-listed) D.M. Consunji, Inc., Mitsubishi-Hitachi Power Systems Phils, Inc. (Chairman) Education. Bachelor of Science in Civil Engineering (University of the Philippines), Masters Degree in Civil Engineering, Major in Structures (Lehigh University, Bethlehem, Pennsylvania). Civic Affiliations. Pilipinas Shell Foundation, Founding Member, Makati Business Club, Board of Trustee University of the Philippines, Former Board of Regents, Asian Institute of Management, Former Board of Trustee, Benigno Aquino Foundation, Past President, Trustee of Bloomberry Cultural Foundation, Trustee of ICTSI Foundation Inc.; Special Recognition. Honorary Officer, Order of the British Empire (OBE) by Her Majesty Queen Elizabeth II; MAP Management Man of the Year 1985; One of the top 100 graduates of the University of the Philippines College of Engineering in its 100-year History

Herbert M. Consunji – is 67 years old; has served the Corporation as a regular director for twenty five (25) years since March 1995; is a regular Director of the following: (*Listed*) Semirara Mining and Power Corporation; (*Non-listed*) D.M. Consunji, Inc., Subic Water and Sewerage Company, Inc., DMCI Mining Corp., Sem-Calaca Res Corporation, DMCI Power Corp., Sem-Calaca Power Corp., Southwest Luzon Power Generation Corp., Sem-Cal Industrial Park Developers, Inc. *Education*. Top Management Program, Asian Institute of Management; Bachelor of Science in Commerce, Major in Accounting (De La Salle University), Certified Public Accountant (CPA). *Civic Affiliations*. Philippine Institute of Certified Public Accountants, *Member*; Financial Executives Institute of the Phils., *Member*; Shareholders' Association of the Phils., *Member*; Management Association of the Philippines, Member.

Jorge A. Consunji — is 68 years old; has served the Corporation as a regular director for twenty five (25) years since March 1995; is a regular Director of the following: (Listed) Semirara Mining and Power Corp.; (Non-listed) D.M. Consunji Inc., DMCI Project Developers, Inc., DMCI Mining Corp., DMCI Power Corp., DMCI Masbate Corp., Sem-Calaca Power Corp., Southwest Luzon Power Generation Corp., DMCI Concepcion Power Corp., Maynilad Water Holdings, Co. Inc., Maynilad Water Services, Inc., Dacon Corp., DFC Holdings, Inc., Beta Electric Corporation, Wire Rope Corporation of the Phils., Private Infra Dev Corp., Manila Herbal Corporation, Sirawai Plywood & Lumber Co., M&S Company, Inc. Education. Bachelor of Science in Industrial Engineering (De La Salle University); Attended the Advanced Management Program Seminar at the University of Asia and the Pacific and Top Management Program at the Asian Institute of Management. Civic Affiliations. Construction Industry Authority of the Phils, Board Member, Asean Constructors Federation, Former Chairman, Phil. Constructors Association, Past President/Chairman, Phil. Contractors Accreditation Board, Former Chairman, Association of Carriers & Equipment Lessors, Past President.

Ma. Edwina C. Laperal - is 58 years old; has served the Corporation as a regular director from March 1995 to July 2006 (11years and 4 months) and from July 2008 to present (11 years); is a regular Director of the following: (Listed) Semirara Mining and Power Corporation; (Non-listed) D.M. Consunji, Inc., DMCI Project Developers, Inc., Dacon Corporation, DMCI Urban Property Developers, Inc, Sem-Calaca Power Corp., DFC Holdings, Inc. Education. BS Architecture (University of the Philippines), Masters in Business Administration (University of the Philippines). Civic Affiliations. UP College of Architecture Alumni Foundation Inc., Member; United Architects of the Philippines, Member; Guild of Real Estate Entrepreneurs And Professionals (GREENPRO) formerly Society of Industrial-Residential-Commercial Realty Organizations, Member; Institute of Corporate Directors, Fellow.

Luz Consuelo A. Consunji – is 66 years old; has served the Corporation as a regular director for four (4) years since 2016. She is a regular director of the following: (Listed) Semirara Mining and Power Corporation; (Non-listed) South Davao Development Corp., Dacon Corp. and Zanorte Palm-Rubber Plantation, Inc.; Education. Bachelor's Degree in Commerce, Major in Management (Assumption College), Master's in Business Economics (University of Asia and the Pacific). Civic Affiliations. Mary Mother of the Poor Foundation, Treasurer (May 2012-July 2014), Missionaries of Mary Mother of the Poor, Treasurer (May 2012 – present).

Maria Cristina C. Gotianun is 65 years old; has served the Corporation as a regular director for one year since 2019 and as Assistant Treasurer for twenty five (25) years. She is a regular director the following positions: (Listed) Semirara Mining and Power Corporation; (Non-listed) Dacon Corporation, D.M. Consunji, Inc., DMCI Power Corporation, Sem-Calaca Power Corp., Southwest Luzon Power Generation Corp., Sirawan Food Corporation, Sem-Cal Industrial Park Development Corp., St. Raphael Power Generation Corp., Semirara-Energy Utilities, Inc., Semirara Claystone, Inc., Sem Calaca Res Corp. Education. Bachelor of Science in Business Economics (University of the Philippines), Major in Spanish Instituto de Cultura Hispanica, Madrid, Spain; Special Studies in Top Management Program, AIM ACCEED; and Strategic Business Economics Progam, University of Asia & the Pacific. Civic Affiliations. Institute of Corporate Directors, Fellow.

A. INDEPENDENT DIRECTORS

Honorio O. Reyes-Lao - is 75 years old; has served the Corporation as an Independent Director for ten (10) years 2009. Pursuant to SEC Memorandum Circular No. 4-2017, an independent director shall serve for a maximum cumulative term of nine (9) years, and that the reckoning of the cumulative nine-year term is from the year 2012. Pursuant to the said SEC circular, Mr. Lao is deemed to have been an independent director of the Company for eight (8) years since 2012. Mr. Lao is also an independent director of Semirara Mining and Power Corporation and a director of Philippine Business Bank (Listed); (Non-Listed) DMCI Project Developers, Inc. (independent director from 2016-present), Southwest Luzon Power Generation Corp. (2017-present), Sem-Calaca Power Corp. (2017-present), Gold Venture Lease and Management Services Inc. (2008-2009), First Sovereign Asset Management Corporation (2004-2006, CBC Forex Corporation (1998-2002), CBC Insurance Brokers, Inc. (1998-2004), CBC Properties and Computers Center, Inc. (1993-2006); Education. Bachelor of Arts, Major in Economics (De La Salle University), Bachelor of Science in Commerce, Major in Accounting (De La Salle University), Masters Degree in Business Management (Asian Institute of Management); Civic Affiliations. Institute of Corporate Directors, Fellow, Rotary Club of Makati West, Member/Treasurer, Makati Chamber of Commerce and Industries, Past President.

Antonio Jose U. Periquet - is 59 years old; Mr. Periquet has been an Independent Director of the company since August 2010. Pursuant to SEC Memorandum Circular No. 4-2017, an independent director shall serve for a maximum cumulative term of nine (9) years, and that the reckoning of the cumulative nineyear term is from the year 2012. Pursuant to the said SEC circular, Mr. Periquet is deemed to have been an independent director of the Company for eight (8) years since 2012. Mr. Periguet is also a director of the following: (Listed) ABS-CBN Corporation, Ayala Corporation, Bank of the Philippine Islands, The Max's Group of Companies, Philippine Seven Corporation, Inc. Semirara Mining and Power Corporation; (Nonlisted) Albizia ASEAN Tenggara Fund, Campden Hill Group, Inc. (Chairman), Campden Hill Advisors, Inc., Pacific Main Properties and Holdings (Chairman), Lyceum of the Philippines University, BPI Capital Corporation, BPI Family Savings Bank, Inc., BPI Asset Management and Trust Corporation (Chairman), The Straits Wine Company, Inc.; Education. Mr. Periquet is a graduate of the Ateneo de Manila University (AB Economics). He also holds an MSc in Economics from Oxford University and an MBA from the University of Virginia. Civic Affiliations. Global Advisory Council, Darden Graduate School of Business Administration, University of Virginia, Member; Finance and Budget Committee of the Board, Ateneo de Manila University, Member; Finance Committee, Philippine Jesuit Provincial, Member.

The following is a disclosure of the beneficial owners of the shares held by the PCD Nominee Corporation, DACON Corporation and DFC Holdings, Inc. in DMCI Holdings, Inc. as of **March 31, 2021**

(1)	PCD Nominee Corporation ⁶	3,774,522,048	shares	28.43%
(2)	DACON Corporation	6,621,561,069	shares	49.87%
(3)	DFC Holdings, Inc.	2,379,799,910	shares	17.92%

PCD Nominee Corporation

Attached hereto as Schedule 2(a) is a Certification from the PCD Nominee Corporation as to the beneficial owners of the shares held by it in DMCI Holdings, Inc. The PCD Nominee Corporation is a whollyowned subsidiary of the Philippine Depository and Trust Corporation (PDTC). The beneficial owners of shares held of record by the PCD Nominee Corporation are PDTC participants who hold the shares on their own behalf or that of their clients. PDTC is a private company organized by major institutions actively participating in the Philippine capital markets to implement an automated book-entry system of handling securities transactions in the Philippines.

DACON Corporation

The following are the beneficial owners of DACON Corporation:

STOCKHOLDER	NO. OF SHARES	%
	SUBSCRIBED	OWNERSHIP
Isidro A. Consunji	2	0.00%
Jorge A. Consunji	2	0.00%
Josefa C. Reyes	2	0.00%
Luz Consuelo A. Consunji	2	0.00%
Ma. Edwina C. Laperal	2	0.00%
Maria Cristina C. Gotianun	2	0.00%
EASTHEIGHTS HOLDINGS CORPORATION	4,090,695	12.46%
INGLEBROOK HOLDINGS CORPORATION	4,090,695	12.46%
GULFSHORE INCORPORATED	4,090,695	12.46%
CHRISMON INVESTMENTS, INC.	4,090,695	12.46%
JAGJIT HOLDINGS, INC.	4,090,695	12.46%
LA LUMIERE HOLDINGS, INC.	4,090,695	12.46%
RICE CREEK HOLDINGS, INC.	4,090,696	12.46%
VALEMOUNT CORPORATION	4,090,693	12.46%

⁶PCD Nominee Corporation, a wholly-owned subsidiary of Philippine Depository and Trust Corporation ("PDTC"), is the registered owner of the shares in the books of the Corporation's transfer agent in the Philippines. The beneficial owners of such shares are PDTC participants, who hold the shares on their behalf or on behalf of their clients. PDTC is a private company organized by major institutions actively participating in the Philippine capital markets to implement an automated book-entry system of handling securities transactions in the Philippines

DOUBLE SPRING INVESTMENTS CORP.	114,429	0.35%
Total:	32,840,000	100.00%

Mr. Jorge A. Consunji and/or Ms. Maria Cristina C. Gotianun shall have the right to vote the shares of DACON Corporation.

DFC Holdings, Inc.

The following are the beneficial owners of DFC Holdings, Inc.:

SHAREHOLDER	NO. OF SHARES	%
SHAREHOLDER	SUBSCRIBED	OWNERSHIP
Isidro A. Consunji	698,689	0.07%
Jorge A. Consunji	2,044,715	0.20%
Ma. Edwina C. Laperal	781,076	0.08%
Maria Cristina C. Gotianun	2,079,530	0.20%
Inglebrook Holdings	127,876,311	12.43%
Eastheights Holdings	127,693,924	12.41%
Crismon Investment, Inc.	126,495,470	12.30%
Valemont Corporation	128,575,000	12.50%
Gulfshore Incorporated	126,530,285	12.30%
Jagjit Holdings, Inc.	128,575,000	12.50%
La Lumiere Holdings, Inc.	128,575,000	12.50%
Rice Creek Holdings, Inc.	128,575,000	12.50%
Firenze Holdings, Inc.	100,000	0.01%
TOTAL	1,028,600,000	100.00%

Ms. Ma Edwina C. Laperal and/or Ms. Maria Cristina C. Gotianun shall have the right to vote the shares of DFC Holdings, Inc.



Management Report Pursuant To SRC Rule 20 (4)

- I. INCORPORATED HEREIN ARE THE AUDITED ANNUAL FINANCIAL STATEMENTS FOR THE YEAR ENDED DECEMBER 31, 2019 OF DMCI HOLDINGS, INC. ("The Corporation").
- II. CHANGES IN AND DISAGREEMENTS WITH ACCOUNTANTS ON ACCOUNTING AND FINANCIAL DISCLOSURE

There has been no changes or disagreements with certifying accountants.

III. MANAGEMENT'S DISCUSSION AND ANALYSIS OR PLAN OF OPERATION

CONSOLIDATED FINANCIAL STATEMENTS FOR THE PERIOD DECEMBER 31, 2020

Full Year 2020 vs Full Year 2019

I. RESULTS OF OPERATIONS

Below is a table on the net income contributions of the Company's businesses for 2020 and 2019:

CONSOLIDATED NET INCOME AFTER NON-CONTROLLING INTERESTS

CONSCIENTED HEL INCOME AN TENTION CONTINUED INTERESTS					
	For the	For the Period		Variance	
(in Php Millions)	2020	2019	Amount	%	
SEMIRARA MINING AND POWER CORPORATION	P2,009	P5,727	(P3,718)	-65%	
DMCI HOMES	1,940	3,020	(1,080)	-36%	
MAYNILAD	1,540	1,761	(221)	-13%	
DMCI POWER (SPUG)	537	611	(74)	-12%	
DMCI MINING	483	182	301	165%	
D.M. CONSUNJI, INC.	109	906	(797)	-88%	
PARENT & OTHERS	(51)	223	(274)	-123%	
CORE NET INCOME	6,567	12,430	(5,863)	-47%	
NON-RECURRING ITEMS	(708)	(1,897)	1,189	63%	
REPORTED NET INCOME	P5,859	P10,533	(P4,674)	-44%	

DMCI Holdings, Inc. (the "Company") recorded P5.9 billion in reported net income in 2020, a 44% drop from P10.5 billion the previous year. The decline was largely attributable to the strict quarantine restrictions and economic impacts of the COVID-19 pandemic.

Excluding non-recurring losses of P1.9 billion mostly coming from one-time noncash goodwill impairment charge for its Zambales mining assets in 2019 and P708 million pertaining mainly to sales cancellations for a real estate project in 2020, core net income fell 47% from P12.4 billion to P6.6 billion.

For the fourth quarter alone, the Company posted P1.9 billion in consolidated net income, a 59% improvement from P1.2 billion last year owing to the absence of a one-time goodwill impairment loss. Core net income, on the other hand, slipped by 34% from P3.1 billion to P2.1 billion.

Core income contribution from Semirara Mining and Power Corporation dropped 65% from P5.7 billion to P2 billion owing to double-digit declines in coal sales (-16%) and average selling prices for coal (-23%) and electricity (-32%).

DMCI Homes contributed P1.9 billion in core income, 36% lower from P3 billion as the suspension of non-essential work in the first semester led to a slowdown in construction accomplishments which effectively lowered revenue recognition and unit turnovers. Higher construction costs also contributed to the earnings decline.

Affiliate Maynilad accounted for P1.5 billion, a 13% decline from P1.8 billion in 2019 owing to lower commercial and industrial sales and higher depreciation and amortization for its water source and wastewater capital investments.

DMCI Power income fell 12% from P611 million to P537 million due to the absence of a one-time retroactive adjustment in Palawan's non-fuel tariff amounting to P113 million recorded in 2019. However, without the retroactive adjustment, the off-grid power business posted an 8% increase in income contribution.

Core income share from DMCI Mining soared 165% from P182 million to P483 million following a 41% jump in nickel shipments and a 14% increase in average selling prices.

D.M. Consunji, Inc. recorded an 88% drop in earnings contribution from P906 million to P109 million mainly due to lower construction productivity and accomplishments because of the COVID-19 pandemic.

DMCI Holdings and other investments realized a P51 million loss compared to a P223 million net income in 2019 owing to lower interest income and COVID-19 expenses.

SEMIRARA MINING AND POWER CORPORATION

Core income contributions from SMPC plunged 65% from P5.7 billion to P2 billion due to the combined effect of the following:

- Coal sales volume declined 16% from 15.6 MMT to 13.1 MMT due to sharp contraction in global demand and domestic consumption.
- Average selling price of coal dropped 23% from P2,074 to P1,591 due to weak market conditions.
- Electricity sales improved 14% from 3,702 GWh to 4,218 GWh due to higher availability of SCPC plants post-Life Extension Program.
- BCQ and spot market prices contracted 9% and 50%, respectively. Consequently, average selling price for electricity declined by 32% from 4.07 to 2.76 Php/KWh.
- Revenues down as demand and prices for coal and electricity contracted due to COVID-19
 restrictions and China coal import quotas. Decline in coal and electricity sales also attributable in
 part to the deferment of mining operations in Molave North Block 7 and unplanned outages of
 SLPGC.

Including non-recurring items mainly pertaining to asset impairment loss, SMPC's net income attributable to DMCI Holdings declined by 65% to P1.9 billion from P5.5 billion.

DMCI HOMES

Wholly-owned subsidiary DMCI Homes contributed P1.9 billion in core net income to the Parent Company, a 36% decline from last year.

The weak performance was mainly due to a 12% percent drop in revenues from P18.6 billion to P16.3 billion as the suspension of non-essential business operations in the first semester led to a 76-day construction stoppage while the passage of Bayanihan law provided a moratorium on payment collections from mid-March until the end of 2020. Sales cancelation in its Davao property further dragged down revenue realized during the year.

Meanwhile, gross profit of the real estate business slipped by 41% to P3.2 billion following higher construction costs related to the dress-up of units completed in prior years.

Including the non-recurring losses from the cancellations, net income dropped 55% to P1.4 billion.

Strict quarantine measures and limited mobility resulted in a marked slowdown in sales booking and project launches. Sales and reservations contracted 47% from P36.7 billion to P19.6 billion. Meanwhile, DMCI Homes project launches declined from 4 projects in 2019 to 2 projects in 2020: Alder Residences and The Camden Place.

MAYNILAD

DMCI Holdings has indirect ownership of Maynilad through a 27% stake in Maynilad Water Holdings, which owns 93% of the water company.

Maynilad reported a net income of P6.4 billion, 16% down from P7.7 billion last year. The decline was due to the following:

- Flattish growth in billed volume, from 535.3 mcm in 2019 to 536.4 mcm in 2020
- Customer mix shifted to 83.8% domestic market from 80.1% in 2019 as lockdowns reduced commercial and industrial activities
- Average effective tariff declined by 4% to 42.1
- 17% increase in depreciation and amortization due to substantial investments in water source and wastewater reclamation

After adjustments at the consortium company level, the Company's equity in net earnings fell 13% from P1.7 billion to P1.5 billion. Excluding the share in non-recurring items, equity in net earnings also contracted by 13% to P1.5 billion.

DMCI POWER (SPUG)

DMCI Power, a wholly-owned subsidiary, provides off-grid power to missionary areas through long-term power supply agreements with local electric cooperatives.

Net income contribution from DMCI Power declined by 12% from P611 million to P537 million due to the combined effect of the following:

- Total sales volume increased by 6% due to higher demand across all markets
 - o Masbate electricity sales grew 6% from 120.4 GWh to 127.5 GWh
 - o Palawan sales improved 5% from 148.3 GWh to 155.5 GWh
 - o Oriental Mindoro sales increased 8% from 61.2 GWh to 65.9 GWh
- Despite the increase in volume sold, revenues declined by 13% while EBITDA declined by 8% due to the absence of the P113 million one-time retroactive adjustment approved in 2019 pertaining to Palawan's non-fuel tariff for 2017 and 2018 operations coupled with a 17% drop in average selling prices attributed to lower pass-through fuel component.

DMCI Power began commercial operations of its P2.7 billion 15MW thermal power plant in Masbate on September 11, 2020. The commercial operation of the thermal plant will provide significant savings in the Universal-Charge for Missionary Electrification (UC-ME) subsidy of about P500 million every year.

DMCI MINING

DMCI Mining delivered a core net income contribution of P483 million, a 165% increase from P182 million last year. The marked improvement was due to the combined effect of the following:

- 15% increase in nickel production from 1.4 million WMT to 1.6 million WMT owing to the fullyear operations of Zambales Diversified Metals Corporation (ZDMC)
- 41% rise in shipments as strong stainless steel production boosted China demand for low-grade nickel and the prevailing Indonesian ore export ban tightened supply
- 14% improvement in average selling price despite selling lower average grade nickel due to better market conditions
- 10% decline in cash cost per WMT from P860 / WMT to P771 / WMT on the back of higher nickel shipments
- 15% growth in total depletion, depreciation and amortization from P302 million to P348 million due mainly to the resumption of mining operations in Zambales

The nonrecurring loss of P1.6 billion in 2019 pertains to the noncash goodwill impairment associated with its mining assets in Zambales.

D.M. CONSUNJI, INC.

Net income contributions from core business DMCI declined 88% from P906 million to P109 million due to the negative impacts of the COVID-19 pandemic, to elaborate:

- Revenues contracted by 10% from P18.3 million to P16.4 million as the 76-day lockdown in the first semester led to lower construction accomplishments, reduced manpower and supply chain disruptions. Limited public transporation and quarantine restrictions in the second semester also dragged down productivity compared to the previous year.
- As a result of lower construction productivity, gross profit fell 53%.

Despite the COVID-19 and operational headwinds, DMCI posted a positive EBITDA of P 1.1 billion.
 Contributions from its three integrated joint venture projects, namely, North South Commuter
 Railway, Solaire North and Cebu-Cordova Link Expressway, provided strong revenue support.

At the end of 2020, the DMCI order book (balance of work) stood at P58.7 billion, 14% down from P68.2 billion at the close of 2019 following the realization of construction revenue for the period. This amount includes P22.6 billion share in the balance of work of integrated joint ventures.

Only three projects were awarded to the company during the year, reflecting the steep drop in public and private infrastructure investments as proponents either cancelled or delayed their planned projects to preserve cash.

Meanwhile, major ongoing projects in the order book include among others, NLEX-SLEX Connector Road of NLEX Corporation, viaduct works and depot of Phase 1 of North-South Commuter Rail, Cavite-Laguna Expressway of MPCALA Holdings, Inc., Skyway Stage 3 (Section 1) of Citra Central Expressway Corp. (a unit of San Miguel Corporation), Connor and Maven at Capitol Commons of Ortigas & Company, IKEA Philippines of SM Prime Holdings, Inc. and The Estate Makati, an ultra-high end residential condominium of SM Development Corp. and Federal Land.

Explanation of movement in consolidated income statement accounts:

Revenue

Consolidated revenue for 2020 contracted by 23% from P87.8 billion to P67.7 billion as the COVID-19 pandemic resulted to work disruptions and lower market demand and prices. Coal import quotas imposed by China last August as well as the sales cancelation in a real estate project in Davao also dragged down revenues for the year.

Cost of Sales and Services

From P60.1 billion in 2019, cost of sales and service declined by 14% to P51.9 billion due mainly to lower accomplishments, fuel cost and sales volume partially offset by higher cost of real estate sales owing to dress-up of units already completed in previous years.

Operating Expenses

Government royalties for the year amounted to P1.8 billion, 54% down from P3.9 billion last year due to lower profitability of the coal business. Excluding government royalties, operating expenses incurred slipped by 14% to P7.1 billion due mainly to lower depreciation, repairs and selling expenses.

Equity in Net Earnings

Equity in net earnings of associates dropped by 14% as a result of lower income share in Maynilad consortium.

Finance Income

Consolidated finance income decreased by 50% due mainly to the absence of SCPC's one-time interest income from PSALM claims. Lower interest income from placements likewise contributed to the decline.

Finance Costs

Consolidated finance costs fell by 22% due to lower borrowing rates.

Impairment of Goodwill

In 2019, the goodwill associated with the mining assets in Zambales Diversified Metals Corporation (ZDMC) and Zambales Chromite Mining Company (ZCMC) was written-off as certain regulatory restrictions and differences in ore grade estimates no longer support the original valuation.

Other Income (Expense) - net

Other income slipped by 27% due mainly to lower penalties and forfeitures fees of the real estate business in line with the Bayanihan Act.

Provision for Income Tax

Lower taxable income resulted to the 24% drop in consolidated provision for income tax (both current and deferred) during the year.

II. CONSOLIDATED FINANCIAL CONDITION

December 31, 2020 (Audited) vs December 31, 2019 (Audited)

Despite the economic contraction brought by the COVID-19 pandemic, the Company's financial condition remained stable as consolidated total assets as of December 31, 2020 stood at P204 billion, a 2% increase from December 31, 2019. Meanwhile, consolidated total equity decreased by 2% to P101 billion following dividend payments and lower profitability during the year.

Consolidated cash decreased by 12% from P21.6 billion in December 31, 2019 to P18.9 billion in December 31, 2020 due mainly to payment of dividends and capital expenditures during the period.

Receivables rose by 26% from P16.3 billion to P20.4 billion in 2020 due mainly to the extended grace period in real estate receivables.

Contract assets (current and non-current) dropped by 6% as lockdown restrictions dragged down accomplishments in the real estate and construction businesses.

Consolidated inventories increased by 9% from P49.7 billion to P53.9 billion following the land acquisitions of the real estate business.

Other current assets jumped by 10% to P7.9 billion due mainly to advances to suppliers and subcontractors and reclassification of the current portion of cost to obtain contract from other noncurrent assets.

Investments in associates and joint ventures grew by 9% due mainly to income take-up from Maynilad.

Investment properties and right-of-use assets decreased by 7% and 31%, respectively, due to depreciation and amortization recognized during the year.

Property, plant and equipment stood at P62 billion from P63.2 billion last year as depreciation and depletion more than offset capital expenditures in 2020.

Exploration and evaluation asset increased by 1% due to exploration and evaluation activity of the nickel mining segment.

Pension assets and remeasurements on retirement plans (under equity) slipped by 3% and 57%, respectively. Meanwhile, pension liabilities grew by 56% in 2020. The movements in these accounts were due mainly to the effects of differences between actual results and previous actuarial assumptions.

Deferred tax assets decreased by 16% following the realization of previous year tax benefit.

Other noncurrent assets contracted by 27% due mainly to recoupment of advances to suppliers. Further dragging down the account is lower real estate commission due to slowdown in sales booking as a result of strict quarantine measures and limited mobility during the year.

Accounts and other payables including income tax payable increased by 1% to P25.1 billion due mainly to the timing of payments of trade payables.

Contract liabilities (current and non-current) rose by 2% from last year due mainly to the excess of customer's deposit/billed accomplishments over progress of work.

Liabilities for purchased land jumped by 7% due to the acquisition of land for real estate development.

From P46.9 billion, total debt (under short-term and long-term debt) grew by 11% to P51.9 billion following loan availments during the year.

Deferred tax liabilities dropped by 5% due mainly to the excess of taxable over book income.

Other noncurrent liabilities slipped by 18% due mainly to movement in the provision for decommissioning and rehabilitation in coal mining and lower lease liabilities following payments and contract modifications during the year.

Net accumulated unrealized gains on equity investments designated at FVOCI grew 8% due to the increase in fair market value of quoted securities during the year.

Share in other comprehensive loss of associates rose by 88% due mainly to the take-up from Maynilad.

Consolidated retained earnings stood at P64.4 billion at the end of December 2020, 1% down from P64.9 billion at the close of 2019 after generation of P5.9 billion net income and payment of P6.4 billion Parent dividends.

Non-controlling interest declined by 4% as a result of the non-controlling share in net income and dividends in SMPC.

III. KEY RESULT INDICATORS

The Company and its Subsidiaries (the "Group") use the following key result indicators to evaluate its performance:

- (a) Segment Revenues
- (b) Segment Net Income (after Non-controlling Interests)
- (c) Earnings Per Share
- (d) Return on Common Equity
- (e) Net Debt to Equity Ratio

SEGMENT REVENUES

	For the Year		Variance	
(in Php Millions)	2020	2019	Amount	%
SEMIRARA MINING AND POWER CORPORATION	P28,250	P44,255	(P16,005)	-36%
D.M. CONSUNJI, INC.	16,445	18,303	(1,858)	-10%
DMCI HOMES	16,267	18,584	(2,317)	-12%
DMCI POWER (SPUG)	3,969	4,541	(572)	-13%
DMCI MINING	2,472	1,610	862	54%
PARENT & OTHERS	297	468	(171)	-36%
TOTAL REVENUE	P67,700	P87,761	(P20,061)	-23%

The initial indicator of the Company's gross business results is seen in the movements of revenues in each business segment. As shown above, consolidated revenue dropped by 23% as the COVID-19 pandemic resulted to work disruptions and lower market demand and prices. Coal import quotas imposed by China last August as well as the sales cancelation in a real estate project in Davao also dragged down revenues for the year.

CONSOLIDATED NET INCOME AFTER NON-CONTROLLING INTERESTS

	For the Period		Variance	
(in Php Millions)	2020	2019	Amount	%
SEMIRARA MINING AND POWER CORPORATION	P2,009	P5,727	(P3,718)	-65%
DMCI HOMES	1,940	3,020	(1,080)	-36%
MAYNILAD	1,540	1,761	(221)	-13%
DMCI POWER (SPUG)	537	611	(74)	-12%
DMCI MINING	483	182	301	165%
D.M. CONSUNJI, INC.	109	906	(797)	-88%
PARENT & OTHERS	(51)	223	(274)	-123%
CORE NET INCOME	6,567	12,430	(5,863)	-47%
NON-RECURRING ITEMS	(708)	(1,897)	1,189	63%
REPORTED NET INCOME	P5,859	P10,533	(P4,674)	-44%

The net income (after non-controlling interest) of the Company has multiple drivers for growth from different business segments. The economic slowdown and challenges brought by the COVID-19 pandemic resulted to the 44% decline in consolidated net income for the year. The community quarantines hit productivity while weak market conditions dragged the sales performance of most business segments. DMCI Mining was able to beat the downtrend because of strong nickel demand from China amid the

Indonesian nickel ore export ban. DMCI Power posted higher sales volume but its profitability fell due to the high base effect of the retroactive tariff adjustment for its Aborlan plant in 2019.

EARNINGS PER SHARE

Earnings per share (EPS) pertains to the company's income allocated to each outstanding share of common stock. It serves as an indicator of the company's profitability.

The Company's consolidated basic and diluted EPS was P0.44/share for the year ended December 31, 2020, a 44% drop from P0.79/share EPS year-on-year.

RETURN ON COMMON EQUITY

Return on common equity is defined as the amount of net income a company earns per book value of common shares. It is one of the common metrics used by investor to determine how effectively their capital is being reinvested. It is arrived at by dividing the net income share of the parent company over the average parent common equity. The Company's return on common equity stood at 7% and 13% for the year ended December 31, 2020 and 2019, respectively.

NET DEBT TO EQUITY RATIO

As a stockholder/investor, financial position and stability would be an important aspect. The Company tests its solvency and leverage exposure through the net debt to equity ratio. This test indicates the Company's ownership of creditors vs. owners/investors. Net debt to equity ratio is computed by dividing the interest-bearing loans net of cash and cash equivalents over total equity.

Total borrowings stood at P51.9 billion from P46.9 billion last year, which resulted to a net debt to equity ratio of 0.33:1 as of December 31, 2020 and 0.25:1 as of December 31, 2019.

FINANCIAL SOUNDNESS RATIOS

	December 31, 2020	December 31, 2019
Gross Margin	23%	32%
Net Profit Margin	11%	17%
Return on Assets	4%	9%
Return on Parent Equity	7%	13%
Current Ratio	231%	218%
Net Debt to Equity Ratio	33%	25%
Asset to Equity Ratio	202%	195%
Interest Coverage Ratio	4 times	6 times

PART II--OTHER INFORMATION

- 1. The Company's operation is a continuous process. It is not dependent on any cycle or season;
- Economic and infrastructure developments in the country may affect construction business; Interest rate movements may affect the performance of the real estate industry; Mining activities are generally hinge on the commodities market. Businesses not affected by known cycle, trends or uncertainties are power and water.
- 3. COVID-19 Pandemic
 - The COVID-19 pandemic and containment measures have caused disruptions in the Group's businesses. However, there have been easing of the quarantine measures in key areas of the Philippines and the rollout of the national vaccination program is expected to further improve market activities. The Group continues to implement measures to alleviate the effects and believes that its business would remain relevant despite the challenges posed by the COVID-19 pandemic. The details on operating metrics and impact of COVID-19 on the 2020 earnings are discussed in "Section 1 of the Management's Discussion and Analysis".
- 4. On March 5, 2020, the BOD of the Parent Company has declared cash dividends amounting to P0.23 regular dividends per common share and P0.25 special cash dividends per common share for a total of P6.37 billion in favor of the stockholders of record as of March 23, 2020 and payable on April 3, 2020.
- 5. There were no undisclosed material subsequent events and transferring of assets not in the normal course of business that have not been disclosed for the period that the company have knowledge of:
- 6. There are no material contingencies during the interim period; events that will trigger direct or contingent financial obligation that is material to the company, including any default or acceleration of an obligation has been disclosed in the notes to financial statements.
- 7. There are no material off-balance sheet transactions, arrangements, obligations (including contingent obligations), and other relationships of the company with unconsolidated entities or other persons created during the reporting period
- 8. Except for interest payments on loans, which the Company can fully service, the only significant commitment that would have a material impact on liquidity are construction guarantees. These are usually required from contractors in case of any damage / destruction to a completed project.
- 9. Any known trends or any known demands, commitments, events or uncertainties that will result in or that will have a material impact on the registrant's liquidity. None
- 10. The Group does not have any offering of rights, granting of stock options and corresponding plans thereof.
- 11. All necessary disclosures were made under SEC Form 17-C.

CONSOLIDATED FINANCIAL STATEMENTS FOR THE PERIOD DECEMBER 31, 2019

Full Year 2019 vs Full Year 2018

I. RESULTS OF OPERATIONS

Below is a table on the net income contributions of the Company's businesses for 2019 and 2018:

CONSOLIDATED NET INCOME AFTER NON-CONTROLLING INTERESTS

	For the Period		Variance	
(in Php Millions)	2019	2018	Amount	%
SEMIRARA MINING AND POWER CORPORATION	P5,727	P7,447	(P1,720)	-23%
DMCI HOMES	3,020	3,160	(140)	-4%
MAYNILAD	1,761	1,837	(76)	-4%
D.M. CONSUNJI, INC.	906	1,212	(306)	-25%
DMCI POWER (SPUG)	611	465	146	31%
DMCI MINING	182	117	65	56%
PARENT & OTHERS	223	237	(14)	-6%
CORE NET INCOME	12,430	14,475	(2,045)	-14%
NON-RECURRING ITEMS	(1,897)	38	(1,935)	-5092%
REPORTED NET INCOME	P10,533	P14,513	(P3,980)	-27%

DMCI Holdings, Inc. (the "Company") recorded P10.5 billion in reported net income in 2019, a 27% drop from P14.5 billion the previous year. The decline was due mainly to the weak contributions from the coal energy, construction, real estate and water businesses coupled with a one-time goodwill impairment of the Zambales mine assets of DMCI Mining. Excluding the non-recurring items, core net income decreased 14% from P14.5 billion to P12.4 billion.

For the fourth quarter alone, the Company posted P1.2 billion in net income, a 70% decline from P4.1 billion last year due mainly to the 47% reduction in contribution from SMPC and the P1.6 billion non-cash goodwill impairment. Likewise, core net income for the quarter slipped by 25% from P4.2 billion to P3.1 billion in 2019.

The Company wrote-off the goodwill associated with the mining assets in Zambales Diversified Metals Corporation (ZDMC) and Zambales Chromite Mining Company (ZCMC) as prevalent market conditions and regulatory restrictions no longer support the original valuation.

The two companies were bought in 2014 when mid-grade nickel prices averaged US\$49. In 2019, the average selling price of mid-grade nickel plunged 45% to US\$27, effectively reducing the saleable resource. Also, the lack of requisite permits caused ZCMC to remain non-operational while ZDMC was unable to resume full commercial production due to the absence of ancillary permits in other areas.

The non-recurring losses in 2019 also includes the share in accelerated depreciation of Sem-Calaca Power Corporation (SCPC) following the rehabilitation of its Units 1 and 2 power plants. Meanwhile, the non-recurring items in 2018 pertains mainly to the gain on sale of land by DMCI Homes offset by the share in accelerated depreciation of SCPC.

Full year core net income contributions from SMPC fell 23% from P7.4 billion to P5.7 billion due to the 22% decline in average coal prices and lower generation of Calaca Units 1 and 2 following the maintenance of both plants during the year.

DMCI Homes experienced a marked slowdown in project construction, resulting in a 4% slide in core earnings contribution from P3.2 billion to P3 billion.

Meanwhile, share in core net income from affiliate Maynilad went down by 4% to P1.8 billion owing to higher amortization and depreciation expenses for its capital expenditure program.

D.M. Consunji, Inc. posted a 25% drop in net income from P1.2 billion to P906 million due to the absence of significant realized claims and savings from projects nearing completion compared to last year.

Off-grid energy business DMCI Power Corporation contributed P611 million, a 31% growth from P465 million following the approval of a P1.13 per kwh adjustment on its non-fuel tariff for its Aborlan power plant in Palawan.

Core net income contribution from DMCI Mining rose 56% from P117 million to P182 million due to the 82% increase in nickel shipment.

Contributions from Parent Company and other investments slipped 6% to P223 million due to lower interest income.

SEMIRARA MINING AND POWER CORPORATION

The coal and on-grid power businesses are reported under Semirara Mining and Power Corporation, a 56.65% owned subsidiary of DMCI Holdings, Inc.

COAL

Coal production in 2019 stood at 15.2 million metric tons (MT), a 17% growth from 12.9 million MT last year. The record high production is due mainly to increased capacity and favorable weather conditions during the year. Strip ratio also improved from 12.0x to 11.5x in 2019. Consequently, coal sales for the year expanded by 35% to a record high of 15.6 million MT compared to 11.6 million MT in 2018. Of the total sales volume, 66% went to export sales while the remaining are sold to power and cement plant customers. Drop in global coal prices translated to a 22% decrease in average selling price which offset the increase in sales volume in 2019.

POWER

Power generation from 2x300 MW Units 1 and 2 and 2x150MW Units 3 and 4 totaled 3,589 GWh in 2019, compared to 4,650 GWh last year. Unit 1 was under maintenance for nine months beginning

December 30, 2018. Unit 2, however, ran at a de-rated capacity of 200MW for most part of the year until its scheduled plant maintenance in October 2019. This resulted to a 54% decline in generated power from these plants. Meanwhile, power generation of Units 3 and 4 surged by 51% from 1,368 GWh to 2,070 GWh this year due mainly to higher availability and average capacity of both plants. Consequently, total volume sold for 2019 slipped by 20% to 3,702 GWh from 4,621 GWh last year. Lower global coal prices pushed down average selling price of Sem-Calaca (Units 1 and 2) by 8% from last year. Meanwhile, Southwest Luzon Power Generation (Units 3 and 4) benefited from higher WESM prices as 76% of its electricity sales went to the spot market. As a result, its average selling price for 2019 went up by 11%.

PROFITABILITY

Consolidated net income after tax in 2019 reached P9.7 billion, 20% down from P12.0 billion last year. Net of eliminations, the coal segment and Southwest Luzon Power and Generation (Units 3 and 4) generated a net income of P6.2 billion and P3.5 billion, respectively, while Sem-Calaca (Units 1 and 2) generated P0.1 billion net loss. As a result, net income contribution to the Parent Company declined by 20% from P6.8 billion in 2018 to P5.5 billion in 2019. Excluding non-recurring items, SMPC's core income attributable to DMCI Holdings declined 23% from P7.4 billion to P5.7 billion.

For detailed information – refer to SMPC Information Statement filed with SEC and PSE.

DMCI HOMES

Net income contribution of wholly owned subsidiary, DMCI Project Developer's Inc. (PDI) amounted to P3 billion in 2019. Excluding the one-time gain on sale of land in 2018, the Company contributed a 4% decline from P3.2 billion earnings last year.

Realized revenues slipped by 10% from P20.6 billion to P18.6 billion in 2019 due to lower accomplishment for the period. Meanwhile total operating costs (under cost of sales and operating expenses) declined at a slower pace of 9% from P17.1 billion to P15.6 billion. Consequently, total operating income dropped by 15% to P2.9 billion in 2019.

Sales and reservations during the year stood at P36.7 billion, 15% down from P43.4 billion last year due mainly to the timing of project launches.

To expand its product offering, the Company has launched four projects in various areas of Metro Manila. Total sales value of 2019 project launches is estimated to be at P42 billion.

On the other hand, capex disbursements grew by 35% to P19.5 billion from P14.5 billion last year. Of the amount spent in 2019, 61% went to development cost and the rest to land and asset acquisition.

MAYNILAD

Maynilad's water and sewer service revenue in 2019 rose by 9% to P23.6 billion from P21.7 billion due to the combined effect of the increase in tariff (basic and inflation-linked) and the number of water connections.

Average non-revenue water at district metered area (DMA) level improved from 29.79% in 2018 to 26.39% in 2019 as a result of the 3.1% decrease in water supply coupled with the 1.6% billed volume growth during the year.

Cash operating expenses grew by 6% to P6.6 billion due to higher personnel costs and water treatment chemical cost for the period. Meanwhile, noncash operating expenses rose by 19% primarily driven by increases in amortization of intangible assets which grew in line with Maynilad's capital expenditure program.

As a result, net income of Maynilad for 2019 stood at P7.7 billion. Excluding the non-recurring items, core net income remained flat as compared to last year. After adjustments at the consortium company level, core equity in net earnings slipped by 4% to P1.8 billion in 2019.

In September 2019, Maynilad received a copy of a Supreme Court decision that the water concessionaires and MWSS are jointly and severally liable for violating Section 8 of Clean Water Act. In October 2019, Maynilad filed a Motion for Reconsideration of the decision to the Supreme Court. Before Maynilad was re-privatized in 2007, there were only two operating sewage treatment plants ("STPs"), sewerage coverage in the West Zone was only 6% of the then 677,930 water-served domestic accounts. Maynilad has since built several new STPs, and, as of December 2019, it has expanded its sewerage coverage to 21.2% of the now 9.7 million water-served population.

Despite excellent record of service delivery, Maynilad continues to face uncertainties from the review of the concession agreement. Nevertheless, Maynilad remains focused on programs to maximize water distribution from the limited resources provided by the Angat Dam, where water levels have declined to disturbing lows. Maynilad will continue its mission to provide safe, affordable and sustainable water solutions for healthier, safer, and more comfortable life.

D.M. CONSUNJI, INC.

Earnings from construction business in 2019 amounted to P906 million, 25% down from P1.2 billion last year.

Construction revenue for the year jumped by 26% from P14.6 billion to P18.3 billion in 2019. Higher accomplishment from ongoing projects mainly accounted for the revenue growth during the period. However, despite the revenue growth, gross profit dropped by 7% from P2.2 billion to P2.0 billion in 2019 due to the absence of significant realized claims and savings from projects nearing completion. Meanwhile, operating expenses increased by 24% due mainly to taxes, salaries and information, communication and technology (ICT)-related expenses.

Order book (balance of work) at the end of December 2019 stood at P68.2 billion compared to last year's P27.9 billion. Awarded projects during the year totaled P53.6 billion of which P25 billion pertains to DMCI's share in the balance of work of integrated joint ventures. Newly awarded projects during the year includes Section 1 of NLEX-SLEX Connector Road of NLEX Corporation, viaduct and depot for the first phase of the North-South Commuter Railway (NSCR) project, Procurement of Trackwork, Electrical and Mechanical systems and Integration with Existing systems for LRT Line 2 - East (Masinag) Extension Project, CAMANA Water Reclamation Facility and the 150 MLD Laguna Lake Water Treatment Plant of Maynilad and the Mi'Casa Kaia Phase 1 residential building of Federal Land.

DMCI POWER (SPUG)

An added growth area of the power segment is under DMCI Power Corporation (DPC), a wholly-owned subsidiary of DMCI Holdings, Inc. DPC provides off-grid power to missionary areas through long-term power supply agreements with local electric cooperatives.

As of December 31, 2019, the total installed rated capacity is 133.92MW. Operations in Sultan Kudarat ended in December 2018 following the expiration of the Power Supply Agreement (PSA) with Sultan Kudarat Electric Cooperative, Inc. (SUKELCO).

Sales volume for 2019 in Masbate (120.38 GWh), Palawan (148.33 GWh) and Mindoro (61.23 GWh) totaled 329.94 GWh, a 7% growth from last year. Electricity dispatch in favor of hydropower plants in Oriental Mindoro during the second half of 2019 were offset by higher power demand in Masbate and Palawan. On the other hand, average selling prices increased by 5% from P13.14/kWh to P13.76/kWh due to its higher pass-through fuel component and the effect of tariff adjustment for the Aborlan bunker. As a result, total off-grid generation revenue rose by 11% to P4.5 billion from P4.1 billion last year. On the other hand, total costs (under cost of sales and operating expenses) went up by 9% to P3.8 billion driven by higher fuel prices, genset rentals and taxes.

Consequently, net income contribution of the off-grid power segment rose by 31% from P465 million in 2018 to P611 million in 2019.

DMCI MINING

The nickel and metals (non-coal) mining business is reported under DMCI Mining Corporation, a whollyowned subsidiary of DMCI Holdings, Inc.

DMCI Mining Corporation recorded a P1.5 billion net loss in 2019 due mainly to the one-time goodwill impairment of its Zambales mining assets. Excluding the non-recurring loss, the Company reported a 56% improvement in net income contribution from P117 million to P182 million in 2019.

Revenues for 2019 rose by 33% to P1.6 billion due to higher shipment of lower-grade nickel ore. Nickel shipments for the year stood at 1.2 million wet metric tons (WMT), 82% up from last year's 643 thousand WMT. The improvement in nickel shipments is due to the resumption of operations in Berong Nickel Corporation and Zambales Diversified Metals Corporation (ZDMC) by virtue of the Department of Environment and Natural Resources (DENR) Resolution dated November 2018 and September 2019, respectively. However, average selling price declined from P1,883 per WMT to P1,374 per WMT as a result of selling lower grade nickel during the period. Average ore grade of sold inventories stood at 1.46% in 2019 compared to 1.70% in 2018.

Total company cash cost per WMT (under cost of sales and operating expenses) amounted only to P860 per WMT in 2019 compared from P1,250 per WMT in 2018 following the increase in nickel shipment this year.

The Company wrote-off the P1.6 billion goodwill associated with the mining assets in ZDMC and Zambales Chromite Mining Company (ZCMC) as prevalent market conditions and regulatory restrictions no longer support the original valuation.

The two companies were bought in 2014 when mid-grade nickel prices averaged US\$49. In 2019, the average selling price of mid-grade nickel plunged 45% to US\$27, effectively reducing the saleable resource. Also, the lack of requisite permits caused ZCMC to remain non-operational while ZDMC was unable to resume full commercial production due to the absence of ancillary permits in other areas.

Explanation of movement in consolidated income statement accounts:

Revenue

Consolidated revenue for 2019 jumped by 6% from P82.8 billion to P87.8 billion due to the increase in energy generation of SLPGC (Units 3 and 4), higher WESM prices and higher accomplishment in the construction business.

Cost of Sales and Services

From P51.9 billion in 2018, cost of sales and service rose by 16% to P60.1 billion due mainly to increase in energy generation of SLPGC, replacement power incurred in SCPC and higher construction cost.

Operating Expenses

Operating expenses grew by 4% to P12.2 billion in 2019 due to higher government royalties of the coal segment. Government royalties for 2019 and 2018 amounted to P3.9 billion and P3.6 billion, respectively. Excluding this item, operating expenses only increased by 2%.

Equity in Net Earnings

Equity in net earnings of associates remained flat at P1.8 billion coming mainly from the income share in Maynilad consortium.

Finance Costs

Consolidated finance costs expanded by 34% due to loan availments during the period.

Finance Income

Consolidated finance income rose by 25% due to interest received by SCPC from PSALM claims.

Impairment of Goodwill

As a result of the analysis of the recoverable value in 2019, the P1.6 billion goodwill attributable to the Zambales mining assets has been written-off. The decline in global nickel prices coupled with lower estimated ore grade of reserves and certain regulatory restrictions led to the recognition of a non-cash goodwill impairment loss for the year.

Other Income (Expense) – net

Other income slipped by 37% due to absence of the one-time gain on sale of land of DMCI Homes.

Provision for Income Tax

The net operating loss of Sem-Calaca (Units 1 and 2) mainly accounted for the 45% drop in consolidated provision for income tax (both current and deferred) during the period.

II. CONSOLIDATED FINANCIAL CONDITION

December 31, 2019 (Audited) vs December 31, 2018 (Audited)

The Company's financial condition for the period improved as consolidated total assets and total equity amounted to P201 billion and P103 billion, respectively as of December 31, 2019. This is an improvement of 10% and 6%, respectively.

Consolidated cash expanded by 40% from P15.5 billion in December 31, 2018 to P21.6 billion in December 31, 2019. The company generated a healthy cash flow from operations amounting to P25.1 billion which was reduced by capital expenditures and dividend payments during the year.

Receivables contracted by 3% from P16.7 billion to P16.3 billion in 2019 driven mainly by the timing of collections and lower energy sales of SCPC.

Contract assets (current and non-current) grew by 16% due to the excess of progress of work over billed accomplishments in the real estate and construction businesses.

Consolidated inventories jumped by 11% from P44.7 billion to P50.0 billion following the land acquisitions of the real estate business.

Other current assets slipped by 28% to P7.3 billion due mainly to recoupment of advances to suppliers for equipment and spare parts.

Investments in associates and joint ventures increased by 7% to P15.2 billion due to investment in a joint venture by DMCI Homes and equity in net earnings from Maynilad.

Investment properties declined by 9% due mainly to depreciation during the year.

Property, plant and equipment stood at P63.2 billion, 11% up from P57.1 billion last year. The increase was attributed to capital expenditures in the coal, power and construction businesses.

Pension assets and remeasurements on retirement plans (under equity) slipped by 21% and 46%, respectively. Meanwhile, pension liabilities grew by 88% in 2019. The movements in these accounts were due mainly to the effects of differences between actual results and previous actuarial assumptions.

Deferred tax assets rose by 84% following the additional recognition related to the net operating loss carryover (NOLCO) of SCPC during the year.

Goodwill of P1.6 billion attributed to the Zambales mining assets of DMCI Mining was written-off in 2019 as prevalent market conditions and regulatory restrictions no longer support the original valuation.

Right of use assets of P0.3 million and the corresponding lease liability recorded under "Other noncurrent liabilities" were recognized in 2019 upon adoption of PFRS 16, Leases.

Other noncurrent assets expanded by 46% due to additional advances to suppliers and subcontractors which are expected to be recouped more than 12 months.

Accounts and other payables including income tax payable increased by 11% to P24.9 billion due mainly to the timing of payments of trade payables.

Contract liabilities (current and non-current) rose by 17% from last year due mainly to the excess of customer's deposit/billed accomplishments over progress of work.

Liabilities for purchased land (current and non-current) declined by 5% mainly due to payments made during the year.

From P41.5 billion, total debt (under short-term and long-term debt) grew by 13% to P46.9 billion following loan availments during the year.

Deferred tax liabilities dropped by 1% due mainly to the movement of deferred taxes in nickel mining business.

Other noncurrent liabilities stood at P5.4 billion, more than doubled than last year due to the reclassification of noncurrent trade payables which will be settled after 12 months.

Net accumulated unrealized gains on equity investments designated at FVOCI grew 19% due to the increase in fair market value of quoted securities during the year.

Other equity increased by 53% which pertains to the additional share in other comprehensive loss in associates.

Consolidated retained earnings stood at P64.9 billion at the end of December 2019, 7% up from P60.7 billion after P10.5 billion of net income and payment of P6.4 billion Parent dividends.

Non-controlling interest rose by 10% as a result of the non-controlling share in the consolidated net income of Semirara.

III. KEY RESULT INDICATORS

The Company and its Subsidiaries (the "Group") use the following key result indicators to evaluate its performance:

- (f) Segment Revenues
- (g) Segment Net Income (after Non-controlling Interests)
- (h) Earnings Per Share
- (i) Return on Common Equity
- (j) Net Debt to Equity Ratio

SEGMENT REVENUES

	For the Year		Variance	
(in Php Millions)	2019	2018	Amount	%
SEMIRARA MINING AND POWER CORPORATION	P44,255	P41,968	P2,287	5%
DMCI HOMES	18,584	20,572	(1,988)	-10%
D.M. CONSUNJI, INC.	18,303	14,582	3,721	26%
DMCI POWER (SPUG)	4,541	4,079	462	11%
DMCI MINING	1,610	1,212	398	33%
PARENT & OTHERS	468	430	38	9%
TOTAL REVENUE	P87,761	P82,843	P4,918	6%

The initial indicator of the Company's gross business results is seen in the movements in the different business segment revenues. As shown above, consolidated revenue grew 6% mainly driven by the increase in energy generation of SLPGC (Units 3 and 4), higher WESM prices and higher accomplishment in the construction business.

CONSOLIDATED NET INCOME AFTER NON-CONTROLLING INTERESTS

	For the Period		Variance	
(in Php Millions)	2019	2018	Amount	%
SEMIRARA MINING AND POWER CORPORATION	P5,727	P7,447	(P1,720)	-23%
DMCI HOMES	3,020	3,160	(140)	-4%
MAYNILAD	1,761	1,837	(76)	-4%
D.M. CONSUNJI, INC.	906	1,212	(306)	-25%
DMCI POWER (SPUG)	611	465	146	31%
DMCI MINING	182	117	65	56%
PARENT & OTHERS	223	237	(14)	-6%
CORE NET INCOME	12,430	14,475	(2,045)	-14%
NON-RECURRING ITEMS	(1,897)	38	(1,935)	-5092%
REPORTED NET INCOME	P10,533	P14,513	(P3,980)	-27%

The net income (after non-controlling interest) of the Company have multiple drivers for growth from different business segments. The weak contributions from SMPC, D.M. Consunji, Inc., DMCI Homes and Maynilad coupled with the one-time goodwill impairment in 2019 resulted to the 27% decline in consolidated net income.

EARNINGS PER SHARE

Earnings per share (EPS) pertains to the company's income allocated to each outstanding share of common stock. It serves as an indicator of the company's profitability.

The Company's consolidated basic and diluted EPS was P0.79/share for the year ended December 31, 2019, a 27% drop from P1.09/share EPS year-on-year.

RETURN ON COMMON EQUITY

Return on common equity is defined as the amount of net income a company earns per book value of common shares. It is one of the common metrics used by investor to determine how effectively their capital is being reinvested. It is arrived at by dividing the net income share of the parent company over the average parent common equity. The Company's return on common equity stood at 13% and 19% for the year ended December 31, 2019 and 2018, respectively.

NET DEBT TO EQUITY RATIO

As a stockholder/investor, financial position and stability would be an important aspect. The Company tests its solvency and leverage exposure through the net debt to equity ratio. This test indicates the Company's ownership of creditors vs. owners/investors. Net debt to equity ratio is computed by dividing the interest-bearing loans net of cash and cash equivalents over total equity.

Total borrowings stood at P46.9 billion from P41.5 billion last year, which resulted to a net debt to equity ratio of 0.25:1 as of December 31, 2019 and 0.27:1 as of December 31, 2018.

FINANCIAL SOUNDNESS RATIOS

	December 31, 2019	December 31, 2018
Gross Margin	32%	37%
Net Profit Margin	17%	24%
Return on Assets	9%	12%
Return on Parent Equity	13%	19%
Current Ratio	218%	212%
Net Debt to Equity Ratio	25%	27%
Asset to Equity Ratio	195%	188%
Interest Coverage Ratio	6 times	12 times

PART II--OTHER INFORMATION

- 1. The Company's operation is a continuous process. It is not dependent on any cycle or season;
- 2. Economic and infrastructure developments in the country may affect construction business; Interest rate movements may affect the performance of the real estate industry; Mining activities are generally hinge on the commodities market. Businesses not affected by known cycle, trends or uncertainties are power and water.

3. COVID-19 Pandemic

In order to contain the spread of the growing pandemic brought by the Coronavirus 2019 (COVID-19), the Philippine Government placed the entire island of Luzon under an Enhanced Community Quarantine (ECQ) on March 16, 2020. The ECQ puts stringent limitation on the movement of people except for basic necessities and health circumstances. This also puts a temporary closure on non-essential shops and businesses. Following the lockdown in Luzon, certain areas in Visayas and Mindanao were also placed under ECQ. This virus outbreak may cause disruptions to businesses and economic activities, and the extent of its impact continues to evolve. The Group considers this outbreak as a non-adjusting subsequent event, which does not impact the consolidated financial position and performance as of and for the year ended December 31, 2019. However, the outbreak could have a material impact on the 2020 financial results and even periods thereafter. Considering the evolving nature of this outbreak, the Group cannot determine at this time the impact to its consolidated financial position, performance and cash flows. The Group will continue to monitor and assess the situation.

- 4. On March 5, 2020, the BOD of the Parent Company has declared cash dividends amounting to P0.23 regular dividends per common share and P0.25 special cash dividends per common share for a total of P6.37 billion in favor of the stockholders of record as of March 23, 2020 and payable on April 3, 2020.
- 5. On April 10, 2019, the BOD of the Parent Company has declared cash dividends amounting to P0.28 regular dividends per common share and P0.20 special cash dividends per common share for a total of P6.37 billion in favor of the stockholders of record as of April 29, 2019 and was paid on May 10, 2019.
- 6. There were no undisclosed material subsequent events and transferring of assets not in the normal course of business that have not been disclosed for the period that the company have knowledge of;
- 7. There are no material contingencies during the interim period; events that will trigger direct or contingent financial obligation that is material to the company, including any default or acceleration of an obligation has been disclosed in the notes to financial statements.
- 8. There are no material off-balance sheet transactions, arrangements, obligations (including contingent obligations), and other relationships of the company with unconsolidated entities or other persons created during the reporting period
- 9. Except for interest payments on loans, which the Company can fully service, the only significant commitment that would have a material impact on liquidity are construction guarantees. These are usually required from contractors in case of any damage / destruction to a completed project.
- 10. Any known trends or any known demands, commitments, events or uncertainties that will result in or that will have a material impact on the registrant's liquidity. None

- 11. The Group does not have any offering of rights, granting of stock options and corresponding plans thereof.
- 12. All necessary disclosures were made under SEC Form 17-C.

CONSOLIDATED FINANCIAL STATEMENTS FOR THE PERIOD DECEMBER 31, 2018

Full Year 2018 vs Full Year 2017

I. RESULTS OF OPERATIONS

Below is a table on the net income contributions of the Company's businesses for 2018 and 2017:

NET INCOME AFTER NON-CONTROLLING INTERESTS

	For th	e Year	Varia	ance
(in Php Millions)	2018	2017	Amount	%
SEMIRARA MINING AND POWER CORPORATION	P7,447	P8,136	(P689)	-8%
DMCI HOMES	3,160	3,551	(391)	-11%
MAYNILAD	1,837	1,765	72	4%
D.M. CONSUNJI, INC.	1,212	1,043	169	16%
DMCI POWER (SPUG)	465	359	106	30%
DMCI MINING	117	113	4	4%
PARENT & OTHERS	237	79	158	200%
CORE NET INCOME	14,475	15,046	(571)	-4%
NON-RECURRING ITEMS	38	(281)	319	114%
REPORTED NET INCOME	P14,513	P14,765	(P252)	-2%

DMCI Holdings, Inc. (the "Company") recorded P14.5 billion in reported net income in 2018, a 2% slip from P14.8 billion the previous year. The construction, real estate, off-grid power, water and nickel mining businesses delivered healthy returns but the weaker performance of the coal energy business tempered the consolidated net income for the year.

Excluding the non-recurring items in 2018 and 2017, core net income of DMCI Holdings receded 4% from P15 billion to P14.5 billion.

The non-recurring items in 2018 pertains mainly to a P715 million gain on sale of land by DMCI Homes and P679 million share in accelerated depreciation of Sem-Calaca Power Corporation (SCPC) due to rehabilitation of Units 1 and 2 power plants.

Meanwhile, non-recurring items in 2017 include a P117 million share in Maynilad's redundancy and right-sizing costs and P164 million mainly coming from the share in accelerated depreciation of SCPC.

DMCI Holdings posted a 3% improvement in consolidated revenues from P80.7 billion to P82.8 billion driven by strong performance of the construction, real estate, off-grid power and nickel mining businesses.

For the fourth quarter alone, the Company recorded P3 billion in consolidated net income, nearly unchanged from P3.1 billion in 2017. Likewise, consolidated revenues slightly grew by 1% from P22.3 billion in 2017 to P22.5 billion in 2018.

Net income contributions from SMPC fell 14% from P8 billion to P6.8 billion due to nearly 8-month shutdown of Southwest Luzon Power Generation Corporation (Unit 1), inclement weather and China's

soft ban on coal imports. Excluding non-recurring items, SMPC's core income attributable to DMCI Holdings declined 8% from P8.1 billion to P7.4 billion.

DMCI Homes registered a 9% increase in net income from P3.6 billion to P3.9 billion owing to a 3% rise in revenues and a one-time gain of P715 million on sale of land. Excluding the non-recurring item, core net income of DMCI Homes went down by 11% due to higher cost of materials and impact of adoption of a new accounting standard, particularly on the recording of broker's commission, which increased cost of sales.

Meanwhile, share in net income from affiliate Maynilad increased 7% from P1.6 billion to P1.8 billion following a 3% increase in billed volume which was boosted by an inflation rate adjustment of 2.8% in January and 2.7% basic charge increase in October. Excluding non-recurring items, share in Maynilad's core income increased by 4% to P1.8 billion.

Net income contributions from D.M. Consunji, Inc. jumped 16% from P1 billion to P1.2 billion due to a 12% increase in revenues and recognition of variation orders from projects nearing completion.

Off-grid energy business DMCI Power saw its net earnings surge 30% from P359 million to P465 million. The double-digit growth was driven by a 25% increase in energy sales volume.

DMCI Mining registered modest growth in 2018 as its net income climbed 4% from P113 million to P117 million. The increase was due to a 22% rise in nickel shipment volume of higher-grade nickel.

DMCI Holdings and other investments rose 200% from P79 million to P237 million due to higher interest income.

SEMIRARA MINING AND POWER CORPORATION

The coal and on-grid power businesses are reported under Semirara Mining and Power Corporation, a 56.65% owned subsidiary of DMCI Holdings, Inc.

COAL

Coal production in 2018 stood at 12.9 million metric tons (MT), slightly lower by 2% from 13.2 million MT last year. Continuous heavy rains caused the slowdown in production specifically during the third quarter of the year. With lower production and China's soft ban on imported coal in Q4, coal sales volume dropped 12% from 13.1 million MT to 11.6 million MT. Domestic coal sales reached 6.6 million MT accounting for 57% of the total sales volume, while the balance pertains to coal exports. Average selling price rose by 18% due to higher global coal prices which tempered the drop in sales volume. On the other hand, strip ratio during the year increased to 12.0:1 from 9.5:1 due mainly to the ongoing rehabilitation of Panian mine. Excluding the rehabilitation, strip ratio in 2018 actually stood within normal range at 10.2:1.

POWER

Power generation from 2x300 MW of Sem-Calaca (3,282 GWh) and 2x150MW of Southwest Luzon Power Generation (1,368 GWh) totaled 4,650 GWh in 2018 compared to 5,202 GWh last year. The 11% drop was mainly due to the prolonged shutdown of Unit 1 of Southwest Luzon Power Generation. Consequently, total volume sold in 2018 stood at 4,621 GWh, 10% down from 5,159 GWh sold last year. Meanwhile, higher global coal prices pushed average selling price of Sem-Calaca up by 10% from last year. However, the expiration of higher-priced power supply agreement (PSA) of Southwest Luzon Power Generation have pulled down its average selling price by 11% in 2018.

PROFITABILITY

Consolidated net income after tax in 2018 reached P12.0 billion, 15% down from P14.2 billion last year. Net of eliminations, the coal segment generated a net income of P5.9 billion, while Sem-Calaca and Southwest Luzon Power Generation generated P4.5 billion and P1.6 billion, respectively. As a result, net income contribution to the Parent Company declined by 14% from P8.0 billion in 2017 to P6.8 billion in 2018. Excluding non-recurring items, SMPC's core income attributable to DMCI Holdings declined 8% from P8.1 billion to P7.4 billion.

For detailed information – refer to SMPC Information Statement filed with SEC and PSE.

DMCI HOMES

Net income contribution of wholly owned subsidiary, DMCI Project Developer's Inc. (PDI) amounted to P3.9 billion in 2018, a 9% rise from P3.6 billion the previous year. Excluding the gain on sale of undeveloped land of P0.7 billion, the Company contributed P3.2 billion net income, a 11% slip from last year.

Realized revenues for the period jumped by 3% from P19.9 billion to P20.6 billion in 2018. Following the percentage of completion method, revenues are recognized based on the progress of its project development and at least 15 percent of the contract price has been collected from the buyer. Below 15 percent collections are recognized under "Contract liabilities" account.

On the other hand, total costs (under cost of sales and operating expenses) grew at a faster pace from P15.7 billion to P17.1 billion in 2018. The 9% increase is attributed mainly to higher cost of construction materials and business taxes. The adoption of the new accounting standard, particularly on the recording of broker's commission, also increased cost of sales.

Sales and reservations surged 14% from P38.0 billion in 2017 to P43.4 billion this year buoyed by strong demand for residential condominium coming from new launches as well as existing projects.

During the year, the Company has launched new projects located in various areas of Metro Manila with total estimated sales value of P27.8 billion.

On the other hand, capex disbursements grew by 19% to P14.5 billion from P12.2 billion last year. Of the amount spent in 2018, 77% went to development cost and the rest to land and asset acquisition.

MAYNILAD

The Company's investment in the water business is recognized mainly through its equity investment in the partnership with Metro Pacific Investments Corporation (MPIC) and Marubeni Corporation of Japan, with the actual operations under Maynilad Water Services, Inc. (Maynilad).

Maynilad handles the water distribution and sewer services for the western side of Metro Manila and parts of Cavite.

During the year, billed volume grew by 3%, from 511.66 million cubic meters (mcm) to 527.15 mcm. The improvement in the billed volume was brought about by the increase in billed services through its continued expansion mostly in the southern areas of the concession, namely in Cavite, Muntinlupa, Las Piñas and Paranaque. Consequently, total billed services in 2018 stood at 1,407,503, a 3.6% growth from last year.

Average non-revenue water at district metered area (DMA) level improved from 32.26% in 2017 to 29.79% in 2018 as a result of the 0.6% marginal decrease in water supply coupled with higher billed volume growth during the year.

Maynilad's water and sewer service revenue rose by 7.3% to P21.7 billion from P20.2 billion last year driven by higher billed volume coupled with a favorable customer mix, inflation rate adjustment of 2.8% in January 2018 and the tariff adjustment of 2.7% in October 2018.

Cash operating expenses declined by 4.6% after savings in personnel cost coming from the redundancy and right-sizing program last year. Meanwhile, non-cash operating expenses rose by 14.7% primarily driven by increases in amortization of intangible assets which grew in line with Maynilad's continuing capital expenditure program.

As a result, Maynilad reported a net income of P7.3 billion in 2018, a 7% improvement from P6.8 billion last year.

After adjustments at the consortium company level, the Company's equity in net earnings reported a 7% growth from P1.6 billion in 2017 to P1.8 billion in 2018. Excluding the share in one-time loan refinancing cost in 2018 and one-time cost of the right-sizing program in 2017, equity in net earnings rose by 4% to P1.8 billion.

D.M. CONSUNJI, INC.

Earnings from construction business expanded by 16% from P1.0 billion in 2017 to P1.2 billion in 2018.

Construction revenue for the year improved by 12% from P13.1 billion to P14.6 billion in 2018. Higher accomplishment from ongoing building projects and new energy projects mainly accounted for the revenue growth during the period. Meanwhile, gross profit for the period jumped by 17% to P2.2 billion in 2018 due to realization of variation orders for projects nearing completion.

Order book (balance of work) at the end of December 2018 stood at P27.9 billion, 12% up from P24.8 billion at the close of 2017. Awarded projects during the year totaled P12.3 billion which includes Civil Works for Plant Expansion Project of JG Summit Petrochemical Corp., Metro Manila Skyway Stage 3 Nagtahan Rampway of Citra Central Expressway Corp., Pasay Trenchless Pipelaying of Maynilad, and various building projects including SM Mall of Asia Block 4 of SM Prime Holdings, Connor of Ortigas & Co., De La Salle College of St. Benilde Academic, Sports and Dormitory Buildings and The Estate Makati of ST 6747 Resources Corporation (a joint venture of SM Development Corporation and Federal Land).

DMCI POWER (SPUG)

An added growth area of the power segment is under DMCI Power Corporation (DPC), a wholly-owned subsidiary of DMCI Holdings, Inc. DPC provides off-grid power to missionary areas through long-term power supply agreements with local electric cooperatives.

As of December 31, 2018, the total installed rated capacity is 106.18MW. Out of the total, 34.69MW (12.40MW bunker-fired and 22.29MW diesel) is in Masbate, 52.24MW (9.90MW bunker-fired and 42.34MW diesel) in Palawan, 15.56MW bunker-fired plant in Oriental Mindoro and 3.69MW diesel-fired in Sultan Kudarat.

Sales volume reported in Masbate (110.92 GWh), Palawan (130.69 GWh) and Mindoro (66.27 GWh) totaled 307.89 GWh, a 25% growth from last year due mainly to higher power demand and improved load across all operating segments. On the other hand, average selling prices for the period increased by 21% from P10.84/kWh to P13.15/kWh due to its higher pass-through fuel component brought about by increasing fuel prices. As a result, total off-grid generation revenue rose by 50% to P4.1 billion from P2.7 billion last year. On the other hand, total costs (under cost of sales and operating expenses) went up by 55% to P3.5 billion also driven by higher fuel prices.

Consequently, net income contribution of the off-grid power segment in 2018 rose by 30% from P359 million in 2017 to P465 million in 2018.

DMCI MINING

The nickel and metals (non-coal) mining business is reported under DMCI Mining Corporation, a whollyowned subsidiary of DMCI Holdings, Inc.

DMCI Mining Corporation registered a modest growth of 4% in net income contribution from P113 million to P117 million in 2018.

Revenue rose by 60% to P1.2 billion in 2018 from P759 million in 2017 due to the 22% growth in nickel shipment of higher-grade ore. From 525 thousand wet metric tons (WMT), total shipments jumped to 643 WMT in 2018 mostly coming from Berong Nickel Corporation (BNC). Nickel ore shipments came from the existing stockpiles in response with the order to remove such from the Department of Environment and Natural Resources (DENR). Meanwhile, average ore grade improved from 1.51% in 2017 to 1.70% in 2018. As a result, composite average price increased to P1,883 per WMT in 2018 from P1,446 per WMT in 2017.

The segment's total depletion, depreciation and amortization amounted to P116 million in 2018, a 5% increase from P110 million in 2017 mainly coming from depreciation and depletion cost carried in shipped inventory. Meanwhile, total cash cost per WMT (under cost of sales and operating expenses) amounted to P1,250 per WMT in 2018 compared to P1,123 per WMT in 2017 due to higher cost of environmental activities as required by DENR.

BNC is allowed to resume mining operations by virtue of a DENR Resolution lifting its Suspension Order. Meanwhile, DENR has resolved to partially grant the Motion for Reconsideration filed by Zambales Diversified Metals Corporation (ZDMC). ZDMC has since then submitted and secured approval of its Action Plan for the DENR findings. Upon full accomplishment of its Action Plan, the resumption of ZDMC's mine operations shall be recommended and ordered by DENR.

Explanation of movement in consolidated income statement accounts:

Revenue

Consolidated revenue rose by 3% from P80.7 billion in 2017 to P82.8 billion in 2018. The higher accomplishment in the construction business, increasing demand in the off-grid power business, increase in real estate sales and higher nickel shipments more than offset the drop in SMPC during the year.

Cost of Sales and Services

Consolidated cost of sales and services grew at a faster pace than revenues at 12% from P46.2 billion in 2017 to P51.9 billion in 2018. The rise in cost is due mainly to higher cost of materials and the reclassification of broker's commission which was previously presented under operating expenses of the real estate business.

Gross Profit

Gross profit in 2018 amounted to P31.0 billion, 10% down from P34.5 billion last year due mainly to the prolonged shutdown of SLPGC Unit 1 and the higher cost of materials and reclassification of broker's commission of the real estate business.

Operating Expenses

Government royalties amounted to P3.6 billion in 2018, a 17% decline from P4.3 billion last year due to higher cash cost of the coal business during the year. Excluding government royalties, operating expenses actually dropped by 7% after reclassification of the commission expense of the real estate business.

Equity in Net Earnings

Equity in net earnings of associate improved by 8% as a result of higher income take up from Maynilad consortium.

Finance Costs

Consolidated finance costs grew by 30% due to new loan availments from coal and power businesses.

Finance Income

Consolidated finance income expanded by 76% due to higher financing income from real estate business and higher interest income from placements during the period.

Other Income-net

Other income rose by 58% due mainly to the gain on sale of undeveloped land of DMCI Homes during the period.

Provision for Income Tax

Lower taxable profits mainly from Sem-Calaca (Units 1 and 2) accounted for the 2% drop in consolidated provision for income tax (both current and deferred) for the year.

II. CONSOLIDATED FINANCIAL CONDITION

December 31, 2018 (Audited) vs December 31, 2017 (Audited)

The Company's financial condition for the period improved as consolidated total assets and total equity amounted to P182 billion and P97 billion, respectively as of December 31, 2018. This is an improvement of 6% and 4%, respectively.

Consolidated cash contracted by 39% from P25.3 billion in December 31, 2017 to P15.5 billion in December 31, 2018. The company generated a healthy cash flow from operations amounting to P18.1 billion but higher dividends and capital expenditures during the year reduced the ending cash balance as of year-end.

Total receivables including contract assets (current and non-current) increased by 12% from P29.6 billion to P33.2 billion mainly attributed to higher recognized revenues from the real estate business and the timing of collection of power receivables.

Consolidated inventories expanded by 29% from P34.7 billion to P44.7 billion coming mainly from higher coal inventory and spare parts inventory for coal and on-grid power businesses as well as land acquisitions of the real estate business.

Other current assets rose to P10.1 billion, a 22% increase due mainly to advances to suppliers for equipment and spare parts.

Investments in associates and joint ventures jumped by 6% to P14.2 billion due mainly to the equity in net earnings from Maynilad.

Property, plant and equipment stood at P57.1 billion, 2% up from P55.7 billion last year. The increase was attributed to capital expenditures in the coal and power businesses which were offset by the depreciation and depletion during the period.

Investment properties slipped by 19% due mainly to change in use of a property.

Deferred tax assets grew by 42% due mainly to unrealized profit that are taxable during the year but not yet recognized as accounting income.

Pension assets, pension liabilities and remeasurements on retirement plans (under equity) slipped by 10%, 15% and 10%, respectively, due mainly to changes in the discount rate used in the actuarial valuation for 2018.

Other noncurrent assets expanded by 235% due mainly to the noncurrent portion of the "costs to obtain contract" of the real estate business. Following the adoption of the new accounting standard, total sales commission to real estate agents are capitalized under "costs to obtain contract" with the related commission payable recorded under liabilities. The capitalized cost is amortized using percentage of completion (POC) method consistent with the real estate revenue recognition policy.

Accounts and other payables including income tax payable increased by 19% to P22.5 billion coming mainly from the current portion of commission payable to real estate agents.

Contract liabilities (current and non-current) in 2018 rose 7% from last year due mainly to billings in excess of total costs incurred and earnings recognized in the construction business.

Liabilities for purchased land declined by 10% mainly due to payments made during the year.

From P39.5 billion, total debt (under short-term and long-term debt) grew by 5% to P41.5 billion following loan availments of the coal and power businesses.

Deferred tax liabilities grew by 19% due mainly to the excess of book over tax income in real estate.

Other noncurrent liabilities jumped by 10% coming mainly from the noncurrent portion of the commission payable to real estate agents.

Treasury shares pertain to redemption cost during the year of the parent company's preferred shares.

Premium on acquisition of non-controlling interests increased by 37% which pertains to the buyback of Semirara shares in 2018.

Net accumulated unrealized gains on equity investments designated at FVOCI grew 115% due to the increase in fair market value of quoted securities during the year.

Consolidated retained earnings stood at P60.7 billion at the end of December 2018, 4% up from P58.3 billion after P14.5 billion of net income and payment of P12.7 billion Parent dividends.

Non-controlling interest rose by 7% as a result of the non-controlling share in the consolidated net income of Semirara.

III. KEY RESULT INDICATORS

The Company and its Subsidiaries (the "Group") use the following key result indicators to evaluate its performance:

- (k) Segment Revenues
- (l) Segment Net Income (after Non-controlling Interests)
- (m) Earnings Per Share
- (n) Return on Common Equity
- (o) Net Debt to Equity Ratio

SEGMENT REVENUES

	For the Year		Variance	
(in Php Millions)	2018	2017	Amount	%
SEMIRARA MINING AND POWER CORPORATION	P41,968	P43,944	(P1,976)	-4%
DMCI HOMES	20,572	19,904	668	3%
D.M. CONSUNJI, INC.	14,582	13,066	1,516	12%
DMCI POWER (SPUG)	4,079	2,713	1,366	50%
DMCI MINING	1,212	759	453	60%
PARENT & OTHERS	430	317	113	36%
TOTAL REVENUE	P82,843	P80,703	P2,140	3%

The initial indicator of the Company's gross business results is seen in the movements in the different business segment revenues. As illustrated above, revenue grew by 3% mainly driven by the higher accomplishments in the construction business, increasing demand in the off-grid power business, increase in real estate sales and higher shipments in the nickel mining business. The drop in Semirara's revenue was brought about by lower energy generation and fewer coal sales volume for the year.

NET INCOME AFTER NON-CONTROLLING INTERESTS

	For th	e Year	Varia	ance
(in Php Millions)	2018	2017	Amount	%
SEMIRARA MINING AND POWER CORPORATION	P7,447	P8,136	(P689)	-8%
DMCI HOMES	3,160	3,551	(391)	-11%
MAYNILAD	1,837	1,765	72	4%
D.M. CONSUNJI, INC.	1,212	1,043	169	16%
DMCI POWER (SPUG)	465	359	106	30%
DMCI MINING	117	113	4	4%
PARENT & OTHERS	237	79	158	200%
CORE NET INCOME	14,475	15,046	(571)	-4%
NON-RECURRING ITEMS	38	(281)	319	114%
REPORTED NET INCOME	P14,513	P14,765	(P252)	-2%

The consolidated net income (after non-controlling interest) of the Company have multiple drivers for growth from different business segments. The construction, real estate, off-grid power, water and nickel mining businesses delivered healthy returns but the weaker performance of the coal energy business tempered the consolidated net income for the year.

EARNINGS PER SHARE

Earnings per share (EPS) pertains to the company's income allocated to each outstanding share of common stock. It serves as an indicator of the company's profitability.

The Company's consolidated basic and diluted EPS was P1.09/share for the year ended December 31, 2018, a 2% drop from P1.11/share EPS year-on-year.

RETURN ON COMMON EQUITY

Return on common equity is defined as the amount of net income a company earns per book value of common shares. It is one of the common metrics used by investor to determine how effectively their capital is being reinvested. It is arrived at by dividing the net income share of the parent company over the average parent common equity. The Company's return on common equity stood at 19% and 20% for the year ended December 31, 2018 and 2017, respectively.

NET DEBT TO EQUITY RATIO

As a stockholder/investor, financial position and stability would be an important aspect. The Company tests its solvency and leverage exposure through the net debt to equity ratio. This test indicates the Company's ownership of creditors vs. owners/investors. Net debt to equity ratio is computed by dividing the interest-bearing loans net of cash and cash equivalents over total equity.

Total borrowings stood at P41.5 billion from P39.5 billion last year, which resulted to a net debt to equity ratio of 0.27:1 as of December 31, 2018 and 0.15:1 as of December 31, 2017.

FINANCIAL SOUNDNESS RATIOS

	December 31, 2018	December 31, 2017
Gross Margin	37%%	43%%
Net Profit Margin	24%	26%
Return on Assets	12%	13%
Return on Parent Equity	19%	20%
Current Ratio	212%	260%
Net Debt to Equity Ratio	27%	15%
Asset to Equity Ratio	188%	184%
Interest Coverage Ratio	12 times	14 times

PART II--OTHER INFORMATION

- 1. The Company's operation is a continuous process. It is not dependent on any cycle or season;
- 2. Economic and infrastructure developments in the country may affect construction business; Interest rate movements may affect the performance of the real estate industry; Mining activities are generally hinge on the commodities market. Businesses not affected by known cycle, trends or uncertainties are power and water.
- 3. On March 8, 2018, the BOD of the Parent Company has declared cash dividends amounting to P0.28 regular dividends per common share and P0.20 special cash dividends per common share in favor of the stockholders of record as of March 23, 2018 and was paid on April 6, 2018. On November 19, 2018, the BOD of the Parent Company has declared special cash dividends amounting to P0.48 per common share in favor of the stockholders of record as of December 5, 2018 and was paid on December 18, 2018.
- 4. There were no undisclosed material subsequent events and transferring of assets not in the normal course of business that have not been disclosed for the period that the company have knowledge of;

- 5. There are no material contingencies during the interim period; events that will trigger direct or contingent financial obligation that is material to the company, including any default or acceleration of an obligation has been disclosed in the notes to financial statements.
- 6. There are no material off-balance sheet transactions, arrangements, obligations (including contingent obligations), and other relationships of the company with unconsolidated entities or other persons created during the reporting period
- 7. Except for interest payments on loans, which the Company can fully service, the only significant commitment that would have a material impact on liquidity are construction guarantees. These are usually required from contractors in case of any damage / destruction to a completed project.
- 8. Any known trends or any known demands, commitments, events or uncertainties that will result in or that will have a material impact on the registrant's liquidity. None
- 9. The Group does not have any offering of rights, granting of stock options and corresponding plans thereof.
- 10. All necessary disclosures were made under SEC Form 17-C.

INFORMATION ON INDEPENDENT ACCOUNTANT AND OTHER RELATED MATTERS

a. The external auditors of the Company and its subsidiaries is the accounting firm Sycip, Gorres, Velayo and Co. (SGV & Co.). Pursuant to the General Requirements of SRC Rule 68, paragraph 3 (Qualifications and Reports of Independent Auditors), the Board of Directors of the Company, upon recommendation of its Audit Committee, approved the engagement of the services of SGV & Co. as external auditor and Ms. Dhonabee B. Seneres as the Partner-in-Charge starting 2018 audit period given the required audit partner rotation every five years.

The re-appointment of the external auditor SGV & Co. will be presented to the stockholders for their approval at the annual stockholders' meeting.

Representatives of SGV & Co. are expected to be present at the stockholders' meeting. They will have the opportunity to make a statement if they desire to do so and they are expected to be available to respond to appropriate questions.

b. The Company's Audit Committee reviews and discusses with management and the external auditor the annual audited financial statements, including discussion of material transactions with related parties, accounting policies, as well as the external auditor's written communications to the Committee and to management. It also reviews the external auditor's audit plans that increase the credibility and objectivity of the Company's financial reports and public disclosure.

The Company's Audit Committee reviews the external auditor's fee schedules and any related services proposals for Board approval.

External audit fees and services

Below are the External Audit Fees of the Company and its subsidiaries for two fiscal years:

	2020	2019
Audit and audit related fees	P18,152,900	P18,104,870
Non-audit	130,000	120,000

SGV & Co. was engaged by the Company to audit its annual financial statements in connection with the statutory and regulatory filings or engagements for the years ended 2019 and 2018. The audit-related fees include assurance and services that are reasonably related to the performance of the audit or review of the Company's financial statements pursuant to the regulatory requirements.

Tax fees

No tax consultancy services were secured from SGV & Co. for the past two years.

Non-audit fees

The non-audit fees for 2020 and 2019 pertain to the validation of stockholders' votes during the annual stockholders' meetings.

Changes in and disagreements with accountants on accounting and financial disclosure

The Company has engaged the services of SGV & Co. during the two most recent fiscal years. There were no disagreements with SGV & Co. on any matter of accounting principles or practices, financial statement disclosures, or auditing scope or procedure.

IV. BUSINESS AND GENERAL INFORMATION

DMCI Holdings, Inc. (the "Company") was incorporated on March 8, 1995 as a holding company to extract greater value from the engineering expertise and construction resources of D.M. Consunji, Inc., the pioneering contractor behind some of the biggest and most complex infrastructures in the Philippines. It was listed on the Philippine Stock Exchange on December 18, 1995.

In only a few years after incorporation, the Company has expanded its business organization to include five major subsidiaries, namely: **D.M. Consunji, Inc., DMCI Project Developers, Inc., Semirara Mining and Power Corporation, DMCI Power Corporation** and **DMCI Mining Corporation**. In addition, the Company has an indirect ownership in Maynilad Water Services, Inc. through a 27 percent stake in **Maynilad Water Holding Company, Inc.**, which owns 93 percent of the water concessionaire.

D. M. Consunji, Inc. (DMCI), a wholly owned subsidiary, is engaged in general construction services. It is also engaged in various construction component businesses such as the production and trading of concrete products and electrical and foundation works. Incorporated and founded in 1954, DMCI is currently one of the leading engineering and construction firms in the country. It operates in four key construction segments: building, energy, infrastructure, and utilities. Over the years, its pioneering methodologies and expertise have allowed it to complete high-rise buildings, toll roads, bridges, power plants and water facilities of varying scale and complexity. DMCI is at the forefront of building important and technically challenging structures that will improve lives, sustain communities and enable growth in the Philippines.

DMCI Project Developers, Inc. (PDI), a wholly owned subsidiary incorporated in 1995 initially as a housing division under DMCI. Subsequently in 1999, DMCI Homes was spun off to address the surge in demand for urban homes. Since then, the Company has made high-quality living available to average Filipino families through its innovative designs, proprietary technologies and cost-efficient methodologies. Its core products include residential condominium units with resort-inspired amenities in mid-rise and high-rise developments in Metro Manila and other key areas in Luzon, as well as in Cebu and Davao City.

Semirara Mining and Power Corporation (SMPC), was established in 1980 and is engaged in the exploration, mining, development and sales of coal resources on Semirara Island in Caluya, Antique. It is the largest coal producer in the country. In 1997, the Company purchased 40% interest in SMPC. Currently, SMPC is 56.65% owned by the Company. SMPC has two wholly owned subsidiaries, Sem-Calaca Power Corporation (2x300 MW) and Southwest Luzon Power Generation Corporation (2x150 MW). The two companies provide baseload power through bilateral contracts with distribution utilities. Excess generation is sold to the Wholesale Electricity Spot Market (WESM).

DMCI Power Corporation (DPC) is a wholly-owned subsidiary of the Company incorporated in 2006 and is engaged in the business of a generation company which designs, constructs, invest in, and operate power plants. DPC provides off-grid power to missionary areas through long-term power supply agreements with local electric cooperatives. It currently operates and maintains bunker-fired power plants and diesel generating sets in parts of Masbate, Oriental Mindoro and Palawan.

DMCI Mining Corporation (DMC) incorporated in 2007 to engage in ore and mineral mining and exploration. It has two nickel mining assets, namely Berong Nickel Corp (BNC) and Zambales Diversified Metals Corp (ZDMC). The former is located in Berong, Long Point, Moorsom and Ulugan, all in the province

of Palawan, while the latter is located in Acoje, Zambales. Both mining companies use open pit technique to extract nickel, chromite and iron laterite.

Maynilad Water Holding Company, Inc. (Maynilad) (formerly DMCI-MPIC Water Co.) is a consortium with Metro Pacific Investments Corporation and Marubeni Philippines Corp. which owns 93% equity at Maynilad Water Services, Inc. (MWSI). The Company's economic interest in MWSI decreased to 25% from 41%, after Marubeni acquired 20% of economic interest in Maynilad in February 2013.

Competition. – Among the publicly listed companies, DMCI Holdings, Inc. is the only holding company which has construction for its primary investment, its construction business is primarily conducted by wholly-owned subsidiary, D.M. Consunji, Inc. (DMCI), which has, for its competitors, numerous construction contracting companies, both local and foreign, currently operating in the country. It has been an acknowledged trend that the state of construction industry depends mainly on prevailing economic conditions. Thus, the currently strong economic growth explains the continued expansion in the construction industry. To optimize its resources and profitability, DMCI has been focusing on selected markets where construction demand has remained relatively strong, particularly, in more complex building structures and civil works. The Company's coal mining is the largest coal producer in the country. Competition is coming from imported coal. The real estate business, DMCI Homes, is well-positioned to capture the end-user market with much lower price for the same market with that of its competitor.

Dependence on a few customers. – Not applicable

Transactions with and/or dependence on related parties. - All transactions with related companies are done on market terms and arm's length basis. See Note 21 (Related Party Disclosures) of the Notes to the Consolidated Financial Statements.

Need for governmental approval of products and services. – Not applicable to DMCI Holdings, Inc. The operating subsidiaries and affiliate comply with all existing and applicable requirements to secure government approvals on its products/services.

Effect of existing or probable governmental regulations to the business. — Not applicable to DMCI Holdings, Inc. but only to its operating subsidiaries and affiliate. The operating subsidiaries and affiliate comply with all existing and applicable government regulations and secure all government approvals for its registered activities. For DMCI and PDI, it is required under Philippine laws to secure construction permits and environmental clearances from appropriate government agencies prior to actually undertaking each project. Meanwhile, SMPC and DMC are required under Philippine laws to secure mining and exploration permits, as well as environmental clearances from appropriate government agencies for its continuing operations. The power businesses under SMPC and DPC, on the other hand, is required to comply with the provisions of the Electric Power Industry Reform Act (EPIRA) that was passed in June 2001. For Maynilad, any tariff rate adjustments require the approval of the Metropolitan Waterworks and Sewerage System (MWSS) and regulatory office.

Estimate of amount spent for research and development activities. Research and development activities of DMCI Holdings, Inc. and its subsidiaries are done on a per project basis. DMCI Holdings, Inc. and its subsidiaries do not allocate fixed percentages or specific amounts as the costs of research and development varies depending on the nature of the project.

Costs and effects of compliance with environmental laws. - Not directly applicable to DMCI Holdings, Inc., but only to its operating subsidiaries. Costs vary depending on the size and nature of a construction project for the construction and real estate businesses. SMPC and DMC must comply with the environmental standards in accordance to their respective Environmental Compliance Certificate (ECC). Meanwhile, the power businesses are required to be compliant with certain environmental laws such as the Clean Air Act (RA 9275). For Maynilad, wastewater facilities are required to be maintained in compliance with environmental standards set primarily by the Department of Environment and Natural Resources (DENR) regarding effluent quality. DMCI Holdings, Inc. and its subsidiaries has made continuous efforts to meet and exceed all statutory and regulatory standards.

Total number of employees and number of full-time employees.

Total No. of Employees (full-time employees) 12

V. DIRECTORS AND EXECUTIVE OFFICERS

Identify Directors, Including Independent Directors, and Executive Officers

Name	Position	Age	Citizenship
Isidro A. Consunji	Chairman of the Board President/Chief Executive Officer	72	Filipino
Cesar A. Buenaventura	Vice-Chairman of the Board	91	Filipino
Herbert M. Consunji	Director/Executive Vice President & Chief Finance Officer/Chief Compliance Officer/Chief Risk Officer	68	Filipino
Ma. Edwina C. Laperal	Director/ Treasurer	59	Filipino
Maria Cristina C. Gotianun	Director/ Assistant Treasurer	66	Filipino
Luz Consuelo A. Consunji	Director	67	Filipino
Jorge A. Consunji	Director	69	Filipino
Antonio Jose U. Periquet	Director (Independent)	59	Filipino
Honorio O. Reyes-Lao	Director (Independent)	76	Filipino
Noel A. Laman	Corporate Secretary	81	Filipino
Ma. Pilar P. Gutierrez	Asst. Corporate Secretary	44	Filipino
Cherubim O. Mojica	Vice President & Corporate Communications Head	43	Filipino

V.1 REGULAR DIRECTORS

Isidro A. Consunji — is 72 years old; has served the Corporation as a regular director for twenty five (26) years since March 1995; is a regular Director of the following: (Listed) Semirara Mining and Power Corp. and Atlas Consolidated Mining and Development Corp.; (Non-listed) D. M. Consunji, Inc., DMCI Project Developers, Inc., DMCI Mining Corp., DMCI Power Corp., DMCI Masbate Corp., Maynilad Water Holdings, Co. Inc., Maynilad Water Services, Inc., Sem-Calaca Power Corp., Southwest Luzon Power Generation Corp., Sem-Calaca Res Corp., Sem-Cal Industrial Park Developers, Inc., Semirara Claystone, Inc., Dacon Corp., DFC Holdings, Inc., Beta Electric Corp. and Crown Equities, Inc., Wire Rope Corporation of the Philippines, Philippine Overseas Construction Board (Chairman), Construction Industry Authority of the Phils. Education. Bachelor of Science in Engineering (University of the Philippines), Master of Business Economics (Center for Research and Communication), Master of Business Management (Asian Institute of Management), Advanced Management (IESE School, Barcelona, Spain). Civic Affiliations. Philippine Overseas Construction Board, Chairman, Construction Industry Authority of the Philippines, Board Member, Philippine Constructors Association, Past President, Philippine Chamber of Coal Mines, Past President, Asian Institute of Management Alumni Association, Member, UP Alumni Engineers, Member, UP Aces Alumni Association, Member.

Cesar A. Buenaventura — is 91 years old; has served the Corporation as a regular director for twenty six (26) years since March 1995; is a regular/independent Director of the following: (Listed) Semirara Mining and Power Corp., iPeople Inc. (Independent Director), Petroenergy Resources Corp., Concepcion Industrial Corp (Independent Director); Pilipinas Shell Petroleum Corp. (Independent Director); International Container Terminal Services, Inc. (Independent Director); (Non-listed) D.M. Consunji, Inc., Mitsubishi-Hitachi Power Systems Phils, Inc. (Chairman) Education. Bachelor of Science in Civil Engineering (University of the Philippines), Masters Degree in Civil Engineering, Major in Structures (Lehigh University, Bethlehem, Pennsylvania). Civic Affiliations. Pilipinas Shell Foundation, Founding Member, Makati Business Club, Board of Trustee University of the Philippines, Former Board of Regents, Asian Institute of Management, Former Board of Trustee, Benigno Aquino Foundation, Past President, Trustee of Bloomberry Cultural Foundation, Trustee of ICTSI Foundation Inc.; Special Recognition. Honorary Officer, Order of the British Empire (OBE) by Her Majesty Queen Elizabeth II; MAP Management Man of the Year 1985; One of the top 100 graduates of the University of the Philippines College of Engineering in its 100-year History

Herbert M. Consunji – is 68 years old; has served the Corporation as a regular director for twenty six (26) years since March 1995; is a regular Director of the following: (*Listed*) Semirara Mining and Power Corporation; (*Non-listed*) D.M. Consunji, Inc., Subic Water and Sewerage Company, Inc., DMCI Mining Corp., Sem-Calaca Res Corporation, DMCI Power Corp., Sem-Calaca Power Corp., Southwest Luzon Power Generation Corp., Sem-Cal Industrial Park Developers, Inc. *Education*. Top Management Program, Asian Institute of Management; Bachelor of Science in Commerce, Major in Accounting (De La Salle University), Certified Public Accountant (CPA). *Civic Affiliations*. Philippine Institute of Certified Public Accountants, *Member*; Financial Executives Institute of the Phils., *Member*; Shareholders' Association of the Phils., *Member*; Management Association of the Philippines, Member.

Jorge A. Consunji — is 69 years old; has served the Corporation as a regular director for twenty six (26) years since March 1995; is a regular Director of the following: (Listed) Semirara Mining and Power Corp.; (Non-listed) D.M. Consunji Inc., DMCI Project Developers, Inc., DMCI Mining Corp., DMCI Power Corp., DMCI Masbate Corp., Sem-Calaca Power Corp., Southwest Luzon Power Generation Corp., DMCI Concepcion Power Corp., Maynilad Water Holdings, Co. Inc., Maynilad Water Services, Inc., Dacon Corp., DFC Holdings, Inc., Beta Electric Corporation, Wire Rope Corporation of the Phils., Private Infra Dev Corp., Manila Herbal Corporation, Sirawai Plywood & Lumber Co., M&S Company, Inc. Education. Bachelor of Science in Industrial Engineering (De La Salle University); Attended the Advanced Management Program Seminar at the University of Asia and the Pacific and Top Management Program at the Asian Institute of Management. Civic Affiliations. Construction Industry Authority of the Phils, Board Member, Asean Constructors Federation, Former Chairman, Phil. Constructors Association, Past President/Chairman, Phil. Contractors Accreditation Board, Former Chairman, Association of Carriers & Equipment Lessors, Past President.

Ma. Edwina C. Laperal - is 59 years old; has served the Corporation as a regular director from March 1995 to July 2006 (11 years and 4 months) and from July 2008 to present (13 years); is a regular Director of the following: (Listed) Semirara Mining and Power Corporation; (Non-listed) D.M. Consunji, Inc., DMCI Project Developers, Inc., Dacon Corporation, DMCI Urban Property Developers, Inc, Sem-Calaca Power Corp., DFC Holdings, Inc. Education. BS Architecture (University of the Philippines), Masters in Business Administration (University of the Philippines). Civic Affiliations. UP College of Architecture Alumni Foundation Inc., Member; United Architects of the Philippines, Member; Guild of Real Estate Entrepreneurs And Professionals (GREENPRO) formerly Society of Industrial-Residential-Commercial Realty Organizations, Member; Institute of Corporate Directors, Fellow.

Luz Consuelo A. Consunji – is 67 years old; has served the Corporation as a regular director for five (5) years since 2016. She is a regular director of the following: *(Listed)* Semirara Mining and Power Corporation; *(Non-listed)* South Davao Development Corp., Dacon Corp. and Zanorte Palm-Rubber Plantation, Inc.; *Education*. Bachelor's Degree in Commerce, Major in Management (Assumption College), Master's in Business Economics (University of Asia and the Pacific). *Civic Affiliations*. Mary Mother of the Poor Foundation, Treasurer (May 2012-July 2014), Missionaries of Mary Mother of the Poor, Treasurer (May 2012 – present).

Maria Cristina C. Gotianun is 66 years old; has served the Corporation as a regular director for two years since 2019 and as Assistant Treasurer for twenty six (26) years. She is a regular director the following positions: (Listed) Semirara Mining and Power Corporation; (Non-listed) Dacon Corporation, D.M. Consunji, Inc., DMCI Power Corporation, Sem-Calaca Power Corp., Southwest Luzon Power Generation Corp., Sirawan Food Corporation, Sem-Cal Industrial Park Development Corp., St. Raphael Power Generation Corp., Semirara-Energy Utilities, Inc., Semirara Claystone, Inc., Sem Calaca Res Corp. Education. Bachelor of Science in Business Economics (University of the Philippines), Major in Spanish Instituto de Cultura Hispanica, Madrid, Spain; Special Studies in Top Management Program, AIM ACCEED; and Strategic Business Economics Progam, University of Asia & the Pacific. Civic Affiliations. Institute of Corporate Directors, Fellow.

INDEPENDENT DIRECTORS

Honorio O. Reyes-Lao - is 76 years old; has served the Corporation as an Independent Director for ten (10) years 2009. Pursuant to SEC Memorandum Circular No. 4-2017, an independent director shall serve for a maximum cumulative term of nine (9) years, and that the reckoning of the cumulative nine-year term is from the year 2012. Pursuant to the said SEC circular, Mr. Lao is deemed to have been an independent director of the Company for eight (8) years since 2012. Mr. Lao is also an independent director of Semirara Mining and Power Corporation and a director of Philippine Business Bank (Listed); (Non-Listed) DMCI Project Developers, Inc. (independent director from 2016-present), Southwest Luzon Power Generation Corp. (2017-present), Sem-Calaca Power Corp. (2017-present), Gold Venture Lease and Management Services Inc. (2008-2009), First Sovereign Asset Management Corporation (2004-2006, CBC Forex Corporation (1998-2002), CBC Insurance Brokers, Inc. (1998-2004), CBC Properties and Computers Center, Inc. (1993-2006); Education. Bachelor of Arts, Major in Economics (De La Salle University), Bachelor of Science in Commerce, Major in Accounting (De La Salle University), Masters Degree in Business Management (Asian Institute of Management); Civic Affiliations. Institute of Corporate Directors, Fellow, Rotary Club of Makati West, Member/Treasurer, Makati Chamber of Commerce and Industries, Past President.

Antonio Jose U. Periquet - is 59 years old; Mr. Periquet has been an Independent Director of the company since August 2010. Pursuant to SEC Memorandum Circular No. 4-2017, an independent director shall serve for a maximum cumulative term of nine (9) years, and that the reckoning of the cumulative nine-year term is from the year 2012. Pursuant to the said SEC circular, Mr. Periquet is deemed to have been an independent director of the Company for eight (8) years since 2012. Mr. Periquet is also a director of the following: (Listed) ABS-CBN Corporation, Ayala Corporation, Bank of the Philippine Islands, The Max's Group of Companies, Philippine Seven Corporation, Inc. Semirara Mining and Power Corporation; (Non-listed) Albizia ASEAN Tenggara Fund, Campden Hill Group, Inc. (Chairman), Campden Hill Advisors, Inc., Pacific Main Properties and Holdings (Chairman), Lyceum of the Philippines University, BPI Capital Corporation, BPI Family Savings Bank, Inc., BPI Asset Management and Trust Corporation (Chairman), The Straits Wine Company, Inc.; Education. Mr. Periquet is a graduate of the Ateneo de Manila University (AB Economics). He also holds an MSc in Economics from Oxford University and an MBA from the University of Virginia. Civic Affiliations. Global Advisory Council, Darden Graduate School of Business Administration, University of Virginia, Member; Finance and Budget Committee of the Board, Ateneo de Manila University, Member; Finance Committee, Philippine Jesuit Provincial, Member.

VI. MARKET PRICE OF AND DIVIDENDS ON REGISTRANT'S COMMON EQUITY AND RELATED STOCKHOLDER MATTERS

1. Market Information

Both common and preferred shares of DMCI Holdings, Inc. are traded on the Philippine Stock Exchange.

The high and low sales prices of the Company's equity at the Philippine Stock Exchange for each quarter of the last two fiscal years and the <u>first quarter of 2021</u> are set forth below.

Common Share Prices

		High	Low
2019	First Quarter	13.00	11.08
	Second Quarter	12.42	9.71
	Third Quarter	10.74	8.31
	Fourth Quarter	9.10	4.95
2020	First Quarter	7.16	3.10
	Second Quarter	4.77	3.74
	Third Quarter	4.28	3.40
	Fourth Quarter	6.24	3.98
2021	First Quarter	5.75	5.40

Preferred Share Prices

		High	Low
2019	First Quarter	_	_
	Second Quarter	_	_
	Third Quarter	_	_
	Fourth Quarter	_	_
2020	First Quarter	_	_
	Second Quarter	_	_
	Third Quarter	_	_
	Fourth Quarter	_	_
2021	First Quarter	_	_

Price information as of the latest practicable trading date: As of **April 7, 2021**:

	High	Low	Close	Volume
Common Shares	5.76	5.63	5.75	7.2 million
Preferred Shares	-	_	_	_

If the information called for by the aforementioned paragraph is being presented in a registration statement relating to a class of common equity for which at the time of filing there is no established public trading market in the Philippines, indicate the amounts of common equity — **Not applicable**

2. Holders

As of **March 31, 2021** the Company had a total of 719 shareholders of which 708 were holders of a total of 13,277,470,000 common shares and 11 were holders of a total of 960 preferred shares. The following table sets forth the list of the Top 20 common shareholders of the Corporation as of February 28, 2021 indicating the number of shares held by each and the percentage to the total outstanding shares.

	NAME	No. Of Shares	PERCENTAGE
1.	DACON CORPORATION	6,621,561,069	49.87%
2.	PCD NOMINEE CORPORATION (FILIPINO)	3,127,845,343	23.56%
3.	DFC HOLDINGS, INC.	2,379,799,910	17.92%
4.	PCD NOMINEE CORPORATION (FOREIGN)	646,676,705	4.87%
5.	BERIT HOLDINGS CORPORATION	117,573,568	0.89%
6.	AUGUSTA HOLDINGS, INC.	108,297,072	0.82%
7.	DMCI RETIREMENT PLAN	99,900,000	0.75%
8.	SZE KOU FOR SZW WING WAH ERIC	21,002,000	0.16%
9.	MERU HOLDINGS, INC.	18,689,266	0.14%
10.	CHECKLINK HOLDINGS, INC.	17,043,377	0.13%
11.	GREAT TIMES HOLDINGS CORP.	15,803,015	0.12%
12.	DMCI RETIREMENT FUND	13,000,000	0.10%
13.	ARTREGARD HOLDINGS, INC.	6,580,776	0.05%
14.	F. YAP SECURITIES INC.	6,500,000	0.05%
15.	JOSEFA CONSUNJI REYES	5,650,000	0.04%
16.	DAVEPRIME HOLDINGS, INC.	4,634,817	0.03%
17.	WINDERMERE HOLDINGS, INC.	2,905,715	0.02%
18.	DA VEPRIME HOLDINGS INC.	2,852,560	0.02%
19.	MA. EDWINA/MIGUEL DAVID C. LAPERAL	2,750,000	0.02%
20.	YNTALCO REALTY DEVT. CORPORATION	2,500,000	0.02%
тот	AL	13,221,565,193	99.58%

3. Dividends

Set forth below are cash dividends declared on each class of its common equity by the Company for the two most recent fiscal years and any subsequent interim period for which financial statements are required to be presented by SRC Rule 68:

(1) On April 10, 2019, the BOD of the Parent Company has declared cash dividends amounting to P0.28 regular dividends per common share and P0.20 special cash dividends per common share for a

- total of P6.37 billion in favor of the stockholders of record as of April 29, 2019 and was paid on May 10, 2019.
- (2) On March 5, 2020, the BOD of the Parent Company has declared cash dividends amounting to P0.23 regular dividends per common share and P0.25 special cash dividends per common share for a total of P6.37 billion in favor of the stockholders of record as of March 23, 2020 and was paid on April 3, 2020.

There are no contractual or other restrictions on the Company's ability to pay dividends. However, the ability of the Company to pay dividends will depend upon the amount of distributions, if any, received from the Company's operating subsidiaries and joint venture investments and the availability of unrestricted retained earnings. The Company's operating subsidiaries however are sometimes restricted on the declaration and payment of dividends, as limited by negative covenants entered into by the operating subsidiaries with outside parties.

4. Recent Sales of Unregistered or Exempt Securities Including Recent Issuance of Securities Constituting an Exempt Transaction - **NONE**

VII. DISCUSSION ON COMPLIANCE WITH LEADING PRACTICE ON CORPORATE GOVERNANCE

- 1. The Company amended its Manual on Corporate Governance and Board Charter on August 13, 2018.
- 2. The Independent Directors of the Company have submitted their Certificate of Qualifications as required by Securities and Exchange Commission in the promotion of meaningful compliance with Section 38 of the Securities Regulation Code (SRC);
- 3. The Corporation has adapted the following policies to adhere with the best practices of Corporate Governance Alternative Dispute Resolution, Anti-Corruption and Bribery, Board Diversity, Climate Change Policy, Community Interaction, Compensation and Remuneration Policy, Company Rewards and Compensation Program for Employees, Conflict of Interest, Corporate Disclosures Policies and Procedures, Customer Welfare, Data Privacy Manual, Dividend Policy, Environmentally Friendly Value Chain, Enterprise Risk Management, Executive Succession, Health, Safety and General Welfare, Insider Trading (revised), Investor Relations Policy, Nomination and Election, Onboarding Program for First-time Directors, Material Related Party Transactions (revised), Safeguarding Creditors Rights, Supplier and Contractor, Training Policy for Directors, and Whistle Blower Policy. Likewise, the Board developed its Charter in accordance with the Corporation Code, Manual on Corporate Governance and other applicable laws.
- 4. The Board also created the following committees: Audit & Related Party Transaction, Corporate Governance (with functions of the nomination & election and the compensation & remuneration), and Board Risk Oversight. The Board likewise established the Executive Committee (ExCom) composed of five members to be elected by the Board from among its members. The Presidents and Chief Executive Officers of the Corporation's subsidiaries were appointed by the Board as ex-officio members of the Excom.
- 5. The Board reviewed the Corporation's Vision, Mission, Corporate Strategy and Corporate Values.

- 6. The Corporation has set up all committees set forth under the Manual of Corporate Governance to adhere with the rules governing the Manual.
- 7. The Corporation has developed a corporate website (www.dmciholdings.com) wherein corporate information and updates, disclosures, and financial information are being uploaded for investors' and shareholders' information.
- 8. There are no major deviations from the adopted Manual on Corporate Governance

VIII. UPON THE WRITTEN REQUEST OF A STOCKHOLDER, THE CORPORATION WIll PROVIDE, WITHOUT CHARGE, A COPY OF THE CORPORATION'S ANNUAL REPORT IN SEC FORM 17-A DULY FILED WITH THE SECURITIES AND EXCHANGE COMMISSION. THE STOCKHOLDER MAY BE CHARGED A REASONABLE COST FOR PHOTOCOPYING THE EXHIBITS.

CERTIFICATION OF INDEPENDENT DIRECTORS

- I, **ANTONIO JOSE U. PERIQUET**, Filipino, of legal age and with office address at 2805 Three Salcedo Place, Tordesillas St., Salcedo Village, Makati City, after having been duly sworn to in accordance with law do hereby declare that:
 - I was elected as independent director of DMCI HOLDINGS, INC. (the "Corporation") at the annual stockholders' meeting held on July 14, 2020, and I have been its independent director since 2010.
 - 2. I am affiliated with the following companies or organizations:

Company/Organization	Position/Relationship	Period of Service
Listed		
ABS-CBN Corporation	Independent Director	2013 – present
Ayala Corporation	Independent Director	2010 – present
Bank of the Philippine Islands	Independent Director	2012 – present
Max's Group Inc.,	Independent Director	2014 – present
Philippine Seven Corporation	Independent Director	2010 – present
Semirara Mining and Power Corporation	Independent Director	2019 – present
Non-listed		
BPI Asset Management and Trust	Chairman	2017 – present
Corporation		
Campden Hill Advisors, Inc.	Chairman	2014 – present
Campden Hill Group, Inc.	Chairman	2012 – present
Pacific Main Properties and Holdings	Chairman	1999 – present
BPI Capital Corp.	Independent Director	2010 – present
BPI Family Savings Bank, Inc.	Independent Director	2012 – present
Lyceum of the Philippines University	Trustee	2010 – present
Albizia ASEAN Tenggara Fund	Independent Director	2015 - present
The Straits Wine Company, Inc.	Director	2009 – present

- 3. I possess all the qualifications and none of the disqualifications to serve as an Independent Director of **DMCI HOLDINGS**, **INC.**, as provided for in Section 38 of the Securities Regulation Code, its Implementing Rules and Regulations and other SEC issuances.
- 4. I am related to the following subsidiaries of DMCI Holdings, Inc.

Name of Subsidiary	Position
Semirara Mining and Power Corporation (listed)	Independent Director since August 9, 2019

- 5. To the best of my knowledge, I am not the subject of any pending criminal or administrative investigation or proceeding.
- 6. I am not an officer or director of any government agency.

- 7. I shall faithfully and diligently comply with my duties and responsibilities as independent director under the Securities Regulation Code and it Implementing Rules and Regulations, Code of Corporate Governance and other SEC issuances.
- 8. I shall inform the Corporate Secretary of **DMCI HOLDINGS, INC**. of any changes in the abovementioned information within five days from its occurrence.

Done this 16th of March 2021 at Makati City.

ANTONIO JOSE U PERIQUET

Affiant

17 MAR 2021

SUBSCRIBED AND SWORN to before me this

_day of ____

MAKATI CITY , affiant personally appeared before me and exhibited to me his/her Passport No. P6023226A issued at DFA Manila on February 11, 2018.

Page No. 97 Book No. 178

Series of 2021

ATTY RAYMOND A. RAMOS COMMISSION NO M-239

NOTARY PUBLIC FOR MAKATI CITY UNTIL JUNE 30, 2021 per B.M. No. 3795

11 KALAYAAN AVENUE EXTENSION BARANGAY WEST REMBO, MAKAPI CITY SC Roll No. 62179/04-26-2013

IBP NO. 137312/01-04-2021/Plasig City PTR NO. MKT 8531022/01-04-2021/Makati City MCHE CHMERICARE NO. VI-0007878/04-00-2018

CERTIFICATION OF INDEPENDENT DIRECTOR

- I, **HONORIO O. REYES-LAO**, Filipino, of legal age and with office address at the 3/F Dacon Bldg. 2281 Chino Roces Avenue, Makati City, after having been duly sworn to in accordance with law do hereby declare that:
 - I was elected as independent director of DMCI HOLDINGS, INC. (the "Corporation") at the annual stockholders' meeting held on July 14, 2020, and I have been its independent director since 2009.
 - 2. I am affiliated with the following companies or organizations:

Company/Organization	Position/Relationship	Period of Service	
Listed			
Philippine Business Bank	Director	2010 – present	
Semirara Mining and Power Corporation	Independent Director	May 2017 - present	
Non-listed			
DMCI Project Developers, Inc.	Independent Director	July 2016 – present	
Space2Place, Inc.	Chairman/Director	2014 – present	
Southwest Luzon Power Generation Corp.	Independent Director	2017 – present	
Sem-Calaca Power Corporation	Independent Director	2017 – present	
Gold Venture Lease and Management Services	Director & President	2008-2009	
Inc.			
Antel Group of Companies	Business Consultant	2007-2009	
East West Banking Corporation	Senior Management	2005 2006	
Last West Banking Corporation	Consultant	2005-2006	
China Banking Corporation	Various positions	1970-2004	
First Sovereign Asset Management	Director	2004-2006	
Corporation			
CBC Forex Corporation	Director	1998-2002	
CBC Insurance Brokers, Inc	Director	1998-2004	
CBC Properties and Computers Center, Inc.	Director	1993-2006	

- I possess all the qualifications and none of the disqualifications to serve as an Independent Director of DMCI HOLDINGS, INC., as provided for in Section 38 of the Securities Regulation Code, its Implementing Rules and Regulations and other SEC issuances.
- 4. I am related to the following subsidiaries of DMCI Holdings, Inc.

Name of Subsidiary	Position
DMCI Project Developers, Inc.	Independent Director since July 1, 2016
Semirara Mining and Power Corporation (listed)	Independent Director since May 2, 2017

- 5. To the best of my knowledge, I am not the subject of any pending criminal or administrative investigation or proceeding.
- 6. I am not an officer or director of any government agency.
- I shall faithfully and diligently comply with my duties and responsibilities as independent director under the Securities Regulation Code and its Implementing Rules and Regulations, Code of Corporate Governance and other SEC issuances.
- I shall inform the corporate secretary of **DMCI HOLDINGS**, **INC**. of any changes in the abovementioned information within five days from its occurrence.

Done this 16th day of March 2021 at Makati City.

HONORIO O. REYES-LAO

Affiant

SUBSCRIBED AND SWORN to before me this __

17 MAR 2021

at ____MAKATI CITY

, affiant personally appeared before me and exhibited to me

his/her Passport No. P7056023A issued at DFA NCR NORTH EAST on May 5, 2018.

Doc. No. 452

Page No. <u>92</u> Book No. <u>1</u>58

Series of 2021

ATTY RAYMOND A. RAMOS

NOT ARY PUBLIC FOR MAKATI CITY UNT L JUNE 30, 2021 per B.M. No. 3795

11 KALAYAAN AVENUE EXTENSION BARANGAY WEST REMBO, MAKATI CITY

SC Roll No. 62179/04-26-2013 IBP NO. 137312/01-04-2021/Pasig City

PTR NU. MKT 8531022/01-04-2021/Makuti City MCLE Compliance No. VI-0007878/04-9p-2018

REPUBLIC OF THE PHILIPPINES) MAKATI CITY) ss

CERTIFICATION

I, **HERBERT M. CONSUNJI**, of legal age, Filipino, and with business address at the 3rd Floor, Dacon Building, 2281 Don Chino Roces Avenue, Makati City, after having been duly sworn in accordance with law, depose and say that:

- 1. I am the Executive Vice President, Chief Finance Officer and Chief Compliance Officer of **DMCI HOLDINGS**, **INC.**, a corporation organized and existing under the laws of the Philippines (the "Corporation");
- 2. In connection with the Annual Stockholders' Meeting of the Corporation scheduled on May 18, 2021, 9:30 A.M. via remote communication, I hereby certify that except for Mr. Isidro A. Consunji, none of the Corporation's directors and officers is connected with any government agencies or its instrumentalities;
- 3. Mr. Isidro A. Consunji is currently a board member of the Construction Industry Authority of the Philippines ("CIAP") and Chairman of the Philippine Overseas Construction Board ("POCB"). The CIAP and the POCB have confirmed that they consent to Mr. Isidro A. Consunji's nomination as director of the Corporation, considering that Mr. Consunji was already a director of the Corporation when he was appointed to the CIAP and POCB.
- 4. I am executing this Certification in compliance with the requirements of the Securities and Exchange Commission.

HERBERT M. CONSUNJI
Chief Compliance Officer

SUBSCRIBED AND SWORN to before me this <u>2 3 MAR 2021</u> at Makati City, affiant exhibiting to me his passport no. P9195543A issued on October 17, 2018 at DFA NCR East.

Doc. No. <u>78</u>; Page No. <u>78</u>; Book No. <u>11</u>9;

Series of 2021.

RAYMOND A. RAMOS

COMMISSION NO M-239
NOTARY PUBLIC FOR MAKATI CITY
UNTIL JUNE 30, 2021 per B.M. No. 3795

11 KALAYAAN AVENUE EXTENSION. BARANGAY WEST REMBO, MAKATI CITY SC Roll No. 62179/04-26-2013

[RP NO. 137312/01-04-2021/Pasig City PTR NO. MKT 8531022/01-04-2021/Makati City MCLE Compliance No. VI-0007878/04-06-2018

OUTSTANDING BALANCES FOR A SPECIFIC COMPANY

Company Code - DMC000000000 DMCI HOLDINGS, INC.

Business Date: March 31, 2021

Business Date: March 31, 2021	HOLDINGS
BPNAME	HOLDINGS
UPCC SECURITIES CORP.	2,215,500 14,572,335
A & A SECURITIES, INC.	
ABACUS SECURITIES CORPORATION	56,800,299
PHILSTOCKS FINANCIAL INC	17,461,711
A. T. DE CASTRO SECURITIES CORP.	2,653,110
ALL ASIA SECURITIES MANAGEMENT CORP.	3,500
ALPHA SECURITIES CORP.	1,573,500
BA SECURITIES, INC.	280,500
AP SECURITIES INCORPORATED	5,114,030
ANSALDO, GODINEZ & CO., INC.	12,845,100
AB CAPITAL SECURITIES, INC.	25,106,016
SARANGANI SECURITIES, INC.	346,700
SB EQUITIES,INC.	22,417,490
ASIA PACIFIC CAPITAL EQUITIES & SECURITIES CORP.	53,600
ASIASEC EQUITIES, INC.	27,515,200
ASTRA SECURITIES CORPORATION	1,963,350
CHINA BANK SECURITIES CORPORATION	4,049,100
BELSON SECURITIES, INC.	4,781,950
BENJAMIN CO CA & CO., INC.	218,300
B. H. CHUA SECURITIES CORPORATION	1,428,800
JAKA SECURITIES CORP.	691,000
BPI SECURITIES CORPORATION	57,502,652
CAMPOS, LANUZA & COMPANY, INC.	1,520,100
SINCERE SECURITIES CORPORATION	108,650
CENTURY SECURITIES CORPORATION	40,000
CTS GLOBAL EQUITY GROUP, INC.	2,518,430
TRITON SECURITIES CORP.	6,206,650
IGC SECURITIES INC.	5,371,050
CUALOPING SECURITIES CORPORATION	1,504,300
DBP-DAIWA CAPITAL MARKETS PHILPPINES, INC.	254,800
DAVID GO SECURITIES CORP.	5,523,500
DIVERSIFIED SECURITIES, INC.	1,683,110
E. CHUA CHIACO SECURITIES, INC.	3,242,950
EQUITABLE SECURITES (PHILS.) INC.	6,000
EAST WEST CAPITAL CORPORATION	1,102,000
EASTERN SECURITIES DEVELOPMENT CORPORATION	4,187,311
EQUITIWORLD SECURITIES, INC.	337,500
EVERGREEN STOCK BROKERAGE & SEC., INC.	10,067,200
FIRST ORIENT SECURITIES, INC.	503,400
FIRST INTEGRATED CAPITAL SECURITIES, INC.	2,159,450
F. YAP SECURITIES, INC.	5,872,050
AURORA SECURITIES, INC.	955,400
GLOBALINKS SECURITIES & STOCKS, INC.	37,372,125
JSG SECURITIES, INC.	108,000
GOLDSTAR SECURITIES, INC.	9,850,500
GUILD SECURITIES, INC.	877,700
HDI SECURITIES, INC.	4,053,398
H. E. BENNETT SECURITIES, INC.	1,417,500
HK SECURITIES, INC.	5,000
I. ACKERMAN & CO., INC.	148,000
I. B. GIMENEZ SECURITIES, INC.	679,600

BPNAME	HOLDINGS
INVESTORS SECURITIES, INC,	5,537,850
IMPERIAL, DE GUZMAN, ABALOS & CO., INC.	872,500
INTRA-INVEST SECURITIES, INC.	1,976,500
J.M. BARCELON & CO., INC.	104,600
VALUE QUEST SECURITIES CORPORATION	13,823,600
STRATEGIC EQUITIES CORP.	8,090,500
LARRGO SECURITIES CO., INC.	3,447,050
LOPEZ, LOCSIN, LEDESMA & CO., INC.	54,700
LUCKY SECURITIES, INC.	15,075,400
LUYS SECURITIES COMPANY, INC.	669,500
MANDARIN SECURITIES CORPORATION	828,600
MARINO OLONDRIZ Y CIA	9,000
COL Financial Group, Inc.	183,443,258
DA MARKET SECURITIES, INC.	6,899,700
MERCANTILE SECURITIES CORP.	949,000
MERIDIAN SECURITIES, INC.	5,398,400
MDR SECURITIES, INC.	532,000
REGIS PARTNERS, INC.	319,361,199
MOUNT PEAK SECURITIES, INC.	27,100
NEW WORLD SECURITIES CO., INC.	1,373,700
OPTIMUM SECURITIES CORPORATION	1,921,700
RCBC SECURITIES, INC.	4,845,840
PAN ASIA SECURITIES CORP.	767,800
PAPA SECURITIES CORPORATION	18,100,159
MAYBANK ATR KIM ENG SECURITIES, INC.	15,918,495
PLATINUM SECURITIES, INC.	683,000
PNB SECURITIES, INC.	6,888,135
PREMIUM SECURITIES, INC.	1,778,000
PRYCE SECURITIES, INC.	385
SALISBURY BKT SECURITIES CORPORATION	508,755
QUALITY INVESTMENTS & SECURITIES CORPORATION R & L INVESTMENTS, INC.	3,416,200
ALAKOR SECURITIES CORPORATION	30,000 601,500
R. COYIUTO SECURITIES, INC.	3,864,300
REGINA CAPITAL DEVELOPMENT CORPORATION	11,847,350
R. NUBLA SECURITIES, INC.	33,201,250
AAA SOUTHEAST EQUITIES, INCORPORATED	2,089,800
R. S. LIM & CO., INC.	2,697,300
RTG & COMPANY, INC.	22,260,850
S.J. ROXAS & CO., INC.	1,086,850
SECURITIES SPECIALISTS, INC.	399,350
FIDELITY SECURITIES, INC.	126,400
SUMMIT SECURITIES, INC.	15,408,140
STANDARD SECURITIES CORPORATION	3,346,800
SUPREME STOCKBROKERS, INC	370,000
TANSENGCO & CO., INC.	1,040,000
THE FIRST RESOURCES MANAGEMENT & SECURITIES CORP.	6,400,700
TOWER SECURITIES, INC.	27,715,550
APEX PHILIPPINES EQUITIES CORPORATION	39,900
UCPB SECURITIES, INC.	18,180,370
UOB KAY HIAN SECURITIES (PHILS.), INC.	7,085,000
E.SECURITIES, INC.	150,000
VENTURE SECURITIES, INC.	1,820,550
FIRST METRO SECURITIES BROKERAGE CORP.	75,345,751
WEALTH SECURITIES, INC.	18,502,345
WESTLINK GLOBAL EQUITIES, INC.	2,083,500
BERNAD SECURITIES, INC.	2,610,300
WONG SECURITIES CORPORATION	75,000

BPNAME	HOLDINGS
YAO & ZIALCITA, INC.	3,039,000
PHIL-PROGRESS SECURITIES CORPORATION	120,000
YU & COMPANY, INC.	3,620,000
BDO SECURITIES CORPORATION	511,157,454
EAGLE EQUITIES, INC.	5,742,350
GOLDEN TOWER SECURITIES & HOLDINGS, INC.	1,158,400
SOLAR SECURITIES, INC.	5,493,250
G.D. TAN & COMPANY, INC.	364,700
CLSA PHILIPPINES, INC.	142,160
PHILIPPINE EQUITY PARTNERS, INC.	6,938,056
UNICAPITAL SECURITIES INC.	5,116,479
SunSecurities, Inc.	8,455,600
COHERCO SECURITIES, INC.	50,000
ARMSTRONG SECURITIES, INC.	40,000
TIMSON SECURITIES, INC.	697,200
STAR ALLIANCE SECURITIES CORP.	4,523,000
VC SECURITIES CORPORATION	29,072,150
CHINA BANKING CORPORATION - TRUST GROUP	4,195,645
CITIBANK N.A.	483,470,512
DEUTSCHE BANK MANILA-CLIENTS A/C	31,232,416
THE HONGKONG & SHANGHAI BANKING CORP. LTDOWN ACCOUNT	6,000
UNITED COCONUT PLANTERS BANK-TRUST BANKING	1,318,979
BANCO DE ORO - TRUST BANKING GROUP	101,036,753
BANK OF COMMERCE - TRUST SERVICES GROUP	2,965,300
PNB TRUST BANKING GROUP	22,924,109
RCBC TRUST & INVESTMENT DIVISION	2,592,500
RCBC TRUST & INVESTMENT DIVISION - VARIOUS TAXABLE ACCTS	1,140,000
DEUTSCHE BANK MANILA-CLIENTS A/C	148,769,751
STANDARD CHARTERED BANK	261,346,210
THE HONGKONG AND SHANGHAI BANKING CORP. LTDCLIENTS' ACCT.	256,215,853
UNITED COCONUT PLANTERS LIFE ASSURANCE CORPORATION	6,750,000
ASIA UNITED BANK - TRUST & INVESTMENT GROUP	265,000
MBTC - TRUST BANKING GROUP	30,338,701
SOCIAL SECURITY SYSTEM	277,956,659
GOVERNMENT SERVICE INSURANCE SYSTEM	205,707,139
AB CAPITAL & INVESTMENT CORP TRUST & INVESTMENT DIV.	804,590
BDO-TIG SECURITIES SERVICES	87,700
COCOPLANS, INC.	35,000
THE HONGKONG AND SHANGHAI BANKING CORP. LTDCLIENTS' ACCT.	75,366,792
LAND BANK OF THE PHILIPPINES-TRUST BANKING GROUP	1,693,750
UCPB GENERAL INSURANCE CO., INC.	583,700
LBP-TBG THIRD PARTY CUSTODIANSHIP & REGISTRY DEPT	4,040,300
UNITED FUND, INC.	598,000
MAA GENERAL ASSURANCE PHILS., INC.	2,135,600
SSS PROVIDENT FUND	16,264,391
TOTAL	3,774,522,048

If no written notice of any error or correction is received by PDTC within five (5) calendar days from receipt hereof, you shall be deemed to have accepted the accuracy and completeness of the details indicated in this report.



3rd Floor DACON Building 2281 Don Chino Roces Ave. Makati City 1231, Philippines

> Telephone (632) 888 • 3000 Facsimile (632) 816 • 7362 Website www.dmciholdings.com

STATEMENT OF MANAGEMENT'S RESPONSIBILITY FOR CONSOLIDATED FINANCIAL STATEMENTS

The management of **DMCI HOLDINGS, INC. AND SUBSIDIARIES** is responsible for the preparation and fair presentation of the consolidated financial statements including the schedules attached therein, for the years ended December 31, 2020 and 2019, in accordance with the prescribed financial reporting framework indicated therein, and for such internal control as management determines is necessary to enable the preparation of consolidated financial statements that are free from material misstatement, whether due to fraud or error.

In preparing the consolidated financial statements, management is responsible for assessing the Group's ability to continue as a going concern, disclosing, as applicable matters related to going concern and using the going concern basis of accounting unless management either intends to liquidate the Group or to cease operations, or has no realistic alternative but to do so.

The Board of Directors is responsible for overseeing the Group's financial reporting process.

The Board of Directors reviews and approves the consolidated financial statements including the schedules attached therein, and submits the same to the stockholders.

SyCip Gorres Velayo & Co., the independent auditor appointed by the stockholders, has audited the consolidated financial statements of the Group in accordance with Philippine Standards on Auditing, and in its report to the stockholders, has expressed its opinion on the fairness of presentation upon completion of such audit.

Isidro A. Consunii

Chairman of the Board/

President

Herbert M. Consunji

Executive Vice-President/

Chief Financial Officer

Signed this March 04, 2021



SUBSCRIBED AND SWORN TO BEFORE ME, a Notary Public for and in MAKATI CITY, this day of R 2021.

3rd Floor DACON Building 2281 Don Chino Roces Ave. Makati City 1231, Philippines

> Telephone (632) 888 • 3000 Facsimile (632) 816 • 7362 Website www.dmciholdings.com

IN WITNESS WHEREOF, I have hereunto set my hand and affixed my Notarial Seal on the date and place above written.

Page No. 79
Book No. 106
Series No. 104

ATATA. RAYMOND A. RAMOS
COMMISSION NO. M-239
NOTARY PUBLIC FOR MAKATI CITY
UNTIL JUNE 30, 2021 per B.M. No. 3795
G/F PCRC BLDG., B21-L2 SAMPAGUTA CORNER
CAMIA STREET, PEMBO, MAKATI CITY
SC Roll No. 62179/04-26-2013
IBP NO. 137312/01-04-2021/Pasig City
TR NO. MICT 8531022/01-04-2021/Makati City
ACCE CRIMINISHES NO. 44-NUM-64-64-44-44-54-54

COVER SHEET

for AUDITED FINANCIAL STATEMENTS

SEC Registration Number

9 5 0 2 2 8 3 S 0 0 COMPANY NAME D M $H \mid O \mid$ L D I \mathbf{G} S \mathbf{C} D U B S D N R I \mathbf{E} S PRINCIPAL OFFICE (No. / Street / Barangay / City / Town / Province) 3 $\mathbf{R} \mid \mathbf{D}$ $\mathbf{0}$ 0 R D \mathbf{C} \mathbf{o} N В U D G 2 2 8 A \mathbf{C} N E S \mathbf{E} N U E 1 D 0 N H I 0 R $\mathbf{0}$ \mathbf{C} M K A Y T I C I \mathbf{T} Form Type Secondary License Type, If Applicable Department requiring the report $\mathbf{R} \mid \mathbf{M}$ **COMPANY INFORMATION** Company's Email Address Company's Telephone Number Mobile Number 8888-3000 N/A www.dmciholdings.com Fiscal Year (Month / Day) No. of Stockholders Annual Meeting (Month / Day) 707 **December 31** Third Tuesday of May **CONTACT PERSON INFORMATION** The designated contact person **MUST** be an Officer of the Corporation Name of Contact Person **Email Address** Mobile Number Telephone Number/s Herbert M. Consunji hmc@dmcinet.com 8888-3000 N/A **CONTACT PERSON'S ADDRESS** 3rd Floor Dacon Building, 2281 Don Chino Roces Avenue, Makati City

NOTE 1 In case of death, resignation or cessation of office of the officer designated as contact person, such incident shall be reported to the Commission within thirty (30) calendar days from the occurrence thereof with information and complete contact details of the new contact person designated.

2 All Boxes must be properly and completely filled-up. Failure to do so shall cause the delay in updating the corporation's records with the Commission and/or non-receipt of Notice of Deficiencies. Further, non-receipt of Notice of Deficiencies shall not excuse the corporation from liability for its deficiencies.





SyCip Gorres Velayo & Co. 6760 Ayala Avenue 1226 Makati City Philippines Tel: (632) 8891 0307 Fax: (632) 8819 0872 ey.com/ph BOA/PRC Reg. No. 0001, October 4, 2018, valid until August 24, 2021 SEC Accreditation No. 0012-FR-5 (Group A), November 6, 2018, valid until November 5, 2021

INDEPENDENT AUDITOR'S REPORT

The Stockholders and the Board of Directors DMCI Holdings, Inc. 3rd Floor, Dacon Building 2281 Don Chino Roces Avenue Makati City

Opinion

We have audited the consolidated financial statements of DMCI Holdings, Inc. and its subsidiaries (the Group), which comprise the consolidated statements of financial position as at December 31, 2020 and 2019, and the consolidated statements of income, consolidated statements of comprehensive income, consolidated statements of changes in equity and consolidated statements of cash flows for each of the three years in the period ended December 31, 2020, and notes to the consolidated financial statements, including a summary of significant accounting policies.

In our opinion, the accompanying consolidated financial statements present fairly, in all material respects, the consolidated financial position of the Group as at December 31, 2020 and 2019, and its consolidated financial performance and its consolidated cash flows for each of the three years in the period ended December 31, 2020 in accordance with Philippine Financial Reporting Standards (PFRSs).

Basis for Opinion

We conducted our audits in accordance with Philippine Standards on Auditing (PSAs). Our responsibilities under those standards are further described in the *Auditor's Responsibilities for the Audit of the Consolidated Financial Statements* section of our report. We are independent of the Group in accordance with the Code of Ethics for Professional Accountants in the Philippines (Code of Ethics) together with the ethical requirements that are relevant to our audit of the consolidated financial statements in the Philippines, and we have fulfilled our other ethical responsibilities in accordance with these requirements and the Code of Ethics. We believe that the audit evidence we have obtained is sufficient and appropriate to provide a basis for our opinion.

Key Audit Matters

Key audit matters are those matters that, in our professional judgment, were of most significance in our audit of the consolidated financial statements of the current period. These matters were addressed in the context of our audit of the consolidated financial statements as a whole, and in forming our opinion thereon, and we do not provide a separate opinion on these matters. For each matter below, our description of how our audit addressed the matter is provided in that context.





We have fulfilled the responsibilities described in the *Auditor's Responsibilities for the Audit of the Consolidated Financial Statements* section of our report, including in relation to these matters. Accordingly, our audit included the performance of procedures designed to respond to our assessment of the risks of material misstatement of the consolidated financial statements. The results of our audit procedures, including the procedures performed to address the matters below, provide the basis for our audit opinion on the accompanying consolidated financial statements.

Recognition of Revenue from Real Estate and Construction Contracts

For real estate contracts, the following matters are significant to our audit because these involve the application of significant judgment and estimation around: (a) the assessment of the probability that the Group will collect the consideration from the buyer; (b) the determination of the transaction price; (c) the application of the output method as the measure of progress in determining real estate revenue; and (d) the recognition of cost to obtain a contract.

In evaluating whether collectability of the amount of consideration is probable, the Group considers the significance of the buyer's initial payments (buyer's equity) in relation to the total contract price. Collectability is assessed by considering factors such as history with the buyer, age of real estate receivables and pricing of the property. Also, management evaluates the historical sales cancellations and back-outs, after considering the impact of the coronavirus pandemic, if it would still support its current threshold of buyers' equity before commencing revenue recognition.

In determining the transaction price, the Group considers the selling price of the real estate property and other fees and charges collected from the buyers that are not held on behalf of other parties.

In measuring the progress of its performance obligation over time, the Group uses the output method. This method measures progress based on the physical proportion of work done on the real estate project which requires technical determination by the Group's specialists (i.e., project engineers).

The Group identifies sales commission after contract inception as the cost of obtaining the contract. For contracts which qualified for revenue recognition, the Group capitalizes the total sales commission due to sales agents as cost to obtain the contract and recognizes the related commission payable. The Group uses the percentage of completion (POC) method in amortizing sales commission consistent with the Group's revenue recognition policy.

For construction contracts, revenues are determined using the input method, which is based on the actual costs incurred to date relative to the total estimated cost to complete the construction projects. The Group also recognizes, as part of its revenue from construction contracts, the effects of variable considerations arising from various change orders and claims, to the extent that they reflect the amounts the Group expects to be entitled to and to be received from the customers, provided that it is highly probable that a significant reversal of the revenue recognized in connection with these variable considerations will not occur in the future. We considered this as a key audit matter because this process requires significant management judgements and estimates, particularly with respect to the identification of the performance obligations, estimation of the variable considerations arising from the change orders and claims and calculation of estimated costs to complete the construction projects, which requires the technical expertise of the Group's engineers.





Relevant disclosures related to this matter are provided in Notes 3 and 33 to the consolidated financial statements.

Audit Response

We obtained an understanding of the Group's revenue recognition process.

Real estate contracts

For the buyer's equity, we evaluated management's basis of the buyer's equity by comparing this to the historical analysis of sales collections from buyers with accumulated payments above the collection threshold. We also considered the impact of the coronavirus pandemic to the level of cancellations during the year. We traced the analysis to cancelled sales monitoring and supporting documents such as notice of cancellations.

For the determination of the transaction price, we obtained an understanding of the nature of other fees charged to the buyers. For selected contracts, we agreed the amounts excluded from the transaction price against the expected amounts required to be remitted to the government based on existing tax rules and regulations (e.g., documentary stamp taxes, transfer taxes and real property taxes).

For the application of the output method in determining real estate revenue, we obtained an understanding of the Group's processes for determining the POC and performed tests of the relevant controls. We obtained the certified POC reports prepared by the project engineers and assessed their competence and objectivity by reference to their qualifications, experience and reporting responsibilities. For selected projects, we conducted ocular inspections, made relevant inquiries, including inquiries on how the coronavirus pandemic affected the POC during the period, and obtained the supporting details of POC reports showing the completion of the major activities of the project construction.

For the recognition of cost to obtain a contract, we obtained an understanding of the sales commission process. For selected contracts, we agreed the basis for calculating the sales commission capitalized and portion recognized in profit or loss, particularly (a) the percentage of commission due against contracts with sales agents, (b) the total commissionable amount (i.e., net contract price) against the related contract to sell, (c) the buyers' equity based on the collections per statement of account; and, (d) the POC used in calculating the sales commission against the POC used in recognizing the related revenue from real estate sales.

Construction contracts

We inspected sample contracts and supplemental agreements (e.g., purchase orders, variation order proposals) and reviewed management's assessment over the identification of performance obligation within the contract and the timing of revenue recognition. For the selected contracts with variable considerations, we obtained an understanding of the management's process to estimate the amount of consideration expected to be received from the customers. For change orders and claims of sampled contracts, we compared the amounts approved by the customers against the amounts estimated by management to be received from those customers.

For the measurement of progress of the construction projects, we obtained an understanding of the Group's processes to accumulate actual costs incurred and to estimate the expected cost to complete and tested the relevant controls. We considered the competence, capabilities and objectivity of the Group's engineers by referencing their qualifications, experience and reporting responsibilities. We examined the approved total estimated completion costs, any revisions thereto, and the cost report and cost-to-complete





analysis. On a sampling basis, we tested actual costs incurred through examination of invoices and other supporting documents such as progress billings from subcontractors. We conducted ocular inspections on selected projects and inquired the status of the projects under construction with the Group's project engineers, including inquiries on how the coronavirus pandemic affected the POC during the period. We also inspected the associated project documentation, such as accomplishment reports and variation orders, and inquired about the significant deviations from the targeted completion. We also performed test computation of the POC calculation of management.

Recoverability of Nonfinancial Assets with Indicators of Impairment

Under PFRSs, the Group is required to test the recoverability of its nonfinancial assets namely mining properties, power plants and other property and equipment if there are indicators of impairment.

The Group has nickel mining properties in Zambales amounting to ₱812.36 million as of December 31, 2020 which include a mining property that has not commenced commercial operations and has an ongoing application for renewal of its Mineral Production Sharing Agreement (MPSA). In addition, the Group has yet to obtain a supply agreement for its gas turbine plant with a carrying value of ₱1,073.94 million as of December 31, 2020. Moreover, the joint venture agreement for the development of a thermal power plant, with a carrying value of ₱282.71 million, was terminated during the year. These conditions are impairment indicators for which the Group is required under PFRSs to test the recoverability of the relevant assets. These matters are significant to our audit because the amounts are material to the consolidated financial statements and the assessment of recoverability of mining properties, power plants and other property and equipment requires significant judgment and assumptions, such as the estimated timing of resumption of commercial operations and mine production, coal and nickel prices, price inflation, commodity prices, foreign exchange rates, future electricity demand and supply, diesel costs and discount rates.

The relevant information on this matter are disclosed in Notes 3, 10, 12, 35 and 36 to the consolidated financial statements.

Audit Response

We involved our internal specialist in evaluating the methodologies and the assumptions used in the estimation of recoverable amounts. These assumptions include the estimated timing of commercial operations and mine production, coal and nickel prices, price inflation, commodity prices, foreign exchange rates, future electricity demand and supply, diesel costs and discount rates. With respect to mineral production, we compared the forecasted mine production with the three-year work program submitted by the Group to the Mines and Geosciences Bureau and with the historical mine production output. We compared the nickel prices, price inflation, foreign exchange rate and discount rate with externally published data. We also discussed with management the status of renewal of the MPSA and obtained management assessment of the potential impact of the remaining pending permits and timing of resumption of commercial operations, particularly the recoverability of the affected assets and any potential liabilities. With respect to future electricity demand, we tested the reasonableness of the inputs to the forecasted revenue based on current and historical dependable capacity, electricity prices and growth rate, taking into consideration the impact associated with the coronavirus pandemic. We compared the electricity and coal prices, diesel costs and inflation rate with externally published data.

We tested the parameters used in the determination of the discount rates against the discount rates of comparable companies.





In addition, we reviewed the Group's disclosures about those assumptions to which the outcome of the impairment test is most sensitive, specifically those that have the most significant effect on the determination of the recoverable amount of mining properties, power plants and other property and equipment.

Estimation of Provision for Decommissioning and Mine Site Rehabilitation Costs

The Group has recognized provision for decommissioning and mine site rehabilitation costs for the open pit mines of its coal mining activities amounting to ₱254.53 million as of December 31, 2020. This matter is important to our audit because the amount involved is material and the estimation of the provision requires the exercise of significant management judgment and estimation, including the use of assumptions, such as the costs of backfilling, reforestation, and maintenance of the rehabilitated area, inflation rate, and discount rate.

Relevant information on the provision for decommissioning and mine site rehabilitation costs are disclosed in Notes 3 and 19 to the consolidated financial statements.

Audit response

We obtained an understanding of, and performed test of controls of management's processes and controls in the estimation of future decommissioning and mine site rehabilitation costs. We evaluated the competence, capabilities and objectivity of the mine site engineers and reviewed the relevant comprehensive mine rehabilitation plan prepared by the Group's Mine Planning and Exploration Department and Environment Department. We inquired of changes in the mine plan and in the cash flow assumptions, including management's bases for identifying and estimating the costs for various mine rehabilitation and closure activities, such as backfilling, reforestation and maintenance of the rehabilitated area. We compared the timing of the expected cash flows with reference to the rehabilitation plan for the open pit mines. We compared the cost estimates to billings, invoices and official receipts. We also evaluated the discount and inflation rates used by comparing these to external data.

Estimation of Mineable Ore Reserves

The Group's coal mining properties amounting to ₱5,160.28 million as of December 31, 2020 are amortized using the units-of-production method. Under this method, management is required to estimate the volume of mineable ore reserves for the remaining life of the mine which is a key input to the amortization of the coal mining properties. This matter is significant to our audit because the estimation of the mineable ore reserves of the Group's coal mines requires use of assumptions and significant estimation from management's specialists.

The related information on the estimation of mineable ore reserves and related coal mining properties are discussed in Notes 3 and 12 to the consolidated financial statements.

Audit response

We obtained an understanding of, and performed test of controls on management's processes and controls in the estimation of mineable ore reserves. We evaluated the competence, capabilities and objectivity of management's internal specialists engaged by the Group to perform an assessment of the ore reserves. We reviewed the internal specialists' report and obtained an understanding of the nature, scope and





objectives of their work and basis of estimates, including the changes in the reserves during the year. We also tested the application of the estimated ore reserves in the amortization of mining properties.

Accounting for the Investment in a Significant Associate

The Group has an investment in Maynilad Water Holdings Company, Inc. (MWHCI) that is accounted for under the equity method. More than 90% of MWHCI's net income is derived from Maynilad Water Services, Inc. (MWSI). For the year ended December 31, 2020, the Group's share in the net income of MWHCI amounted to ₱1,513.81 million and accounts for 26% of the 2020 net income attributable to the Parent Company. The Group's share in the net income of MWHCI is significantly affected by: (a) MWSI's recognition of water and sewerage service revenue, (b) the amortization of MWSI's service concession assets (SCA) using the units-of-production (UOP) method, and (c) MWSI's recognition and measurement of provisions related to ongoing regulatory proceedings, disputes and tax assessments. In addition, MWSI received a letter from Metropolitan Waterworks and Sewerage System (MWSS) in 2019 informing MWSI that it was directed to perform a review of MWSI's Concession Agreement (CA), which review continued in 2020. This ongoing review of the CA is an impairment indicator for which the Group is required under PFRSs to assess the recoverability of its investment in MWHCI.

These matters are significant to our audit because (a) the recognition of water and sewerage service revenue of MWSI depends on the completeness and accuracy of capture of water consumption based on meter readings over the concession area taken on various dates, propriety of rates applied across various customer types, and reliability of the systems involved in processing the bills and in recording revenues, (b) the UOP method involves significant management judgment, estimates, and assumptions, particularly in determining the total estimated billable water volume over the remaining period of the CA, and (c) significant management judgment is involved in MWSI's estimation of provisions related to ongoing regulatory proceedings, disputes and tax assessments. The inherent uncertainty over the outcome of these regulatory, legal and tax matters is brought about by the differences in the interpretation and implementation of the relevant laws and tax regulations and/or rulings. Moreover, the determination of the recoverable amount of the investment in MWHCI requires the use of significant judgments, estimates, and assumptions about the future results of business such as the concession period, tariff rate, revenue growth, billed water volume, and discount rate.

The Group's disclosures regarding these matters are included in Notes 3 and 10 to the consolidated financial statements.

Audit Response

Our audit procedures included, among others, obtaining the relevant financial information from management about MWHCI and performed recomputation of the Group's equity in net earnings of MWHCI as recognized in the consolidated financial statements.

On the recognition of water and sewerage service revenue of MWSI, we obtained an understanding of the water and sewerage service revenue process, which includes maintaining the customer database, capturing billable water consumption, uploading captured billable water consumption to the billing system, calculating billable amounts based on MWSS-approved rates, and uploading data from the billing system to the financial reporting system. We also evaluated the design of and tested the relevant controls over this process. In addition, we performed test recalculation of the billed amounts using the MWSS-approved rates and formulae, and compared these with the amounts reflected in the billing statements. Moreover, we involved our internal specialist in performing the procedures on the computer application automated aspects of this process.





On the amortization of MWSI's SCA using the UOP method, we reviewed the report of the management's specialist and gained an understanding of the methodology and the basis of computing the forecasted billable water. We evaluated the competence, capabilities, and objectivity of management's specialist who estimated the forecasted volumes, taking into consideration the impact associated with the coronavirus pandemic. Furthermore, we compared the billable water volume during the year against the data generated from the billing system. We recalculated the amortization expense for the year based on the established billable water volume.

On the recognition and measurement of MWSI's provisions, we involved our internal specialist in evaluating management's assessment on whether provisions on the contingencies should be recognized, and the estimation of such amount. We also discussed with management and obtained their assessment on the expected outcome and the status of the regulatory proceedings and disputes arbitration. In addition, we obtained correspondences from relevant government agencies and tax authorities, replies from third party legal counsels and any relevant historical and recent judgment issued by the courts/tax authorities on similar matters.

On the determination of recoverable amount of the investment in MWHCI, we involved our internal specialist in evaluating the methodology and the assumptions used in the determination of the recoverable amount of the investment. These assumptions include the concession period, tariff rate, revenue growth, billed water volume, and discount rate. We compared the forecast revenue growth against the historical data of the investee and inquired from management about the plans to support the forecasted revenue, concession period and tariff rates assumed. We also compared the Group's key assumptions such as water volume against historical data. We tested the discount rate used in the impairment test by comparing it with the weighted average cost of capital of comparable companies in the region. Furthermore, we reviewed the Group's disclosures about those assumptions to which the outcome of the impairment test is most sensitive; specifically, those that have the most significant effect on determining the recoverable amount of the investment.

Other Information

Management is responsible for the other information. The other information comprises the information included in the SEC Form 20-IS (Definitive Information Statement), SEC Form 17-A and Annual Report for the year ended December 31, 2020, but does not include the consolidated financial statements and our auditor's report thereon. The SEC Form 20-IS, SEC Form 17-A and Annual Report for the year ended December 31, 2020 are expected to be made available to us after the date of this auditor's report.

Our opinion on the consolidated financial statements does not cover the other information and we will not express any form of assurance conclusion thereon.

In connection with our audits of the consolidated financial statements, our responsibility is to read the other information identified above when it becomes available and, in doing so, consider whether the other information is materially inconsistent with the consolidated financial statements or our knowledge obtained in the audits, or otherwise appears to be materially misstated.

Responsibilities of Management and Those Charged with Governance for the Consolidated Financial Statements

Management is responsible for the preparation and fair presentation of the consolidated financial statements in accordance with PFRSs, and for such internal control as management determines is





necessary to enable the preparation of consolidated financial statements that are free from material misstatement, whether due to fraud or error.

In preparing the consolidated financial statements, management is responsible for assessing the Group's ability to continue as a going concern, disclosing, as applicable, matters related to going concern and using the going concern basis of accounting unless management either intends to liquidate the Group or to cease operations, or has no realistic alternative but to do so.

Those charged with governance are responsible for overseeing the Group's financial reporting process.

Auditor's Responsibilities for the Audit of the Consolidated Financial Statements

Our objectives are to obtain reasonable assurance about whether the consolidated financial statements as a whole are free from material misstatement, whether due to fraud or error, and to issue an auditor's report that includes our opinion. Reasonable assurance is a high level of assurance, but is not a guarantee that an audit conducted in accordance with PSAs will always detect a material misstatement when it exists. Misstatements can arise from fraud or error and are considered material if, individually or in the aggregate, they could reasonably be expected to influence the economic decisions of users taken on the basis of these consolidated financial statements.

As part of an audit in accordance with PSAs, we exercise professional judgment and maintain professional skepticism throughout the audit. We also:

- Identify and assess the risks of material misstatement of the consolidated financial statements,
 whether due to fraud or error, design and perform audit procedures responsive to those risks, and
 obtain audit evidence that is sufficient and appropriate to provide a basis for our opinion. The risk of
 not detecting a material misstatement resulting from fraud is higher than for one resulting from error,
 as fraud may involve collusion, forgery, intentional omissions, misrepresentations, or the override of
 internal control.
- Obtain an understanding of internal control relevant to the audit in order to design audit procedures that are appropriate in the circumstances, but not for the purpose of expressing an opinion on the effectiveness of the Group's internal control.
- Evaluate the appropriateness of accounting policies used and the reasonableness of accounting estimates and related disclosures made by management.
- Conclude on the appropriateness of management's use of the going concern basis of accounting and, based on the audit evidence obtained, whether a material uncertainty exists related to events or conditions that may cast significant doubt on the Group's ability to continue as a going concern. If we conclude that a material uncertainty exists, we are required to draw attention in our auditor's report to the related disclosures in the consolidated financial statements or, if such disclosures are inadequate, to modify our opinion. Our conclusions are based on the audit evidence obtained up to the date of our auditor's report. However, future events or conditions may cause the Group to cease to continue as a going concern.





- Evaluate the overall presentation, structure and content of the consolidated financial statements, including the disclosures, and whether the consolidated financial statements represent the underlying transactions and events in a manner that achieves fair presentation.
- Obtain sufficient appropriate audit evidence regarding the financial information of the entities or business activities within the Group to express an opinion on the consolidated financial statements. We are responsible for the direction, supervision and performance of the audit. We remain solely responsible for our audit opinion.

We communicate with those charged with governance regarding, among other matters, the planned scope and timing of the audit and significant audit findings, including any significant deficiencies in internal control that we identify during our audit.

We also provide those charged with governance with a statement that we have complied with relevant ethical requirements regarding independence, and to communicate with them all relationships and other matters that may reasonably be thought to bear on our independence, and where applicable, related safeguards.

From the matters communicated with those charged with governance, we determine those matters that were of most significance in the audit of the consolidated financial statements of the current period and are therefore the key audit matters. We describe these matters in our auditor's report unless law or regulation precludes public disclosure about the matter or when, in extremely rare circumstances, we determine that a matter should not be communicated in our report because the adverse consequences of doing so would reasonably be expected to outweigh the public interest benefits of such communication.

The engagement partner on the audit resulting in this independent auditor's report is Dhonabee B. Señeres.

SYCIP GORRES VELAYO & CO.

Dhonabee B. Señeres

Partner

CPA Certificate No. 97133

SEC Accreditation No. 1196-AR-2 (Group A),

honatee B. Senvu

October 18, 2018, valid until October 17, 2021

Tax Identification No. 201-959-816

BIR Accreditation No. 08-001998-098-2020,

November 27, 2020, valid until November 26, 2023

PTR No. 8534366, January 4, 2021, Makati City

March 4, 2021



CONSOLIDATED STATEMENTS OF FINANCIAL POSITION

(Amounts in Thousands of Pesos)

	December 31		
	2020	2019	
ASSETS			
Current Assets			
Cash and cash equivalents (Notes 4 and 34)	₽18,918,450	₱21,597,823	
Receivables - net (Notes 6, 20 and 34)	20,422,255	16,259,523	
Current portion of contract assets (Note 7)	11,282,073	14,013,673	
Inventories (Note 8)	53,895,389	49,666,453	
Other current assets (Notes 9 and 35)	7,902,971	7,165,451	
Total Current Assets	112,421,138	108,702,923	
Noncurrent Assets			
Contract assets - net of current portion (Note 7)	6,706,034	5,104,621	
Investments in associates and joint ventures (Note 10)	16,590,561	15,214,358	
Investment properties (Note 11)	132,663	141,927	
Property, plant and equipment (Note 12)	62,023,797	63,216,452	
Exploration and evaluation assets (Note 13)	229,060	226,319	
Pension assets - net (Note 22)	708,040	726,754	
Deferred tax assets - net (Note 28)	938,621	1,114,735	
Right-of-use assets (Note 32)	183,094	266,415	
Other noncurrent assets (Notes 13 and 34)	4,460,531	6,072,497	
Total Noncurrent Assets	91,972,401	92,084,078	
	₽204,393,539	₽200,787,001	
	, ,		
LIABILITIES AND EQUITY			
Current Liabilities			
Short-term debt (Notes 14 and 34)	₽5,800,060	₱2,492,122	
Current portion of liabilities for purchased land			
(Notes 15 and 34)	849,024	673,025	
Accounts and other payables (Notes 16, 20 and 34)	24,813,775	24,558,551	
Current portion of contract liabilities and other customers' advances			
and deposits (Note 17)	11,361,748	10,369,033	
Current portion of long-term debt (Notes 18 and 34)	5,425,745	11,438,712	
Income tax payable	325,733	342,820	
Total Current Liabilities	48,576,085	49,874,263	

(Forward)



	December 31		
	2020	2019	
Noncurrent Liabilities			
Contract liabilities - net of current portion (Note 17)	₽5,311,878	₽6,048,734	
Long-term debt - net of current portion (Notes 18 and 34)	40,663,165	32,974,892	
Liabilities for purchased land - net of current portion			
(Notes 15 and 34)	1,170,582	1,223,138	
Deferred tax liabilities - net (Note 28)	4,952,056	5,211,488	
Pension liabilities - net (Note 22)	782,884	502,661	
Other noncurrent liabilities (Notes 19 and 32)	1,734,118	2,113,751	
Total Noncurrent Liabilities	54,614,683	48,074,664	
Total Liabilities	103,190,768	97,948,927	
Equity Equity attributable to equity holders of the Parent Company: Point in a point (Class 21)	17 040 070	17.040.070	
Paid-in capital (Note 21)	17,949,868	17,949,868	
Treasury shares - Preferred (Note 21)	(7,069)	(7,069)	
Retained earnings (Note 21)	64,391,833	64,906,070	
Premium on acquisition of noncontrolling-interests (Note 31)	(817,958)	(817,958)	
Remeasurements on retirement plans - net of tax (Note 22)	149,316	344,568	
Net accumulated unrealized gains on equity investments designated	00 121	01.450	
at fair value through other comprehensive income (Note 13) Share in other comprehensive loss of an associate (Note 10)	99,131 (118,800)	91,459	
Share in other comprehensive loss of an associate (Note 10)		(63,291)	
Noncontrolling interests (Note 21)	81,646,321	82,403,647	
Noncontrolling-interests (Note 31)	19,556,450	20,434,427	
Total Equity	101,202,771	102,838,074	
	₽204,393,539	₽200,787,001	



CONSOLIDATED STATEMENTS OF INCOME

(Amounts in Thousands of Pesos, Except for Earnings Per Share Figures)

		Ended December 3	
	2020	2019	2018
REVENUE (Note 33)			
Construction contracts	₽16,563,725	₽18,302,491	₽14,581,411
Coal mining	16,488,547	29,085,433	23,185,658
Real estate sales	16,078,509	18,519,744	20,572,250
Electricity sales	15,730,695	19,710,544	22,861,930
Nickel mining	2,471,999	1,610,297	1,211,751
Merchandise sales and others	366,624	532,712	429,860
Merchandise sales and others	67,700,099	87,761,221	82,842,860
	07,700,077	07,701,221	82,842,800
COSTS OF SALES AND SERVICES (Note 23)			
Construction contracts	15,601,800	16,254,733	12,370,176
Coal mining	12,280,312	17,783,786	12,262,084
Real estate sales	12,954,284	13,176,975	14,703,529
Electricity sales	9,849,262	11,787,026	11,849,072
Nickel mining	928,705	680,480	392,262
Merchandise sales and others	312,036	371,661	
Merchandise sales and others	51,926,399	60,054,661	311,208 51,888,331
-	31,720,077	00,001,001	31,000,331
GROSS PROFIT	15,773,700	27,706,560	30,954,529
OPERATING EXPENSES (Note 24)	8,913,688	12,158,269	11,640,661
	6,860,012	15,548,291	19,313,868
OTHER INCOME (EXPENSES)			
Equity in net earnings of associates and			
joint ventures (Note 10)	1,546,131	1,802,385	1,825,657
Finance income (Note 25)	503,052	996,537	794,398
Finance costs (Note 26)	(1,191,072)	(1,523,452)	(1,138,578)
Impairment of goodwill (Note 3)	(1,171,072)	(1,637,430)	(1,130,370)
Other income - net (Note 27)	1,034,558	1,418,034	2,258,979
Other meome - her (Note 27)	1,892,669	1,056,074	3,740,456
	1,072,007	1,030,074	3,740,430
INCOME BEFORE INCOME TAX	8,752,681	16,604,365	23,054,324
PROVISION FOR INCOME TAX (Note 28)	1,344,572	1,758,909	3,205,239
NET INCOME (Note 33)	₽7,408,109	₽14,845,456	₽19,849,085
NET INCOME ATTRIBUTE A DI E TO			
NET INCOME ATTRIBUTABLE TO: Equity holders of the Parent Company	₽5,858,949	₽10,533,131	Đ1// 512 020
			₱14,512,939 5 336 146
Noncontrolling-interests (Note 31)	1,549,160	4,312,325	5,336,146
	₽7,408,109	₽14,845,456	₱19,849,085
Basic/diluted earnings per share attributable to			
equity holders of the Parent Company			
(Note 29)	₽0.44	₽0.79	₽1.09



CONSOLIDATED STATEMENTS OF COMPREHENSIVE INCOME

(Amounts in Thousands of Pesos)

	Years Ended December 31						
	2020	2019	2018				
NET INCOME	₽7,408,109	₽14,845,456	₽19,849,085				
OTHER COMPREHENSIVE INCOME (LOSS)							
Items that will not be reclassified to profit or loss							
in subsequent periods							
Changes in fair values of investments in equity							
instruments designated at FVOCI (Note 13)	7,916	17,663	40,989				
Net remeasurement losses on pension plans -							
net of tax (Note 22)	(209,970)	(319,173)	(72,114)				
Share in other comprehensive loss of							
associates (Note 10)	(55,509)	(21,900)	_				
TOTAL OTHER COMPREHENSIVE LOSS	(257,563)	(323,410)	(31,125)				
TOTAL COMPREHENSIVE INCOME	₽7,150,546	₽14,522,046	₽19,817,960				
TOTAL COMPREHENSIVE INCOME							
ATTRIBUTABLE TO:							
Equity holders of the Parent Company	₽ 5,615,860	₽10,234,310	₱14,481,814				
Noncontrolling-interests	1,534,686	4,287,736	5,336,146				
	₽7,150,546	₱14,522,046	₱19,817,960				



CONSOLIDATED STATEMENTS OF CHANGES IN EQUITY

(Amounts in Thousands of Pesos)

				Attribut	able to Equity Hold	lers of the Parent Co	ompany					
								Net Accumulated				
								Unrealized	Share in			
						Premium on		Gain on equity	other			
		Additional	Total	Treasury	Unappropriated			investments	comprehensive		N7 / 111	
	C	Paid-in	Paid-in	Shares –	Retained	Non-controlling	on Pension	designated at	loss of an		Noncontrolling	Tr. 4.1
	Capital Stock (Note 21)	Capital (Note 21)	Capital	Preferred	Earnings (Note 21)	Interest (Note 31)	Plans (Note 22)	FVOCI (Note 13)	associate	Total	-Interests	Total
	(Note 21)	(Note 21)	(Note 21)	(Note 21)	(Note 21)	(Note 31)	(Note 22)	(Note 13)	(Note 10)	1 Otai	(Note 31)	Equity
					1	For the Year Ended	December 31, 2020					
Balances as of January 1, 2020	₽13,277,474	₽4,672,394	₽17,949,868	(¥7,069)	₽64,906,070	(P 817,958)	₽344,568	₽91,459	(₽63,291)	₽82,403,647	₽20,434,427	₽102,838,074
Comprehensive income												
Net income	-	-	-	_	5,858,949	-	-	-	-	5,858,949	1,549,160	7,408,109
Other comprehensive income (loss)	-	_	-		-	-	(195,252)	7,672	(55,509)	(243,089)	(14,474)	(257,563)
Total comprehensive income	-	_	-		5,858,949	-	(195,252)	7,672	(55,509)	5,615,860	1,534,686	7,150,546
Acquisition of noncontrolling interest	-	-	-	_	-	-	-	-	-	_	9,148	9,148
Cash dividends declared (Note 21)		_		_	(6,373,186)	_	_			(6,373,186)	(2,421,811)	(8,794,997)
Balances at December 31, 2020	₽13,277,474	₽4,672,394	₽17,949,868	(P 7,069)	₽64,391,833	(P 817,958)	₽149,316	₽99,131	(¥118,800)	₽81,646,321	₽19,556,450	₽101,202,771
						For the Year Ended	December 31, 2019					
Balances as of January 1, 2019	₽13,277,474	₽4,672,394	₽17,949,868	(P 7,069)	₽60,746,125	(P 817,958)	₽636,260	₽76,688	(P 41,391)	₽78,542,523	₽18,536,936	₽97,079,459
Comprehensive income												
Net income	-	-	-	-	10,533,131	-	-	-	-	10,533,131	4,312,325	14,845,456
Other comprehensive income (loss)	-	_	_	-	_	_	(291,692)	14,771	(21,900)	(298,821)	(24,589)	(323,410)
Total comprehensive income	_	-	_	_	10,533,131	_	(291,692)	14,771	(21,900)	10,234,310	4,287,736	14,522,046
Cash dividends declared (Note 21)	-	_	-	-	(6,373,186)	-	-	_	-	(6,373,186)	(2,390,245)	(8,763,431)
Balances at December 31, 2019	₽13,277,474	₽4,672,394	₽17,949,868	(₱7,069)	₽64,906,070	(P 817,958)	₽344,568	₽91,459	(P 63,291)	₽82,403,647	₽20,434,427	₱102,838,074



	Capital Stock (Note 21)	Additional Paid-in Capital (Note 21)	Total Paid-in Capital (Note 21)	Treasury Shares – Preferred (Note 21)	Unappropriated Retained Earnings (Note 21)	Premium on Acquisition of Non-controlling Interest (Note 31)		Net Accumulated Unrealized Gain on equity investments designated at FVOCI (Note 13)	Share in other comprehensive loss of an associate (Note 10)	Total	Noncontrolling -Interests (Note 31)	Total Equity
						For the Year Ended I	December 31, 2018					
Balances as of January 1, 2018,	₽13,277,474	₽4,672,394	₽17,949,868	₽-	₽58,979,558	(P 599,082)	₽708,374	₽35,699	(P 41,391)	₽77,033,026	₽17,244,144	₽94,277,170
Comprehensive income												<u>.</u>
Net income	-	-	-	-	14,512,939	-	-	-	_	14,512,939	5,336,146	19,849,085
Other comprehensive income (loss)	-	-	-	-	-	_	(72,114)	40,989	-	(31,125)	-	(31,125)
Total comprehensive income	-	=	-	-	14,512,939	-	(72,114)	40,989	-	14,481,814	5,336,146	19,817,960
Acquisition of noncontrolling interest	=	-	-	-	-	(218,876)	_	-	_	(218,876)	(32,731)	(251,607)
Redemption of preferred shares (Note 21)	-	-	-	(7,069)	-	` -	-	-	_	(7,069)	, , =	(7,069)
Cash dividends declared (Note 21)	=	_	_	` -	(12,746,372)	_	-	-	=	(12,746,372)	(4,010,623)	(16,756,995)
Balances at December 31, 2018	₽13,277,474	₽4,672,394	₽17,949,868	(₽7,069)	₽60,746,125	(P 817,958)	₽636,260	₽76,688	(P 41,391)	₽78,542,523	₽18,536,936	₽97,079,459



CONSOLIDATED STATEMENTS OF CASH FLOWS

(Amounts in Thousands of Pesos)

1 cars	Lilueu	December	31
020		2019	

	Years Ended December 31						
	2020	2019	2018				
CACH ELOWIC EDOM OBED ATING							
CASH FLOWS FROM OPERATING							
ACTIVITIES	DO === (04	D16 604 065	D00 074 004				
Income before income tax	₽8,752,681	₽16,604,365	₽23,054,324				
Adjustments for:							
Depreciation, depletion and amortization							
(Notes 11, 12, 13, 23, 24 and 32)	8,166,024	9,202,083	9,431,800				
Finance costs (Note 26)	1,191,072	1,523,452	1,138,578				
Write-down/impairment of property, plant and							
equipment (Notes 3, 12, 24 and 27)	157,196	83,536	_				
Net movement in net pension asset	59,589	131,569	125,348				
Net unrealized foreign exchange loss (gain)	58,544	(236,020)	(155,266)				
Equity in net earnings of associates and joint							
ventures (Note 10)	(1,546,131)	(1,802,385)	(1,825,657)				
Finance income (Note 25)	(503,052)	(996,537)	(794,398)				
Loss (gain) on sale of property, plant and							
equipment - net (Notes 12 and 27)	(67,003)	14,847	(37,269)				
Impairment of goodwill (Note 3)		1,637,430					
Unrealized market loss (gain) on financial assets							
at FVPL (Note 27)	_	245,444	(25,775)				
Gain on sale of undeveloped parcel of		,	, , ,				
land (Note 27)	_	_	(1,021,770)				
Operating income before changes in							
working capital	16,268,920	26,407,784	29,889,915				
Decrease (increase) in:	, ,	, ,	, ,				
Receivables and contract assets	(3,103,847)	(1,947,484)	(3,585,049)				
Inventories	(2,684,959)	(3,814,532)	(6,502,314)				
Other current assets	(504,374)	2,316,342	(3,674,518)				
Increase (decrease) in:	(, ,	, ,	(, , , ,				
Accounts and other payables	(242,589)	2,499,305	4,390,015				
Liabilities for purchased land	123,443	(105,980)	(218,002)				
Contract liabilities and other customers'	123,443	(103,700)	(210,002)				
advances and deposits	3,515,197	1,905,090	729,951				
		27,260,525	21,029,998				
Cash generated from operations	13,371,791						
Interest received	506,747	996,176	785,503				
Income taxes paid	(1,636,124)	(1,938,770)	(2,729,826)				
Interest paid and capitalized as cost of inventory	(1.437.500	(1.106.166)	(1,000,071)				
(Note 8)	(1,436,506)	(1,186,166)	(1,023,271)				
Net cash provided by operating activities	₽10,805,908	₽25,131,765	₽18,062,404				

(Forward)



	Years Ended December 31						
	2020	2019	2018				
CACH ELONG EDOM BINEGERING							
CASH FLOWS FROM INVESTING							
ACTIVITIES	D27 000	D1 207 007	D700 073				
Dividends received from associates	₽36,000	₽1,286,086	₽798,972				
Additions to:							
Property, plant and equipment	(7.542.413)	(15 102 170)	(12.044.060)				
(Note 12)	(7,543,412)	(15,183,170)	(13,044,069)				
Investments in associates and joint ventures	(F.C. FOO)	(500,000)					
(Note 10)	(56,500)	(500,000)	_				
Investment properties and exploration and	(0.241)		(50.4)				
evaluation assets (Notes 11 and 13)	(8,241)	_	(784)				
Interest paid and capitalized as cost of	(21 = 12)	(0.5.000)	(44.707)				
property, plant and equipment (Note 12)	(21,742)	(85,228)	(44,707)				
Proceeds from disposals of:	< 40.00 -						
Property, plant and equipment	642,927	_	420,314				
Undeveloped land	_	_	1,901,250				
Investment properties	_	_	24,380				
Equity investments designated at FVOCI	<u> </u>	_	4,475				
Decrease (increase) in other noncurrent assets	1,567,484	(2,256,727)	1,196,265				
Net cash used in investing activities	(5,383,484)	(16,739,039)	(8,743,904)				
CACH ELOWS EDOM EINANCING							
CASH FLOWS FROM FINANCING ACTIVITIES							
Proceeds from availment of:							
Short-term debt (Note 37)	4,260,929	35,882,500	9,622,849				
Long-term debt (Note 37)	13,558,760	23,564,500	1,223,488				
Payments of:	(052 001)	(40, 405, 654)	(2 620 617)				
Short-term debt (Note 37)	(952,991)	(40,405,654)	(3,639,617)				
Long-term debt (Note 37)	(11,951,261)	(13,574,242)	(5,100,886)				
Dividends to equity holders of the	((272 106)	(6 272 196)	(10.746.270)				
Parent Company (Notes 21 and 37)	(6,373,186)	(6,373,186)	(12,746,372)				
Dividends to noncontrolling-interests	(2.207.420)	(2.200.245)	(4.010.622)				
(Notes 21 and 37)	(2,307,438)	(2,390,245)	(4,010,623)				
Interest	(968,913)	(1,586,134)	(987,757)				
Lease liabilities (Note 32)	(43,872)	(67,268)	_				
Increase (decrease) in other noncurrent liabilities			/ a a 10 1 = =:				
(Note 37)	(3,314,421)	2,651,082	(3,318,122)				
Acquisition of noncontrolling-interests	(3,230)	_	(251,607)				
Redemption of preferred shares	-		(7,069)				
Net cash used in financing activities	(₱8,095,623)	(2,298,647)	(19,215,716)				

(Forward)



	Years Ended December 31				
	2020	2019	2018		
EFFECT OF EXCHANGE RATE CHANGES ON CASH AND CASH EQUIVALENTS	(₽6,174)	₽21,780	₽55,406		
NET INCREASE (DECREASE) IN CASH AND CASH EQUIVALENTS	(2,679,373)	6,115,859	(9,841,810)		
CASH AND CASH EQUIVALENTS AT BEGINNING OF YEAR	21,597,823	15,481,964	25,323,774		
CASH AND CASH EQUIVALENTS AT END OF YEAR (Note 4)	₽ 18,918,450	₽21,597,823	₽15,481,964		



NOTES TO CONSOLIDATED FINANCIAL STATEMENTS

1. Corporate Information

DMCI Holdings, Inc. (the Parent Company) was incorporated on March 8, 1995 and is domiciled in the Philippines. The Parent Company's registered office address and principal place of business is at 3rd Floor, Dacon Building, 2281 Don Chino Roces Avenue, Makati City.

The Parent Company and its subsidiaries (collectively referred to herein as the Group) is primarily engaged in general construction, coal and nickel mining, power generation, real estate development, and manufacturing of certain construction materials. In addition, the Group has equity ownership in water concession business.

The Parent Company's shares of stock are listed and are currently traded at the Philippine Stock Exchange (PSE).

The accompanying consolidated financial statements were approved and authorized for issue by the Board of Directors (BOD) on March 4, 2021.

2. Summary of Significant Accounting Policies

Basis of Preparation

The consolidated financial statements of the Group have been prepared using the historical cost basis, except for financial assets at fair value through profit or loss (FVPL) and financial assets at fair value through other comprehensive income (FVOCI) which have been measured at fair value. The Parent Company's functional currency and the Group's presentation currency is the Philippine Peso (\mathbb{P}). All amounts are rounded to the nearest thousand ($\mathbb{P}000$), except for earnings per share and par value information or unless otherwise indicated.

The accompanying consolidated financial statements have been prepared under the going concern assumption.

Statement of Compliance

The consolidated financial statements of the Group have been prepared in compliance with Philippine Financial Reporting Standards (PFRSs), which include the availment of the relief granted by the Philippine Securities and Exchange Commission (SEC) under Memorandum Circular (MC) Nos. 14-2018 and 3-2019, to defer the implementation of the following accounting pronouncements until December 31, 2020. These accounting pronouncements address the issues of PFRS 15, *Revenue from Contracts with Customers*, affecting the real estate industry.

- Deferral of the following provisions of Philippine Interpretations Committee (PIC) Q&A 2018-12, PFRS 15 Implementation Issues Affecting the Real Estate Industry
 - a. Assessing if the transaction price includes a significant financing component (as amended by PIC Q&A 2020-04);
 - b. Treatment of land in the determination of percentage-of-completion (POC);
 - c. Treatment of uninstalled materials in the determination of POC (as amended by PIC Q&A 2020-02); and,
 - d. Accounting for Common Usage Service Area (CUSA) charges.



• Deferral of the adoption of PIC Q&A 2018-14: Accounting for Cancellation of Real Estate Sales (as amended by PIC Q&A 2020-05)

The consolidated financial statements also include the availment of relief under SEC MC No. 4-2020, to defer the adoption of *IFRIC Agenda Decision on Over Time Transfers of Constructed Goods under PAS 23, Borrowing Cost*, (the IFRIC Agenda Decision on Borrowing Cost) until December 31, 2020.

In December 2020, the SEC issued MC No. 34-2020, allowing the further deferral of the adoption of provisions (a) and (b) above of *PIC Q&A 2018-12* and the IFRIC Agenda Decision on Borrowing Cost, for another three (3) years or until December 31, 2023.

The details and the impact of the adoption of the above financial reporting reliefs are discussed in *Standards Issued but not yet Effective* section under this Note.

PFRSs include Philippine Financial Reporting Standards, Philippine Accounting Standards and Interpretations issued by Philippine Interpretations Committee (PIC).

Basis of Consolidation

The consolidated financial statements comprise the financial statements of the Group as of December 31, 2020 and 2019, and for each of the three years in the period ended December 31, 2020.

Consolidation of a subsidiary begins when the Group obtains control over the subsidiary and ceases when the Group loses control of the subsidiary. Assets, liabilities, income and expenses of a subsidiary acquired or disposed of during the year are included or excluded in the consolidated financial statements from the date the Group gains control or until the date the Group ceases to control the subsidiary.

Control is achieved when the Group is exposed, or has rights, to variable returns from its involvement with the investee and has the ability to affect those returns through its power over the investee.

Specifically, the Group controls an investee if and only if the Group has:

- Power over the investee (i.e., existing rights that give it the current ability to direct the relevant activities of the investee);
- Exposure, or rights, to variable returns from its involvement with the investee; and,
- The ability to use its power over the investee to affect its returns.

Generally, there is a presumption that a majority of voting rights result in control. To support this presumption and when the Group has less than a majority of the voting or similar rights of an investee, the Group considers all relevant facts and circumstances in assessing whether it has power over an investee, including:

- The contractual arrangement with the other vote holders of the investee;
- Rights arising from other contractual arrangements; and,
- The Group's voting rights and potential voting rights.

The Group re-assesses whether or not it controls an investee if facts and circumstances indicate that there are changes to one or more of the three elements of control.



A change in the ownership interest of a subsidiary, without loss of control, is accounted for as an equity transaction. If the Group loses control over a subsidiary, it:

- Derecognizes the assets (including goodwill) and liabilities of the subsidiary, the carrying amount of any noncontrolling-interests and the cumulative translation differences recorded in equity.
- Recognizes the fair value of the consideration received, the fair value of any investment retained and any surplus or deficit in profit or loss.
- Reclassifies the parent's share of components previously recognized in other comprehensive income to profit or loss or retained earnings, as appropriate.

The consolidated financial statements are prepared using uniform accounting policies for like transactions and other similar events. When necessary, adjustments are made to the financial statements of subsidiaries to bring their accounting policies into line with the Group's accounting policies. All intra-group assets and liabilities, equity, income, expenses and cash flows relating to transactions between members of the Group are eliminated in full on consolidation.

The consolidated financial statements include the financial statements of the Parent Company and the following subsidiaries (which are all incorporated and domiciled in the Philippines).

			2020			2019	
				Effective			Effective
	Nature of Business	Direct	Indirect	Interest		Indirect	Interest
				(In perce	entage)		
General Construction:							
D.M. Consunji, Inc. (DMCI)	General Construction	100.00	-	100.00	100.00	_	100.00
Beta Electromechanical Corporation							
(Beta Electric) 1	General Construction	_	53.20	53.20	_	53.20	53.20
Raco Haven Automation Philippines, Inc.	37		5 0.14	5 0 1 4		50.14	50.14
(Raco) ¹	Non-operating	_	50.14	50.14	_	50.14	50.14
Oriken Dynamix Company, Inc. (Oriken) ¹ DMCI Technical Training Center	Non-operating	_	89.00	89.00	_	89.00	89.00
(DMCI Training) 1	Services	_	100.00	100.00	_	100.00	100.00
Bulakan North Gateway Holdings Inc	Non-operating						
(Bulakan North) ¹		_	100.00	100.00	_	100.00	100.00
Real Estate:							
DMCI Project Developers, Inc. (PDI)	Real Estate Developer	100.00	_	100.00	100.00	_	100.00
DMCI-PDI Hotels, Inc. (PDI Hotels) ²	Hotel Operator	_	100.00	100.00	_	100.00	100.00
DMCI Homes Property Management							
Corporation (DPMC) ²	Property Management	_	100.00	100.00	_	100.00	100.00
Zenith Mobility Solutions Services, Inc.	Services		400.00	400.00			51 00
(ZMSSI) ²		_	100.00	100.00	_	51.00	51.00
Riviera Land Corporation (Riviera) ²	Real Estate Developer	_	100.00	100.00	_	100.00	100.00
Hampstead Gardens Corporation	Real Estate Developer		100.00	100.00		100.00	100.00
(Hampstead) 2*	36.1.7	_	100.00	100.00	_	100.00	100.00
DMCI Homes, Inc. (DMCI Homes) 2*	Marketing Arm	_	100.00	100.00	-	100.00	100.00
L & I Development Corporation (LIDC)	Real estate Developer	_	100.00	100.00	_	_	_
Coal Mining: Semirara Mining and Power Corporation							
(SMPC)	Mining	56.65	_	56.65	56.65	_	56.65
()	8						
On-Grid Power:							
Sem-Calaca Power Corporation (SCPC) ³	Power Generation	_	56.65	56.65	_	56.65	56.65
Southwest Luzon Power Generation							
Corporation (SLPGC) ³	Power Generation	_	56.65	56.65	-	56.65	56.65
Sem-Calaca RES Corporation (SCRC) ³	Retail	_	56.65	56.65	_	56.65	56.65
SEM-Cal Industrial Park Developers, Inc.							
(SIPDI) ³	Non-operational	_	56.65	56.65	_	56.65	56.65
Semirara Energy Utilities, Inc. (SEUI) ³	Non-operational	_	56.65	56.65	_	56.65	56.65

(Forward)



			2020			2019	
				Effective			Effective
	Nature of Business	Direct	Indirect	Interest	Direct	Indirect	Interest
				(In perce	entage)		
Southeast Luzon Power Generation			56.65	56.65		56.65	56.65
Corporation (SeLPGC) ³	Non-operational	-			_		
Semirara Claystone, Inc. (SCI) ³	Non-operational	_	56.65	56.65	_	56.65	56.65
St. Raphael Power Generation Corporation	Non-operational						
(SRPGC) ³		-	56.65	56.65	-	-	-
Off-Grid Power:							
DMCI Power Corporation (DPC)	Power Generation	100.00	_	100.00	100.00	_	100.00
DMCI Masbate Power Corporation							
(DMCI Masbate) ⁴	Power Generation	-	100.00	100.00	-	100.00	100.00
Nickel Mining:							
DMCI Mining Corporation (DMC)	Holding Company	100.00	-	100.00	100.00	_	100.00
Berong Nickel Corporation (BNC) ⁵	Mining	-	74.80	74.80	_	74.80	74.80
Ulugan Resouces Holdings, Inc. (URHI) ⁵	Holding Company	-	30.00	30.00	_	30.00	30.00
Ulugan Nickel Corporation (UNC) ⁵	Holding Company	_	58.00	58.00	_	58.00	58.00
Nickeline Resources Holdings, Inc.							
(NRHI) ⁵	Holding Company	-	58.00	58.00	_	58.00	58.00
TMM Management, Inc. (TMM) ⁵	Services	-	40.00	40.00	_	40.00	40.00
Zambales Diversified Metals Corporation							
(ZDMC) ⁵	Mining	_	100.00	100.00	_	100.00	100.00
Zambales Chromite Mining Company Inc.			400.00	400.00		100.00	100.00
(ZCMC) ⁵	Non-operational	_	100.00	100.00	_	100.00	100.00
Fil-Asian Strategic Resources & Properties	X7 1		100.00	100.00		100.00	100.00
Corporation (FASRPC) ⁵	Non-operational	_	100.00	100.00	_	100.00	100.00
Montague Resources Philippines	NT 41 1		100.00	100.00		100.00	100.00
Corporation (MRPC) ⁵	Non-operational	-	100.00	100.00	_	100.00	100.00
Montemina Resources Corporation (MRC) ⁵	Non-operational	_	100.00	100.00	_	100.00	100.00
Mt. Lanat Metals Corporation (MLMC) ⁵	Non-operational	_	100.00	100.00	_	100.00	100.00
Fil-Euro Asia Nickel Corporation (FEANC) ⁵	Non-operational	_	100.00	100.00	_	100.00	100.00
Heraan Holdings, Inc. (HHI) ⁵			100.00	100.00	_	100.00	100.00
Zambales Nickel Processing Corporation	Holding Company	_	100.00	100.00	_	100.00	100.00
(ZNPC) ⁵	Non-operational	_	100.00	100.00		100.00	100.00
Zamnorth Holdings Corporation (ZHC) ⁵	Holding Company	_	100.00	100.00	_	100.00	100.00
ZDMC Holdings Corporation (ZDMCHC) ⁵	Holding Company	_	100.00	100.00	_	100.00	100.00
25 Me Holdings Corporation (25 MeHe)	Trotting Company	_	100.00	100.00	_	100.00	100.00
Manufacturing:							
Semirara Cement Corporation (SemCem) Wire Rope Corporation of the Philippines	Non-operational	100.00	_	100.00	100.00	_	100.00
(Wire Rope)	Manufacturing	45.68	16.02	61.70	45.68	16.02	61.70

^{*}Ongoing liquidation.

Noncontrolling-Interests

Noncontrolling-interests represent the portion of profit or loss and net assets not owned, directly or indirectly, by the Group.

Noncontrolling-interests are presented separately in the consolidated statement of income, consolidated statement of comprehensive income, and within equity in the consolidated statement of financial position, separately from parent shareholder's equity. Any losses applicable to the noncontrolling-interests are allocated against the interests of the noncontrolling-interests even if these result to the noncontrolling-interest, having a deficit balance. The acquisition of an additional ownership interest in a subsidiary without a change of control is accounted for as an equity transaction.



¹DMCI's subsidiaries. Bulakan North was incorporated on October 10, 2019 and has not yet started commercial operations.

² PDI's subsidiaries. In 2020, ZMSSI became a wholly-owned subsidiary thru the acquisition of 49% noncontrolling-interests. In addition, on October 1, 2020, PDI entered into a share purchase agreement to acquire 100% of the total outstanding shares of LIDC. The acquisition of LIDC was accounted for as an asset acquisition (see Note 3).

³ SMPC's subsidiaries. During the year, SMPC entered into a deed of assignment for acquisition of remaining 50% ownership interest in SRPGC. The acquisition of SRPGC was accounted for as an asset acquisition (see Note 3).

⁴DPC's subsidiaries.

⁵ DMC's subsidiaries.

Any excess or deficit of consideration paid over the carrying amount of the noncontrolling-interests is recognized in equity of the parent in transactions where the noncontrolling interest are acquired or sold without loss of control.

Except for ZMSSI and SRPGC, the proportion of ownership interest held by noncontrolling-interests presented below on the consolidated subsidiaries are consistent with the prior year:

	(In Percentage)
Beta Electromechanical Corporation (Beta Electromechanical)	46.80
Raco Haven Automation Philippines, Inc. (Raco)	49.86
Oriken Dynamix Company, Inc. (Oriken)	11.00
Semirara Mining and Power Corporation (SMPC)	43.35
Sem-Calaca Power Corporation (SCPC)	43.35
Southwest Luzon Power Generation Corporation (SLPGC)	43.35
Sem-Calaca RES Corporation (SCRC)	43.35
SEM-Cal Industrial Park Developers, Inc. (SIPDI)	43.35
Semirara Energy Utilities, Inc. (SEUI)	43.35
Southeast Luzon Power Generation Corporation (SeLPGC)	43.35
Semirara Claystone, Inc. (SCI)	43.35
St. Raphael Power Generation Corporation (SRPGC)	43.35
Berong Nickel Corporation (BNC)	25.20
Ulugan Resouces Holdings, Inc. (URHI)	70.00
Ulugan Nickel Corporation (UNC)	42.00
Nickeline Resources Holdings, Inc. (NRHI)	42.00
TMM Management, Inc. (TMM)	60.00
Wire Rope Corporation of the Philippines (Wire Rope)	38.30

In 2020, ZMSSI and SRPGC became wholly-owned subsidiaries of the Group. PDI acquired the remaining 49% noncontrolling-interest in ZMSSI during the year. Equity shareholdings of the joint venture partner in SRPGC of 50% was acquired by SMPC upon the termination of the joint venture arrangement between the parties.

The voting rights held by the Group in the these subsidiaries are in proportion to their ownership interests, except for URHI and TMM (see Note 3).

Interest in Joint Control

DMCI, a wholly-owned subsidiary of the Parent Company, has an interest in joint arrangement, whereby the parties have a contractual arrangement that establishes joint control. DMCI recognizes its share of jointly held assets, liabilities, income and expenses of the joint operation with similar items, line by line, in its financial statements.

The financial statements of the joint operations are prepared for the same reporting period as the Group. Where necessary, adjustments are made to bring the accounting policies in line with those of the Group.

Changes in Accounting Policies and Disclosures

The accounting policies adopted in the preparation of the Group's consolidated financial statements are consistent with those of the previous financial year, except for the adoption of the following new standards which became effective January 1, 2020. The Group has not early adopted any standard, interpretation or amendment that has been issued but is not yet effective.

Unless otherwise indicated, adoption of these new standards did not have an impact on the consolidated financial statements of the Group.



• Amendments to PFRS 3, *Business Combinations, Definition of a Business*The amendments to PFRS 3 clarifies that to be considered a business, an integrated set of activities and assets must include, at a minimum, an input and a substantive process that together significantly contribute to the ability to create output. Furthermore, it clarifies that a business can exist without including all of the inputs and processes needed to create outputs.

These amendments apply to the current year acquisitions of the Group (see Note 3 for the related disclosures) and will apply to future business combinations.

 Amendments to PFRS 7, Financial Instruments: Disclosures and PFRS 9, Financial Instruments, Interest Rate Benchmark Reform
 The amendments to PFRS 9 provide a number of reliefs, which apply to all hedging relationships

The amendments to PFRS 9 provide a number of reliefs, which apply to all hedging relationships that are directly affected by the interest rate benchmark reform. A hedging relationship is affected if the reform gives rise to uncertainties about the timing and or amount of benchmark-based cash flows of the hedged item or the hedging instrument.

These amendments have no impact on the consolidated financial statements of the Group as it does not have any interest rate hedge relationships.

Amendments to PAS 1, Presentation of Financial Statements, and PAS 8, Accounting Policies,
 Changes in Accounting Estimates and Errors, Definition of Material
 The amendments provide a new definition of material that states "information is material if
 omitting, misstating or obscuring it could reasonably be expected to influence decisions that the
 primary users of general purpose financial statements make on the basis of those financial
 statements, which provide financial information about a specific reporting entity."

The amendments clarify that materiality will depend on the nature or magnitude of information, either individually or in combination with other information, in the context of the financial statements. A misstatement of information is material if it could reasonably be expected to influence decisions made by the primary users.

The amendments did not have an impact on the consolidated financial statements.

Conceptual Framework for Financial Reporting issued on March 29, 2018
 The Conceptual Framework is not a standard, and none of the concepts contained therein override
 the concepts or requirements in any standard. The purpose of the Conceptual Framework is to
 assist the standard-setters in developing standards, to help preparers develop consistent
 accounting policies where there is no applicable standard in place and to assist all parties to
 understand and interpret the standards.

The revised Conceptual Framework includes new concepts, provides updated definitions and recognition criteria for assets and liabilities and clarifies some important concepts.

- Amendments to PFRS 16, COVID-19-related Rent Concessions

 The amendments provide relief to lessees from applying the PFRS 16 requirement on lease modifications to rent concessions arising as a direct consequence of the COVID-19 pandemic. A lessee may elect not to assess whether a rent concession from a lessor is a lease modification if it meets all of the following criteria:
 - The rent concession is a direct consequence of COVID-19;
 - The change in lease payments results in a revised lease consideration that is substantially the same as, or less than, the lease consideration immediately preceding the change;



- Any reduction in lease payments affects only payments originally due on or before June 30, 2021; and,
- There is no substantive change to other terms and conditions of the lease.

A lessee that applies this practical expedient will account for any change in lease payments resulting from the COVID-19 related rent concession in the same way it would account for a change that is not a lease modification, i.e., as a variable lease payment.

The amendments are effective for annual reporting periods beginning on or after June 1, 2020. Early adoption is permitted.

This amendment is not applicable to the Group as there are no rent concessions granted to the Group as a lessee.

• Adoption of PIC Q&A 2020-03, Q&A No. 2018-12-D: STEP 3- On the accounting of the difference when the percentage of completion is ahead of the buyer's payment PIC Q&A 2020-03 was issued by the PIC on September 30, 2020. The latter aims to provide an additional option to the preparers of financial statements to present as receivables, the difference between the POC and the buyer's payment, with the POC being ahead. This PIC Q&A is consistent with the PIC guidance issued to the real estate industry in September 2019.

The adoption of this PIC Q&A did not impact the consolidated financial statements of the Group since it has previously adopted the additional guidance issued by the PIC in September 2019.

Standards Issued but not yet Effective

Pronouncements issued but not yet effective are listed below. Unless otherwise indicated, the Group does not expect that the future adoption of the said pronouncements will have a significant impact on its consolidated financial statements. The Group intends to adopt the following pronouncements when they become effective.

Effective beginning on or after January 1, 2021

 Amendments to PFRS 9, PFRS 7, PFRS 4 and PFRS 16, Interest Rate Benchmark Reform – Phase 2

The amendments provide the following temporary reliefs which address the financial reporting effects when an interbank offered rate (IBOR) is replaced with an alternative nearly risk-free interest rate (RFR):

- Practical expedient for changes in the basis for determining the contractual cash flows as a result of IBOR reform
- Relief from discontinuing hedging relationships
- Relief from the separately identifiable requirement when an RFR instrument is designated as a hedge of a risk component

The Group shall also disclose information about:

- The nature and extent of risks to which the entity is exposed arising from financial instruments subject to IBOR reform, and how the entity manages those risks; and,
- Their progress in completing the transition to alternative benchmark rates, and how the entity is managing that transition.

The amendments are effective for annual reporting periods beginning on or after January 1, 2021 and apply retrospectively, however, the Group is not required to restate prior periods.



Effective beginning on or after January 1, 2022

• Amendments to PFRS 3, Reference to the Conceptual Framework

The amendments are intended to replace a reference to the Framework for the Preparation and Presentation of Financial Statements, issued in 1989, with a reference to the Conceptual Framework for Financial Reporting issued in March 2018 without significantly changing its requirements. The amendments added an exception to the recognition principle of PFRS 3, Business Combinations to avoid the issue of potential 'day 2'gains or losses arising for liabilities and contingent liabilities that would be within the scope of PAS 37, Provisions, Contingent Liabilities and Contingent Assets or Philippine-IFRIC 21, Levies, if incurred separately.

At the same time, the amendments add a new paragraph to PFRS 3 to clarify that contingent assets do not qualify for recognition at the acquisition date.

The amendments are effective for annual reporting periods beginning on or after January 1, 2022 and apply prospectively.

• Amendments to PAS 16, *Plant and Equipment: Proceeds before Intended Use*The amendments prohibit entities deducting from the cost of an item of property, plant and equipment, any proceeds from selling items produced while bringing that asset to the location and condition necessary for it to be capable of operating in the manner intended by management.

Instead, an entity recognizes the proceeds from selling such items, and the costs of producing those items, in profit or loss.

The amendment is effective for annual reporting periods beginning on or after January 1, 2022 and must be applied retrospectively to items of property, plant and equipment made available for use on or after the beginning of the earliest period presented when the entity first applies the amendment.

The amendments are not expected to have a material impact on the Group.

• Amendments to PAS 37, Onerous Contracts – Costs of Fulfilling a Contract

The amendments specify which costs an entity needs to include when assessing whether a
contract is onerous or loss-making. The amendments apply a "directly related cost approach".

The costs that relate directly to a contract to provide goods or services include both incremental
costs and an allocation of costs directly related to contract activities. General and administrative
costs do not relate directly to a contract and are excluded unless they are explicitly chargeable to
the counterparty under the contract.

The amendments are effective for annual reporting periods beginning on or after January 1, 2022. The Group will apply these amendments to contracts for which it has not yet fulfilled all its obligations at the beginning of the annual reporting period in which it first applies the amendments.

- Annual Improvements to PFRSs 2018-2020 Cycle
 - Amendments to PFRS 1, First-time Adoption of Philippines Financial Reporting Standards, Subsidiary as a first-time adopter
 - The amendment permits a subsidiary that elects to apply paragraph D16(a) of PFRS 1 to measure cumulative translation differences using the amounts reported by the parent, based on the parent's date of transition to PFRS. This amendment is also applied to an associate or joint venture that elects to apply paragraph D16(a) of PFRS 1.



The amendment is effective for annual reporting periods beginning on or after January 1, 2022 with earlier adoption permitted. The amendments are not expected to have a material impact on the Group.

• Amendments to PFRS 9, Financial Instruments, Fees in the '10 per cent' test for derecognition of financial liabilities

The amendment clarifies the fees that an entity includes when assessing whether the terms of a new or modified financial liability are substantially different from the terms of the original financial liability. These fees include only those paid or received between the borrower and the lender, including fees paid or received by either the borrower or lender on the other's behalf. An entity applies the amendment to financial liabilities that are modified or exchanged on or after the beginning of the annual reporting period in which the entity first applies the amendment.

The amendment is effective for annual reporting periods beginning on or after January 1, 2022 with earlier adoption permitted. The Group will apply the amendments to financial liabilities that are modified or exchanged on or after the beginning of the annual reporting period in which the entity first applies the amendment. The amendments are not expected to have a material impact on the Group.

Effective beginning on or after January 1, 2023

- Amendments to PAS 1, Classification of Liabilities as Current or Non-current
 The amendments clarify paragraphs 69 to 76 of PAS 1, Presentation of Financial Statements, to specify the requirements for classifying liabilities as current or non-current. The amendments clarify:
 - What is meant by a right to defer settlement
 - That a right to defer must exist at the end of the reporting period
 - That classification is unaffected by the likelihood that an entity will exercise its deferral right
 - That only if an embedded derivative in a convertible liability is itself an equity instrument would the terms of a liability not impact its classification

The amendments are effective for annual reporting periods beginning on or after January 1, 2023 and must be applied retrospectively. The Group is currently assessing the impact the amendments will have on current practice and whether existing loan agreements may require renegotiation.

Deferred effectivity

• Amendments to PFRS 10, Consolidated Financial Statements, and PAS 28, Sale or Contribution of Assets between an Investor and its Associate or Joint Venture

The amendments address the conflict between PFRS 10 and PAS 28 in dealing with the loss of control of a subsidiary that is sold or contributed to an associate or joint venture. The amendments clarify that a full gain or loss is recognized when a transfer to an associate or joint venture involves a business as defined in PFRS 3. Any gain or loss resulting from the sale or contribution of assets that does not constitute a business, however, is recognized only to the extent of unrelated investors' interests in the associate or joint venture.



On January 13, 2016, the Financial Reporting Standards Council deferred the original effective date of January 1, 2016 of the said amendments until the International Accounting Standards Board (IASB) completes its broader review of the research project on equity accounting that may result in the simplification of accounting for such transactions and of other aspects of accounting for associates and joint ventures.

The Group is currently assessing the impact of adopting these amendments.

• Deferral of Certain Provisions of PIC Q&A 2018-12, *PFRS 15 Implementation Issues Affecting the Real Estate Industry* (as amended by PIC Q&As 2020-02 and 2020-04)
On February 14, 2018, the PIC issued PIC Q&A 2018-12 which provides guidance on some PFRS 15 implementation issues affecting the real estate industry. On October 25, 2018 and February 08, 2019, the Philippine SEC issued SEC MC Nos. 14-2018 and 3-2019, respectively, providing relief to the real estate industry by deferring the application of certain provisions of this PIC Q&A for a period of three years until December 31, 2020. On December 15, 2020, the Philippine SEC issued SEC MC No. 34-2020 which further extended the deferral of certain provisions of this PIC Q&A until December 31, 2023. A summary of the PIC Q&A provisions covered by the SEC deferral and the related deferral period follows:

		Deferral Period
a.	Assessing if the transaction price includes a significant	Until December 31,
	financing component as discussed in PIC Q&A 2018-12-D	2023
	(as amended by PIC Q&A 2020-04)	
b.	Treatment of land in the determination of the POC discussed	Until December 31,
	in PIC Q&A 2018-12-E	2023
c.	Treatment of uninstalled materials in the determination of the	Until December 31,
	POC discussed in PIC Q&A 2018-12-E (as amended by	2020
	PIC Q&A 2020-02)	
d.	Accounting for CUSA Charges discussed in PIC Q&A	Until December 31,
	No. 2018-12-H	2020

The SEC Memorandum Circulars also provided the mandatory disclosure requirements should an entity decide to avail of any relief. Disclosures should include:

- a. The accounting policies applied.
- b. Discussion of the deferral of the subject implementation issues in the PIC Q&A.
- c. Qualitative discussion of the impact on the financial statements had the concerned application guidelines in the PIC Q&A been adopted.
- d. Should any of the deferral options result into a change in accounting policy (e.g., when an entity excludes land and/or uninstalled materials in the POC calculation under the previous standard but opted to include such components under the relief provided by the circular), such accounting change will have to be accounted for under PAS 8, i.e., retrospectively, together with the corresponding required quantitative disclosures.

In November 2020, the PIC issued the following Q&As which provide additional guidance on the real estate industry issues covered by the above SEC deferrals:

- PIC Q&A 2020-04, which provides additional guidance on determining whether the transaction price includes a significant financing component
- PIC Q&A 2020-02, which provides additional guidance on determining which uninstalled materials should not be included in calculating the POC

After the deferral period, real estate companies would have to adopt PIC Q&A No. 2018-12 and any subsequent amendments thereto retrospectively or as the SEC will later prescribe.



The Group availed of the SEC reliefs to defer the above specific provisions of PIC Q&A No. 2018-12-D (as amended by PIC Q&A 2020-04). Had these provisions been adopted, the Group assessed that the impact would have been a mismatch between the POC of the real estate projects and right to an amount of consideration based on the schedule of payments provided for in the contract to sell might constitute a significant financing component. In case of the presence of significant financing component, the guidance should have been applied retrospectively and would have resulted in restatement of prior year consolidated financial statements. Adoption of this guidance would have impacted interest income, interest expense, revenue from real estate sales, installment contracts receivable, provision for deferred income tax, deferred tax asset or liability for all years presented, and the opening balance of retained earnings. The Group believes that the mismatch for its contracts to sell do not constitute a significant financing component based on the examples provided in the PIC letter dated November 11, 2020.

The above would have impacted the cash flows from operations and cash flows from financing activities for all years presented.

 IFRIC Agenda Decision on Over Time Transfer of Constructed Goods (PAS 23, Borrowing Cost) for the Real Estate Industry

In March 2019, the IFRIC issued an Agenda Decision clarifying the criteria for the capitalization of borrowing costs in relation to the construction of residential multi-unit real estate development which are sold to customers prior to the start of construction or completion of the development.

Paragraph 8 of PAS 23 allows the capitalization of borrowing costs that are directly attributable to the acquisition, construction or production of a qualifying asset. Paragraph 5 of PAS 23 defines a qualifying asset as an asset that takes a substantial period of time to get ready for its intended use or sale. The IFRIC Agenda Decision clarified that the related assets namely, installment contracts receivable, contract asset or real estate inventory, are not considered qualifying assets and therefore the corresponding borrowing cost may not be capitalized.

On February 11, 2020, the Philippine SEC issued MC No. 4-2020, providing relief to the real estate industry by deferring the mandatory implementation of the above IFRIC Agenda Decision until December 31, 2020. Further, on December 15, 2020, the Philippine SEC issued SEC MC No. 34-2020, which extends the relief on the application of the IFRIC Agenda Decision provided to the real estate industry until December 31, 2023. Effective January 1, 2024, real estate companies shall adopt the IFRIC Agenda Decision and any subsequent amendments thereto retrospectively or as the SEC will later prescribe. A real estate company may opt not to avail of the deferral and instead comply in full with the requirements of the IFRIC agenda decision.

The Group opted to avail of the relief as provided by the SEC. Had the Group adopted the IFRIC agenda decision, borrowing costs capitalized to real estate inventories related to projects with preselling activities should have been expensed out in the period incurred. This adjustment should have been applied retrospectively and would have resulted to restatement of prior year consolidated financial statements. A restatement would have impacted interest expense, cost of real estate sales, provision for deferred income tax, real estate inventories, deferred tax liability and opening balance of retained earnings.



• Deferral of PIC Q&A 2018-14, Accounting for Cancellation of Real Estate Sales (as amended by PIC Q&A 2020-05)

On June 27, 2018, PIC Q&A 2018-14 was issued providing guidance on accounting for cancellation of real estate sales. Under SEC MC No. 3-2019, the adoption of PIC Q&A No. 2018-14 was deferred until December 31, 2020. After the deferral period, real estate companies will adopt PIC Q&A No. 2018-14 and any subsequent amendments thereto retrospectively or as the SEC will later prescribe.

On November 11, 2020, PIC Q&A 2020-05 was issued which supersedes PIC Q&A 2018-14. This PIC Q&A adds a new approach where the cancellation is accounted for as a modification of the contract (i.e., from non-cancellable to being cancellable). Under this approach, revenues and related costs previously recognized shall be reversed in the period of cancellation and the inventory shall be reinstated at cost. PIC Q&A 2020-05 will have to be applied prospectively from approval date of the Financial Reporting Standards Council which was November 11, 2020.

The Group availed of the SEC relief to defer of adoption of this PIC Q&A until December 31, 2020. Currently, the Group records the repossessed inventory at cost.

As prescribed by SEC MC No. 34-2020, for financial reporting periods beginning on or after January 1, 2021, the availment of the above deferral will impact the Group's financial reporting during the period of deferral as follows:

a) The consolidated financial statements are not considered to be in accordance with PFRSs and should specify in the "Basis of Preparation of the Financial Statements" section of the consolidated financial statements the accounting framework as follows:

PFRSs, as modified by the application of the financial reporting reliefs issued and approved by the Securities and Exchange Commission in response to the COVID-19 pandemic particularly the assessment if the transaction price includes a significant financing component (as amended by PIC Q&A 2020-04).

- b) The Auditor's report will:
 - i. reflect in the Opinion paragraph that the consolidated financial statements are prepared in accordance with the compliance framework described in the notes to the consolidated financial statements; and,
 - ii. include an Emphasis of Matter paragraph to draw attention to the basis of accounting that has been used in the preparation of the consolidated financial statements.

Upon full adoption of the above deferred guidance, the accounting policies will have to be applied using full retrospective approach following the guidance under PAS 8, *Accounting Policies, Changes in Accounting Estimates and Errors*.

Current versus Noncurrent Classification

The Group presents assets and liabilities in consolidated statement of financial position based on current and noncurrent classification.



An asset is current when:

- Expected to be realized or intended to be sold or consumed in normal operating cycle;
- Held primarily for the purpose of trading;
- Expected to be realized within 12 months after reporting date; or,
- Cash or cash equivalents, unless restricted from being exchanged or used to settle a liability for at least 12 months after reporting date.

All other assets are classified as noncurrent.

A liability is current when:

- It is expected to be settled in the normal operating cycle;
- It is held primarily for the purpose of trading;
- It is due to be settled within 12 months after reporting date; or,
- There is no unconditional right to defer the settlement of the liability for at least 12 months after reporting date.

The Group classifies all other liabilities as noncurrent.

Deferred tax assets and liabilities are classified as noncurrent assets and noncurrent liabilities, respectively.

Fair Value Measurement

The Group measures financial assets designated at FVOCI and financial assets at FVPL at fair value at each reporting date.

Fair value is the price that would be received to sell an asset or paid to transfer a liability in an orderly transaction between market participants at the measurement date. The fair value measurement is based on the presumption that the transaction to sell the asset or transfer the liability takes place either:

- In the principal market for the asset or liability; or,
- In the absence of a principal market, in the most advantageous market for the asset or liability.

The principal or the most advantageous market must be accessible to by the Group.

The fair value of an asset or a liability is measured using the assumptions that market participants would use when pricing the asset or liability, assuming that market participants act in their economic best interest.

A fair value measurement of a non-financial asset takes into account a market participant's ability to generate economic benefits by using the asset in its highest and best use or by selling it to another market participant that would use the asset in its highest and best use.

The Group uses valuation techniques that are appropriate in the circumstances and for which sufficient data are available to measure fair value, maximizing the use of relevant observable inputs and minimizing the use of unobservable inputs.



All assets and liabilities for which fair value is measured or disclosed in the consolidated financial statements are categorized within the fair value hierarchy based on the lowest level input that is significant to the fair value measurement as a whole:

- Level 1 Quoted (unadjusted) market prices in active markets for identical assets or liabilities
- Level 2 Valuation techniques for which the lowest level input that is significant to the fair value measurement is directly or indirectly observable
- Level 3 Valuation techniques for which the lowest level input that is significant to the fair value measurement is unobservable

For assets and liabilities that are recognized in the consolidated financial statements on a recurring basis, the Group determines whether transfers have occurred between Levels in the hierarchy by re-assessing categorization (based on the lowest level input that is significant to the fair value measurement as a whole) at the end of each reporting period.

For the purpose of fair value disclosures, the Group has determined classes of assets and liabilities on the basis of the nature, characteristics and risks of the asset or liability and the level of the fair value hierarchy as explained above.

Cash and Cash Equivalents

Cash includes cash on hand and cash in banks. Cash equivalents are short-term, highly liquid investments that are readily convertible to known amounts of cash with original maturities of three (3) months or less from dates of placement and that are subject to insignificant risk of change in value.

Recognition and Measurement of Financial Instruments

Financial assets

a. Initial recognition

Financial assets are classified, at initial recognition, as either subsequently measured at amortized cost, at FVOCI, or at FVPL.

The classification of financial assets at initial recognition depends on the financial asset's contractual cash flow characteristics and the Group's business model for managing them. The Group initially measures a financial asset at its fair value plus, in the case of a financial asset not at FVPL, transaction costs. Trade receivables that do not contain a significant financing component or for which the Group has applied the practical expedient are measured at the transaction price determined under PFRS 15.

In order for a financial asset to be classified and measured at amortized cost or at FVOCI, it needs to give rise to cash flows that are 'solely payments of principal and interest' (SPPI) on the principal amount outstanding. This assessment is referred to as the SPPI test' and is performed at an instrument level.

The Group's business model for managing financial assets refers to how it manages its financial assets in order to generate cash flows. The business model determines whether cash flows will result from collecting contractual cash flows, selling the financial assets, or both.

Purchases or sales of financial assets that require delivery of assets within a time frame established by regulation or convention in the market place (regular way trades) are recognized on the trade date, i.e., the date that the Group commits to purchase or sell the asset.



The Group's financial assets comprise of financial assets at amortized cost, financial assets at FVPL and financial assets at FVOCI.

- b. Subsequent measurement Financial assets at amortized cost Financial assets are measured at amortized cost if both of the following conditions are met:
 - the asset is held within the Group's business model, the objective of which is to hold assets in order to collect contractual cash flows; and,
 - the contractual terms of the instrument give rise on specified dates to cash flows that are solely payments of principal and interest on the principal amount outstanding.

Financial assets at amortized cost are subsequently measured using the effective interest method and are subject to impairment. Gains and losses are recognized in profit or loss when the asset is derecognized, modified or impaired.

The Group classifies cash and cash equivalents, receivables, due from related parties, and refundable deposit as financial assets at amortized cost (see Notes 4, 6, 9 and 13).

c. Subsequent measurement - Financial assets designated at FVOCI with no recycling of cumulative gains and losses upon derecognition
Upon initial recognition, the Group can elect to classify irrevocably its equity investments as equity instruments designated at fair value through OCI when they meet the definition of equity under PAS 32, *Financial Instruments: Presentation* and are not held for trading. The classification is determined on an instrument-by-instrument basis.

Gains and losses on these financial assets are never recycled to profit or loss. Dividends are recognized as other income in the consolidated statement of income when the right of payment has been established, except when the Group benefits from such proceeds as a recovery of part of the cost of the financial asset, in which case, such gains are recorded in OCI. Equity instruments designated at fair value through OCI are not subject to impairment assessment.

The Group elected to classify irrevocably its quoted and non-listed equity investments under this category (see Note 9).

c. Subsequent measurement - Financial assets at FVPL Financial assets at fair value through profit or loss include financial assets held for trading, financial assets designated upon initial recognition at fair value through profit or loss, or financial assets mandatorily required to be measured at fair value. Financial assets are classified as held for trading if they are acquired for the purpose of selling or repurchasing in the near term. Derivatives, including separated embedded derivatives, are also classified as held for trading unless they are designated as effective hedging instruments. Financial assets with cash flows that are not solely payments of principal and interest are classified and measured at FVPL, irrespective of the business model. Notwithstanding the criteria for debt instruments to be classified at amortized cost or at FVOCI, as described above, debt instruments may be designated at FVPL on initial recognition if doing so eliminates, or significantly reduces, an accounting mismatch.

The Group measures its derivative as financial asset at FVPL and is carried in the consolidated statement of financial position at fair value, with net changes in fair value recognized in the consolidated statement of income (see Note 5).



d. Derecognition

A financial asset (or, where applicable, a part of a financial asset or part of a group of financial assets) is derecognized when:

- the right to receive cash flows from the asset has expired; or,
- the Group has transferred its right to receive cash flows from the asset or has assumed an obligation to pay the received cash flows in full without material delay to a third party under a pass-through arrangement; and either (i) the Group has transferred substantially all the risks and rewards of the asset, or (ii) the Group has neither transferred nor retained substantially all the risks and rewards of the asset, but has transferred control of the asset.

When the Group has transferred its rights to receive cash flows from an asset or has entered into a pass-through arrangement, it evaluates if, and to what extent, it has retained the risks and rewards of ownership. When it has neither transferred nor retained substantially all of the risks and rewards of the asset, nor transferred control of the asset, the Group continues to recognize the transferred asset to the extent of its continuing involvement. In that case, the Group also recognizes an associated liability. The transferred asset and the associated liability are measured on a basis that reflects the rights and obligations that the Group has retained.

Continuing involvement that takes the form of a guarantee over the transferred asset is measured at the lower of the original carrying amount of the asset and the maximum amount of consideration that the Group could be required to repay.

Financial liabilities

a. Initial recognition

Financial liabilities are classified, at initial recognition, either as financial liabilities at FVPL, loans and borrowings, payables, or as derivatives designated as hedging instruments in an effective hedge, as appropriate.

All financial liabilities are recognized initially at fair value and, in the case of loans and borrowings and payables, net of directly attributable transaction costs.

The Group's financial liabilities comprise of financial liabilities at amortized cost including accounts and other payables and other obligations that meet the above definition (other than liabilities covered by other accounting standards, such as pension liabilities, income tax payable, and other statutory liabilities).

b. Subsequent measurement – Payables, loans and borrowings

After initial recognition, interest-bearing loans and borrowings are subsequently measured at amortized cost using the EIR method. Gains and losses are recognized in profit or loss when the liabilities are derecognized as well as through the EIR amortization process.

Amortized cost is calculated by taking into account any discount or premium on acquisition and fees or costs that are an integral part of the EIR. The EIR amortization is included as finance costs in the consolidated statement of income.

This category generally applies to short-term and long-term debt.

c. Derecognition

A financial liability is derecognized when the obligation under the liability is discharged or canceled or has expired. When an existing financial liability is replaced by another from the same lender on substantially different terms, or the terms of an existing liability are substantially



modified, such an exchange or modification is treated as a derecognition of the original liability and the recognition of a new liability, and the difference in the respective carrying amounts is recognized in the consolidated statement of income.

Impairment of Financial Assets

The Group recognizes an allowance for ECLs for all debt instruments not held at FVPL. ECLs are based on the difference between the contractual cash flows due in accordance with the contract and all the cash flows that the Group expects to receive, discounted at an approximation of the original effective interest rate (EIR). The expected cash flows will include cash flows from the sale of collateral held or other credit enhancements that are integral to the contractual terms.

ECLs are recognized in two stages. For credit exposures for which there has not been a significant increase in credit risk since initial recognition, ECLs are provided for credit losses that result from default events that are possible within the next 12-months (a 12-month ECL). For those credit exposures for which there has been a significant increase in credit risk since initial recognition, a loss allowance is required for credit losses expected over the remaining life of the exposure, irrespective of the timing of the default (a lifetime ECL).

For receivables, except for receivables from related parties where the Group applies general approach, the Group applies a simplified approach in calculating ECLs. Therefore, the Group does not track changes in credit risk, but instead recognizes a loss allowance based on lifetime ECLs at each reporting date. The Group has established a provision matrix that is based on its historical credit loss experience, adjusted for forward-looking factors specific to the debtors and the economic environment.

For real estate, installment contracts receivable (ICR) and contract assets, the Group uses the vintage analysis for ECL by calculating the cumulative loss rates of a given ICR pool. It derives the probability of default from the historical data of a homogenous portfolio that share the same origination period. The information on the number of defaults during fixed time intervals of the accounts is utilized to create the probability model. It allows the evaluation of the loan activity from its origination period until the end of the contract period.

As these are future cash flows, these are discounted back to the time of default (i.e., is defined by the Group as upon cancellation of CTS) using the appropriate effective interest rate, usually being the original EIR or an approximation thereof.

For other financial assets such receivable from related parties, other receivables and refundable deposits, ECLs are recognized in two stages. For credit exposures for which there has not been a significant increase in credit risk since initial recognition, ECLs are provided for credit losses that result from default events that are possible within the next 12-months (a 12-month ECL). For those credit exposures for which there has been a significant increase in credit risk since initial recognition, a loss allowance is required for credit losses expected over the remaining life of the exposure, irrespective of the timing of the default (a lifetime ECL).

For cash and cash equivalents, the Group applies the low credit risk simplification. The probability of default and loss given defaults are publicly available and are considered to be low credit risk investments. It is the Group's policy to measure ECLs on such instruments on a 12-month basis. However, when there has been a significant increase in credit risk since origination, the allowance will be based on the lifetime ECL. The Group uses the ratings from Standard & Poor's (S&P), Moody's and Fitch to determine whether the debt instrument has significantly increased in credit risk and to estimate ECLs.



For short term investments, the Group applies the low credit risk simplification. At every reporting date, the Group evaluates whether debt instrument is considered to have low credit risk using all reasonable and supportable information that is available without undue cost or effort. In making that evaluation, the Group reassesses the internal credit rating of the debt instrument.

In addition, the Group considers that there has been a significant increase in credit risk when contractual payments are more than 30 days past due. A financial asset is written off when there is no reasonable expectation of recovering the contractual cash flows.

Deferred Financing Costs

Deferred financing costs represent debt issue costs arising from the fees incurred to obtain project financing. This is included in the initial measurement of the related debt. The deferred financing costs are treated as a discount on the related debt and are amortized using the effective interest method over the term of the related debt.

Offsetting of Financial Instruments

Financial assets and financial liabilities are offset and the net amount reported in the consolidated statement of financial position, if and only if, there is a currently enforceable legal right to offset the recognized amounts and there is an intention to settle on a net basis, to realize the asset and settle the liability simultaneously. The Group assesses that it has a currently enforceable right of offset if the right is not contingent on a future event, and is legally enforceable in the normal course of business, event of default, and event of insolvency or bankruptcy of the Group and all of the counterparties.

Inventories

Real Estate Held for Sale and Development

Real estate held for sale and development consists of condominium units and subdivision land for sale and development.

Condominium units and subdivision land for sale are carried at the lower of aggregate cost and net realizable value (NRV). Costs include acquisition costs of the land, plus costs incurred for the construction, development and improvement of residential units. Borrowing costs are capitalized while the development and construction of the real estate projects are in progress, and to the extent that these are expected to be recovered in the future. NRV is the estimated selling price in the ordinary course of business, less estimated costs of completion and the estimated costs necessary to make the sale.

Undeveloped land is carried at lower of cost and NRV.

The costs of inventory recognized in profit or loss on disposal is determined with reference to the specific costs incurred on the property sold and an allocation of any non-specific costs based on the relative size of the property sold.

Valuation allowance is provided for real estate held for sale and development when the NRV of the properties are less than their carrying amounts.

Coal Inventory

The cost of coal inventory is carried at the lower of cost and NRV. NRV is the estimated selling price in the ordinary course of business, less estimated costs necessary to make the sale for coal inventory. Cost is determined using the weighted average production cost method.



The cost of extracted coal includes all stripping costs and other mine related costs incurred during the period and allocated on per metric ton basis by dividing the total production cost with the total volume of coal produced. Except for shiploading cost, which is a period cost, all other production related costs are charged to production cost.

Nickel Ore Inventory

Nickel ore inventories are valued at the lower of cost and NRV. Cost of beneficiated nickel ore or nickeliferous laterite ore is determined by the moving average production cost and comprise of outside services, production overhead, personnel cost, and depreciation, amortization and depletion that are directly attributable in bringing the beneficiated nickel ore or nickeliferous laterite ore in its saleable condition. NRV for beneficiated nickel ore or nickeliferous laterite ore is the estimated selling price in the ordinary course of business, less estimated costs of completion and the estimated costs necessary to make the sale. Stockpile tonnages are verified by periodic surveys.

Materials in Transit

Cost is determined using the specific identification basis.

Equipment Parts, Materials and Supplies

The cost of equipment parts, materials and supplies is determined principally by the average cost method (either by moving average or weighted average production cost).

Equipment parts and supplies are transferred from inventories to property, plant and equipment when the use of such supplies is expected to extend the useful life of the asset and increase its economic benefit. Transfers between inventories to property, plant and equipment do not change the carrying amount of the inventories transferred and they do not change the cost of that inventory for measurement or disclosure purposes.

Equipment parts and supplies used for repairs and maintenance of the equipment are recognized in the consolidated statement of income when consumed.

NRV for supplies and fuel is the current replacement cost. For supplies and fuel, cost is also determined using the moving average method and composed of purchase price, transport, handling and other costs directly attributable to its acquisition. Any provision for obsolescence is determined by reference to specific items of stock. A regular review is undertaken to determine the extent of any provision or obsolescence.

Other assets

Other current and noncurrent assets, which are carried at cost, pertain to resources controlled by the Group as a result of past events and from which future economic benefits are expected to flow to the Group.

Advances to Suppliers and Contractors

Advances to suppliers and contractors are recognized in the consolidated statement of financial position when it is probable that the future economic benefits will flow to the Group and the assets has cost or value that can be measured reliably. These assets are regularly evaluated for any impairment in value. Current and noncurrent classification is determined based on the usage/realization of the asset to which it is intended for (e.g., inventory, investment property, property plant and equipment).



Value-added Tax (VAT)

Revenues, expenses, and assets are recognized net of the amount of VAT, if applicable. Input VAT pertains to the 12% indirect tax paid by the Group in the course of the Group's trade or business on local purchase of goods or services. Deferred input VAT pertains to input VAT on accumulated purchases of property, plant and equipment for each month amounting to ₱1.00 million or more. This is amortized over five (5) years or the life of the property, plant and equipment, whichever is shorter, in accordance with the Bureau of Internal Revenue (BIR) regulation. Output VAT pertains to the 12% tax due on the local sale of goods and services by the Group.

When VAT from sales of goods and/or services (output VAT) exceeds VAT passed on from purchases of goods or services (input VAT), the excess is recognized as payable in the consolidated statement of financial position. When VAT passed on from purchases of goods or services (input VAT) exceeds VAT from sales of goods and/or services (output VAT), the excess is recognized as an asset in the consolidated statement of financial position to the extent of the recoverable amount.

Investments in Associates and Joint Ventures

An associate is an entity in which the Group has significant influence and which is neither a subsidiary nor a joint venture. Significant influence is the power to participate in the financial and operating policy decisions of the investee, but is not control or joint control over those policies.

Joint venture is a type of joint arrangement whereby the parties that have joint control of the arrangement have rights to the net assets of the joint venture. Joint control is the contractually agreed sharing of control of an arrangement, which exists only when decisions about the relevant activities require unanimous consent of the parties sharing control.

The considerations made in determining significant influence or joint control are similar to those necessary to determine control over subsidiaries. The Group's investments in associates and joint ventures are accounted for using the equity method.

Under the equity method, the investments in associate or joint venture is initially recognized at cost. The carrying amount of the investment is adjusted to recognize changes in the Group's share of net assets of the associate or joint venture since the acquisition date. Goodwill relating to the associate or joint venture is included in the carrying amount of the investment and is neither amortized and is not tested for impairment individually.

The consolidated statement of income reflects the Group's share of the results of operations of the associate or joint venture. Any change in OCI of those investees is presented as part of the Group's OCI. In addition, when there has been a change recognized directly in the equity of the associate or joint venture, the Group recognizes its share of any changes, when applicable, in the consolidated statement of changes in equity. Unrealized gains and losses resulting from transactions between the Group and the associate or joint venture are eliminated to the extent of the interest in the associate or joint venture.

The aggregate of the Group's share of profit or loss of an associate and joint venture is shown on the face of the consolidated statement of income outside operating profit and represents profit or loss after tax and noncontrolling-interests in the subsidiaries of the associate or joint venture. If the Group's share of losses of an associate or a joint venture equals or exceeds its interest in the associate or joint venture, the Group discontinues recognizing its share to the extent of the interest in associate or joint venture.



The financial statements of the associate or joint venture are prepared for the same reporting period as the Group. When necessary, adjustments are made to bring the accounting policies in line with those of the Group.

Upon loss of significant influence over the associate or joint control over the joint venture, the Group measures and recognizes any retained investment at its fair value. Any difference between the carrying amount of the associate or joint venture upon loss of significant influence or joint control and the fair value of the retained investment and proceeds from disposal is recognized in consolidated statement of income.

Investment Properties

Investment properties comprise completed property and property under construction or redevelopment that are held to earn rentals or capital appreciation or both and that are not occupied by the Group.

Investment properties are measured initially at cost, including transaction costs. Subsequent to initial recognition, investment properties, except land, are stated at cost less accumulated depreciation and amortization and any impairment in value. Land is stated at cost less any impairment in value.

The carrying amount includes the cost of replacing part of an existing investment property at the time that cost is incurred if the recognition criteria are met and excludes the costs of day-to-day servicing of an investment property.

Investment properties are derecognized when either they have been disposed of or when the investment property is permanently withdrawn from use and no future economic benefit is expected from its disposal. The difference between the net disposal proceeds and the carrying amount of the asset is recognized in the consolidated statement of income in the period of derecognition.

Depreciation and amortization of investment properties are computed using the straight-line method over the estimated useful lives (EUL) of assets of 20 to 25 years.

The assets' residual value, useful life, and depreciation and amortization method are reviewed periodically to ensure that the period and method of depreciation and amortizations are consistent with the expected pattern of economic benefits from items of investment property.

A transfer is made to investment property when there is a change in use, evidenced by ending of owner-occupation, commencement of an operating lease to another party or ending of construction or development. A transfer is made from investment property when and only when there is a change in use, evidenced by commencement of owner-occupation or commencement of development with a view to sale. A transfer between investment property, owner-occupied property and inventory does not change the carrying amount of the property transferred nor does it change the cost of that property for measurement or disclosure purposes.

Exploration and Evaluation Assets and Mining Properties

Exploration and evaluation activity involves the search for mineral resources, the determination of technical feasibility and the assessment of commercial viability of an identified resource.

Exploration and evaluation activity includes:

- Researching and analyzing historical exploration data
- Gathering exploration data through geophysical studies
- Exploratory drilling and sampling



- Determining and examining the volume and grade of the resource
- Surveying transportation and infrastructure requirements
- Conducting market and finance studies

License costs paid in connection with a right to explore in an existing exploration area are capitalized and amortized over the term of the permit. Once the legal right to explore has been acquired, exploration and evaluation expenditure is charged to consolidated statement of income as incurred, unless the Group's management concludes that a future economic benefit is more likely than not to be realized. These costs include materials and fuel used, surveying costs, drilling costs and payments made to contractors.

In evaluating whether the expenditures meet the criteria to be capitalized, several different sources of information are used. The information that is used to determine the probability of future benefits depends on the extent of exploration and evaluation that has been performed.

Expenditure is transferred from 'Exploration and evaluation assets' to 'Mining properties' which is a subcategory of 'Property, plant and equipment' once the work completed to date supports the future development of the property and such development receives appropriate approvals. After transfer of the exploration and evaluation assets, all subsequent expenditure on the construction, installation or completion of infrastructure facilities is capitalized in 'Mining properties and equipment'.

Development expenditure is net of proceeds from the sale of ore extracted during the development phase.

Stripping Costs

As part of its mining operations, the Group incurs stripping (waste removal) costs both during the development phase and production phase of its operations. Stripping costs incurred in the development phase of a mine, before the production phase commences (development stripping), are capitalized as part of the cost of mining properties and subsequently amortized over its useful life using units-of-production method. The capitalization of development stripping costs ceases when the mine/component is commissioned and ready for use as intended by management.

After the commencement of production further development of the mine may require a phase of unusually high stripping that is similar in nature to development phase stripping. The costs of such stripping are accounted for in the same way as development stripping (as discussed above).

Stripping costs incurred during the production phase are generally considered to create two benefits, being either the production of inventory or improved access to the coal body to be mined in the future. Where the benefits are realized in the form of inventory produced in the period, the production stripping costs are accounted for as part of the cost of producing those inventories.

Where the benefits are realized in the form of improved access to ore to be mined in the future, the costs are recognized as a noncurrent asset, referred to as a stripping activity asset, if the following criteria are met:

- Future economic benefits (being improved access to the coal body) are probable;
- The component of the coal body for which access will be improved can be reasonably identified; and,
- The costs associated with the improved access can be reliably measured.



If all of the criteria are not met, the production stripping costs are charged to the consolidated statement of income as operating costs as they are incurred.

In identifying components of the body, the Group works closely with the mining operations department for each mining operation to analyze each of the mine plans. Generally, a component will be a subset of the total body, and a mine may have several components. The mine plans, and therefore the identification of components, can vary between mines for a number of reasons. These include, but are not limited to: the type of commodity, the geological characteristics of the ore/coal body, the geographical location, and/or financial considerations.

The stripping activity asset is initially measured at cost, which is the accumulation of costs directly incurred to perform the stripping activity that improves access to the identified component of ore/coal body, plus an allocation of directly attributable overhead costs. If incidental operations are occurring at the same time as the production stripping activity, but are not necessary for the production stripping activity to continue as planned, these costs are not included in the cost of the stripping activity asset. If the costs of the inventory produced and the stripping activity asset are not separately identifiable, a relevant production measure is used to allocate the production stripping costs between the inventory produced and the stripping activity asset. This production measure is calculated for the identified component of the ore/coal body and is used as a benchmark to identify the extent to which the additional activity of creating a future benefit has taken place.

The stripping activity asset is accounted for as an addition to, or an enhancement of, an existing asset, being the mine asset, and is included as part of 'Mining properties and equipment' under 'Property, plant and equipment' in the consolidated statement of financial position. This forms part of the total investment in the relevant cash generating unit (CGU), which is reviewed for impairment if events or changes of circumstances indicate that the carrying value may not be recoverable.

The stripping activity asset is subsequently depreciated using the units-of-production method over the life of the identified component of the coal body that became more accessible as a result of the stripping activity. Economically recoverable reserves, which comprise proven and probable reserves, are used to determine the expected useful life of the identified component of the ore/coal body. The stripping activity asset is then carried at cost less depreciation and any impairment losses.

Property, Plant and Equipment

Property, plant and equipment, except land, are stated at cost less accumulated depreciation, depletion and amortization, and any impairment in value. Land is stated at cost, less any impairment in value.

The initial cost of property, plant and equipment comprises its purchase price, including import duties, taxes and any directly attributable costs of bringing the asset to its working condition and location for its intended use. Costs also include decommissioning and site rehabilitation costs. Expenditures incurred after the property, plant and equipment have been put into operation, such as repairs and maintenance and overhaul costs, are normally charged to operations in the period in which the costs are incurred.

In situations where it can be clearly demonstrated that the expenditures have resulted in an increase in the future economic benefits expected to be obtained from the use of an item of property, plant and equipment beyond its originally assessed standard of performance, the expenditures are capitalized as additional cost of property, plant and equipment.



Construction-in-progress included in property, plant and equipment is stated at cost. This includes the cost of the construction of property, plant and equipment and other direct costs. Construction-in-progress is not depreciated until such time that the relevant assets are completed and put into operational use.

Depreciation, depletion and amortization of assets commences once the assets are put into operational use.

Depreciation, depletion and amortization of property, plant and equipment are calculated on a straight-line basis over the following EUL of the respective assets or the remaining contract period, whichever is shorter:

	Years
Land improvements	5-25
Power plant, buildings and building improvements	10-25
Equipment and machinery under "coal mining properties and	
equipment"	2-3
Equipment and machinery under "nickel mining properties and	
equipment"	2-5
Construction equipment, machinery and tools	5-10
Office furniture, fixtures and equipment	3-5
Transportation equipment	4-5
Leasehold improvements	5-7

The EUL and depreciation, depletion and amortization methods are reviewed periodically to ensure that the period and methods of depreciation, depletion and amortization are consistent with the expected pattern of economic benefits from items of property, plant and equipment.

An item of property, plant and equipment is derecognized upon disposal or when no future economic benefits are expected to arise from the continued use of the asset. Any gain or loss arising on derecognition of the asset (calculated as the difference between the net disposal proceeds and the carrying amount of the item) is included in the consolidated statement of income in the year the item is derecognized.

Coal and nickel mining properties are amortized using the units-of-production method. Coal and nickel mining properties consists of mine development costs, capitalized cost of mine rehabilitation and decommissioning (refer to accounting policy on "Provision for mine rehabilitation and decommissioning"), stripping costs (refer to accounting policy on "Stripping Costs") and mining rights. Mine development costs consist of capitalized costs previously carried under "Exploration and Evaluation Assets", which were transferred to property, plant and equipment upon start of commercial operations. Mining rights are expenditures for the acquisition of property rights that are capitalized.

The net carrying amount of mining properties is depleted using unit-of-production method based on the estimated economically, legal and environmental saleable reserves of the mine concerned which is based on the current market prices, and are written-off if the property is abandoned.

Mineable Ore Reserves

Mineable ore reserves are estimates of the amount of coal and nickel that can be economically and legally extracted from the Group's mining properties. The Group estimates its mineable ore reserves based on information compiled by appropriately qualified persons relating to the geological data on the size, depth and shape of the mineable ore body, and require complex geological judgments to



interpret the data. The estimation of recoverable reserves is based upon factors such as estimates of foreign exchange rates, commodity prices, future capital requirements, and production costs along with geological assumptions and judgments made in estimating the size and grade of the mineable ore body. Changes in the reserve or resource estimates may impact the amortization of mine properties included as part of 'Mining properties and equipment' under 'Property, plant and equipment'.

Intangible Assets

Intangible assets and software costs acquired separately are capitalized at cost and are shown as part of the "Other noncurrent assets" account in the consolidated statement of financial position. Following initial recognition, intangible assets are measured at cost less accumulated amortization and provisions for impairment losses, if any. The useful lives of intangible assets with finite life are assessed at the individual asset level. Intangible assets with finite life are amortized over their EUL. The periods and method of amortization for intangible assets with finite useful lives are reviewed annually or earlier where an indicator of impairment exists.

Costs incurred to acquire and bring the computer software (not an integral part of its related hardware) to its intended use are capitalized as part of intangible assets. These costs are amortized over their EUL ranging from three (3) to five (5) years. Costs directly associated with the development of identifiable computer software that generate expected future benefits to the Group are recognized as intangible assets. All other costs of developing and maintaining computer software programs are recognized as expense when incurred.

Gains or losses arising from the derecognition of an intangible asset are measured as the difference between the net disposal proceeds and the carrying amount of the asset and are recognized in the consolidated statement of income when the asset is derecognized.

Research and Development Costs

Research costs are expensed as incurred. Development expenditures on an individual project are recognized as an intangible asset when the Group can demonstrate:

- The technical feasibility of completing the intangible asset so that the asset will be available for use or sale
- Its intention to complete and its ability to use or sell the asset
- How the asset will generate future economic benefits
- The availability of resources to complete the asset
- The ability to measure reliably the expenditure during development
- The ability to use the intangible asset generated

Following initial recognition of the development expenditure as an asset, the asset is carried at cost less any accumulated amortization and accumulated impairment losses. Amortization of the asset begins when development is complete and the asset is available for use. It is amortized over the period of expected future benefit. Amortization is recorded as part of cost of sales in the consolidated statement of income. During the period of development, the asset is tested for impairment annually.

Impairment of Nonfinancial Assets

This accounting policy applies primarily to the Group's property, plant and equipment, investment properties, investments in associates and joint ventures, right-of-use assets and intangible assets.

Property, Plant and Equipment, Investment Properties, Right-of-Use Assets and Intangible Assets The Group assesses at each reporting date whether there is an indication that these assets may be impaired. If any such indication exists, or when an annual impairment testing for an asset is required,



the Group makes an estimate of the asset's recoverable amount. An asset's recoverable amount is the higher of an asset's or cash generating unit's fair value less cost to sell and its value in use and is determined for an individual asset, unless the asset does not generate cash inflows that largely independent of those from other assets or group of assets. Where the carrying amount of an asset exceeds its recoverable amount, the asset is considered impaired and is written down to its recoverable amount. In assessing value-in-use, the estimated future cash flows are discounted to their present value using a pre-tax discount rate that reflects current market assessments of the time value of money and the risks specific to the asset.

A previously recognized impairment loss is reversed only if there has been a change in the estimates used to determine the asset's recoverable amount since the last impairment loss was recognized. If that is the case, the carrying amount of the asset is increased to its recoverable amount. That increased amount cannot exceed the carrying amount that would have been determined, net of depreciation, depletion and amortization, had no impairment loss been recognized for the asset in prior years. Such reversal is recognized in the consolidated statement of income unless the asset is carried at revalued amount, in which case the reversal is treated as a revaluation increase.

Exploration and evaluation assets

Exploration and evaluation assets are assessed for impairment when facts and circumstances suggest that the carrying amount of an exploration and evaluation assets may exceed its recoverable amount. Under PFRS 6 one or more of the following facts and circumstances could indicate that an impairment test is required. The list is not intended to be exhaustive: (a) the period for which the entity has the right to explore in the specific area has expired during the period or will expire in the near future, and is not expected to be renewed; (b) substantive expenditure on further exploration for and evaluation of mineral resources in the specific area is neither budgeted nor planned; (c) exploration for and evaluation of mineral resources in the specific area have not led to the discovery of commercially viable quantities of mineral resources and the entity has decided to discontinue such activities in the specific area; and (d) sufficient data exist to indicate that, although a development in the specific area is likely to proceed, the carrying amount of the exploration and evaluation assets is unlikely to be recovered in full from successful development or by sale.

Investments in associates and joint ventures

For investments in associates and joint ventures, after application of the equity method, the Group determines whether it is necessary to recognize any additional impairment loss with respect to the Group's net investment in the investee companies. The Group determines at each reporting date whether there is any objective evidence that the investment in associates or jointly controlled entities is impaired. If this is the case, the Group calculates the amount of impairment as being the difference between the carrying value and the recoverable amount of the investee company and recognizes the difference in the consolidated statement of income.

Liabilities for Purchased Land

Liabilities for purchased of land represents unpaid portion of the acquisition costs of raw land for future development, including other costs and expenses incurred to effect the transfer of title of the property. Noncurrent portion of the carrying amount is discounted using the applicable interest rate for similar type of liabilities at the inception of the transactions.

Equity

Capital Stock

Capital stock consists of common and preferred shares which are measured at par value for all shares issued. When the Group issues more than one class of stock, a separate account is maintained for each class of stock and the number of shares issued.



When the shares are sold at a premium, the difference between the proceeds and the par value is credited to 'Additional paid-in capital' account. When shares are issued for a consideration other than cash, the proceeds are measured by the fair value of the consideration received. Direct cost incurred related to the equity issuance, such as underwriting, accounting and legal fees, printing costs and taxes are charged to 'Additional paid-in capital' account.

Treasury Shares

Treasury shares pertains to own equity instruments which are reacquired and are carried at cost and are deducted from equity. No gain or loss is recognized in profit or loss on the purchase, sale, issue or cancellation of the Parent Company's own equity instruments. When the shares are retired, the capital stock account is reduced by its par value and excess of cost over par value upon retirement is debited to additional paid-in capital to the extent of the specific or average additional paid in capital when the shares were issued and to retained earnings for the remaining balance.

Retained Earnings

Retained earnings represent accumulated earnings of the Group, and any other adjustments to it as required by other standards, less dividends declared. The individual accumulated earnings of the subsidiaries are available for dividend declaration when these are declared as dividends by the subsidiaries as approved by their respective BOD.

Dividends on common shares are deducted from retained earnings when declared and approved by the BOD or shareholders of the Parent Company. Dividends payable are recorded as liability until paid. Dividends for the year that are declared and approved after the reporting date, if any, are dealt with as an event after the reporting date and disclosed accordingly.

Business Combinations and Goodwill

Business combinations are accounted for using the acquisition method. The cost of an acquisition is measured as the aggregate of the consideration transferred, measured at acquisition date fair value and the amount of any NCI in the acquiree. For each business combination, the acquirer measures the NCI in the acquiree either at fair value or at the proportionate share of the acquiree's identifiable net assets. Acquisition costs incurred are charged to expense and included in operating expenses in the consolidated statement of income.

When the Group acquires a business, it assesses the financial assets and financial liabilities assumed for appropriate classification and designation in accordance with the contractual terms, economic circumstances and pertinent conditions as at the acquisition date. This includes the separation of embedded derivatives in host contracts by the acquiree.

If the business combination is achieved in stages, the acquisition date fair value of the acquirer's previously held equity interest in the acquiree is remeasured to fair value at the acquisition date through consolidated statement of income. Any contingent consideration to be transferred by the acquirer will be recognized at fair value at the acquisition date. Subsequent changes to the fair value of the contingent consideration, which is deemed to be an asset or liability, will be recognized in accordance with PFRS 9 either in consolidated statement of income or as a change to OCI. If the contingent consideration is not within the scope of PFRS 9, it is measured in accordance with the appropriate PFRS. Contingent consideration that is classified as equity is not measured and subsequent settlement is accounted for within equity.



Goodwill is initially measured at costs being the excess of the aggregate of the consideration transferred and the amount recognized for noncontrolling-interests and any previous interest held over the net identifiable assets acquired and liabilities assumed. If the consideration is lower than the fair value of the net assets of the subsidiary acquired, the difference is recognized in consolidated statement of income.

After initial recognition, goodwill is measured at costs less any accumulated impairment losses. For the purpose of impairment testing, goodwill acquired in a business combination is, from the acquisition date, allocated to each of the Group's cash-generating units that are expected to benefit from the combination, irrespective of whether other assets or liabilities of the acquiree are assigned to those units.

Where goodwill forms part of a cash-generating unit and part of the operation within that unit is disposed of, the goodwill associated with the operation disposed of is included in the carrying amount of the operation when determining the gain or loss on disposal of the operation. Goodwill disposed of in this circumstance is measured based on the relative values of the operation disposed of and the portion of the cash-generating unit retained.

If the initial accounting for a business combination can be determined only provisionally by the end of the period in which the combination is effected because either the fair values to be assigned to the acquiree's identifiable assets, liabilities or contingent liabilities or the cost of the combination can be determined only provisionally, the acquirer shall account for the combination using those provisional values. The acquirer shall recognize any adjustments to those provisional values as a result of completing the initial accounting within 12 months of the acquisition date as follows: (i) the carrying amount of the identifiable asset, liability or contingent liability that is recognized or adjusted as a result of completing the initial accounting shall be calculated as if its fair value at the acquisition date had been recognized from that date; (ii) goodwill or any gain recognized shall be adjusted by an amount equal to the adjustment to the fair value at the acquisition date of the identifiable asset, liability or contingent liability being recognized or adjusted; and (iii) comparative information presented for the periods before the initial accounting for the combination is complete shall be presented as if the initial accounting has been completed from the acquisition date.

Asset Acquisitions

To assess whether a transaction is the acquisition of a business, the Group applies first a quantitative concentration test (also known as a screening test). The Group is not required to apply the test but may elect to do so separately for each transaction or other event. If the concentration test is met, the set of activities and assets is determined not to be a business and no further assessment is required. Otherwise, or if the Group elects not to apply the test, the Group will perform the qualitative analysis of whether an acquired set of assets and activities includes at a minimum, an input and a substantive process that together significantly contribute to the ability to create outputs.

If the assets acquired and liabilities assumed in an acquisition transaction do not constitute a business as defined under PFRS 3, the transaction is accounted for as an asset acquisition. The Group identifies and recognizes the individual identifiable assets acquired (including those assets that meet the definition of, and recognition criteria for, intangible assets) and liabilities assumed. The acquisition cost is allocated to the individual identifiable assets and liabilities on the basis of their relative fair values at the date of purchase. Such transaction or event does not give rise to goodwill. Where the Group acquires a controlling interest in an entity that is not a business, but obtains less than 100% of the entity, after it has allocated the cost to the individual assets acquired, it notionally grosses up those assets and recognizes the difference as non-controlling interests.



When the Group obtains control over a previously held joint operation, and the joint operation does not constitute a business, the transaction is also accounted for as an asset acquisition which does not give rise to goodwill. The acquisition cost to obtain control of the joint operation is allocated to the individual identifiable assets acquired and liabilities assumed, including the additional share of any assets and liabilities previously held or incurred jointly, on the basis of their relative fair values at the date of purchase. Previously held assets and liabilities of the joint operation should remain at their carrying amounts immediately before the transaction.

Revenue and Cost recognition

Revenue from contract with customers

The Group is primarily engaged in general construction, coal and nickel mining, power generation, real estate development, water concession and manufacturing. Revenue from contracts with customers is recognized when control of the goods or services are transferred to the customer at an amount that reflects the consideration to which the Group expects to be entitled in exchange for those goods or services. The Group has concluded that it is acting as principal in all of its significant revenue arrangements since it is the primary obligor in these revenue arrangements. The following specific recognition criteria must also be met before revenue is recognized:

Revenue recognized at a point in time

Coal Mining

Revenue is recognized when control passes to the customer, which occurs at a point in time when the coal is physically transferred onto a vessel or other delivery mechanism. The revenue is measured at the amount to which the Group expects to be entitled, being the price expected to be received upon final billing, and a corresponding trade receivable is recognized.

Revenue from local and export coal sales are denominated in Philippine Peso and US Dollar (US\$), respectively.

Cost of coal includes directly related production costs such as materials and supplies, fuel and lubricants, labor costs including outside services, depreciation and amortization, cost of decommissioning and site rehabilitation, and other related production overhead. These costs are recognized when incurred.

Nickel Mining

Revenue is recognized when control passes to the customer, which occurs at a point in time when the beneficiated nickel ore/nickeliferous laterite ore is physically transferred onto a vessel or onto the buyer's vessel.

Cost of nickel includes cost of outside services, production overhead, personnel cost and depreciation, amortization and depletion that are directly attributable in bringing the inventory to its saleable condition. These are recognized in the period when the goods are delivered.

Sales and services

Revenue from room use, food and beverage sales and other services are recognized when the related sales and services are rendered.

Merchandise Sales

Revenue from merchandise sales is recognized upon delivery of the goods to and acceptance by the buyer and when the control is passed on to the buyers.



Revenue recognized over time using output method

• Real Estate Sales

The Group derives its real estate revenue from sale of lots, house and lot and condominium units. Revenue from the sale of these real estate projects under pre-completion stage are recognized over time during the construction period using the percentage of completion or (POC) since based on the terms and conditions of its contract with the buyers, the Group's performance does not create an asset with an alternative use and the Group has an enforceable right to payment for performance completed to date.

In measuring the progress of its performance obligation over time, the Group uses the output method. The Group recognizes revenue on the basis of direct measurements of the value to customers of the goods or services transferred to date, relative to the remaining goods or services promised under the contract. Progress is measured using survey of performance completed to date. This is based on the monthly project accomplishment report prepared by project engineers, and reviewed and approved by area managers under construction department which integrates the surveys of performance to date of the construction activities for both subcontracted and those that are fulfilled by the developer itself.

Any excess of progress of work over the right to an amount of consideration that is unconditional, recognized as installment contract receivables, under "Receivables", is included in the "Contract asset" account in the asset section of the consolidated statement of financial position.

Any excess of collections over the total of recognized installment contract receivables is included in the "Contract liabilities" account in the liabilities section of the consolidated statement of financial position. The impact of the significant financing component on the transaction price has not been considered since the Group availed of the relief granted by the SEC under MC Nos. 14-2018 for the implementation issues of PFRS 15 affecting the real estate industry. Under the SEC MC No. 34-2020, the relief has been extended until December 31, 2023.

The Group recognizes costs relating to satisfied performance obligations as these are incurred taking into consideration the contract fulfillment assets such as land and connection fees. These include costs of land, land development costs, building costs, professional fees, depreciation, permits and licenses and capitalized borrowing costs. These costs are allocated to the saleable area, with the portion allocable to the sold area being recognized as costs of sales while the portion allocable to the unsold area being recognized as part of real estate inventories.

In addition, the Group recognizes as an asset these costs that give rise to resources that will be used in satisfying performance obligations in the future and that are expected to be recovered.

Electricity Sales

Revenue from sale of electricity is derived from its primary function of providing and selling electricity to customers of the generated and purchased electricity. The Group recognizes revenue from contract energy sales over time, using output method measured principally on actual energy delivered each month.

Revenue from spot electricity sales is derived from the sale to the spot market of excess generated electricity over the contracted energy using price determined by the spot market, also known as Wholesale Electricity Spot Market (WESM), the market where electricity is traded, as mandated by Republic Act (RA) No. 9136 of the Department of Energy (DOE). Revenue is recognized over time using output method measured principally on actual excess generation delivered to the grid and sold to WESM.



Under PFRS 15, the Group has concluded that revenue should be recognized over time since the customer simultaneously receives and consumes the benefits as the seller supplies power. In this case, any fixed capacity payments for the entire contract period is determined at contract inception and is recognized over time. The Group has concluded that revenue should be recognized over time and will continue to recognize revenue based on amounts billed.

Cost of electricity sales includes costs directly related to the production and sale of electricity such as cost of coal, coal handling expenses, bunker, lube, diesel, depreciation and other related production overhead costs. Cost of electricity sales are recognized at the time the related coal, bunker, lube and diesel inventories are consumed for the production of electricity. Cost of electricity sales also includes electricity purchased from the spot market and the related market fees. It is recognized as cost when the Group receives the electricity and simultaneously sells to its customers.

Revenue recognized over time using input method

• Construction Contracts

Revenue from construction contracts are recognized over time (POC) using the input method. Input method recognizes revenue on the basis of the entity's efforts or inputs to the satisfaction of a performance obligation. Progress is measured based on actual resources consumed such as materials, labor hours expended and actual overhead incurred relative to the total expected inputs to the satisfaction of that performance obligation, or the total estimated costs of the project. The Group uses the cost accumulated by the accounting department to determine the actual resources used. Input method exclude the effects of any inputs that do not depict the entity's performance in transferring control of goods or services to the customer.

Contract costs include all direct materials and labor costs and those indirect costs related to contract performance. Expected losses on onerous contracts are recognized immediately when it is probable that the total unavoidable contract costs will exceed total contract revenue. The amount of such loss is determined irrespective of whether or not work has commenced on the contract; the stage of completion of contract activity; or the amount of profits expected to arise on other contracts, which are not treated as a single construction contract. Changes in contract performance, contract conditions and estimated profitability, including those arising from contract penalty provisions and final contract settlements that may result in revisions to estimated costs and gross margins are recognized in the year in which the changes are determined. Profit incentives are recognized as revenue when their realization is reasonably assured.

The asset "Costs and estimated earnings in excess of billings on uncompleted contracts", which is presented under "Contract assets", represents total costs incurred and estimated earnings recognized in excess of amounts billed. The liability "Billings in excess of costs and estimated earnings on uncompleted contracts", which is presented under "Contract liabilities", represents billings in excess of total costs incurred and estimated earnings recognized. Contract retention receivables are presented as part of "Trade receivables" under the "Receivables" account in the consolidated statement of financial position.

Contract Balances

Receivables

A receivable represents the Group's right to an amount of consideration that is unconditional (i.e., only the passage of time is required before payment of the consideration is due).



Contract assets

A contract asset is the right to consideration in exchange for goods or services transferred to the customer. If the Group performs by transferring goods or services to a customer before the customer pays consideration or before payment is due, a contract asset is recognized for the earned consideration that is conditional.

For the Group's real estate segment, contract assets are initially recognized for revenue earned from development of real estate projects as receipt of consideration is conditional on successful completion of development. Upon completion of development and acceptance by the customer, the amounts recognized as contract assets are reclassified to receivables. It is recognized as "contract asset" account in the consolidated statement of financial position.

For the Group's construction segment, contract asset arises from the total contract costs incurred and estimated earnings recognized in excess of amounts billed.

A receivable (e.g., ICR, receivable from construction contracts), represent the Group's right to an amount of consideration that is unconditional (i.e., only the passage of time is required before payment of consideration is due).

Costs to obtain contract

The incremental costs of obtaining a contract with a customer are recognized as an asset if the Group expects to recover them. The Group's commission payments to brokers and marketing agents on the sale of pre-completed real estate units are deferred when recovery is reasonably expected and are charged to expense in the period in which the related revenue is recognized as earned. Commission expense is included in the "Cost of Sales and Services - Real estate sales" account in the consolidated statement of income. Capitalized cost to obtain a contract is included in 'Other current and noncurrent assets' account in the consolidated statement of financial position.

Contract liabilities

A contract liability is the obligation to transfer goods or services to a customer for which the Group has received consideration (or an amount of consideration is due) from the customer. If a customer pays consideration before the Group transfers goods or services to the customer, a contract liability is recognized when the payment is made or the payment is due (whichever is earlier). Contract liabilities are recognized as revenue when the Group performs under the contract.

For the Group's real estate segment, contract liability arises when the payment is made or the payment is due (whichever is earlier) from customers before the Group transfers goods or services to the customer. Contract liabilities are recognized as revenue when the Group performs (generally measured through POC) under the contract. The contract liabilities also include payments received by the Group from the customers for which revenue recognition has not yet commenced.

For the Group's construction segment, contract liability arises from billings in excess of total costs incurred and estimated earnings recognized.

Contract fulfillment assets

Contract fulfillment costs are divided into: (i) costs that give rise to an asset; and (ii) costs that are expensed as incurred. When determining the appropriate accounting treatment for such costs, the Group firstly considers any other applicable standards. If those standards preclude capitalization of a particular cost, then an asset is not recognized under PFRS 15.



If other standards are not applicable to contract fulfillment costs, the Group applies the following criteria which, if met, result in capitalization: (i) the costs directly relate to a contract or to a specifically identifiable anticipated contract; (ii) the costs generate or enhance resources of the entity that will be used in satisfying (or in continuing to satisfy) performance obligations in the future; and (iii) the costs are expected to be recovered. The assessment of these criteria requires the application of judgement, in particular when considering if costs generate or enhance resources to be used to satisfy future performance obligations and whether costs are expected to be recoverable.

The Group's contract fulfillment assets pertain to connection fees and land acquisition costs as included in the 'Inventory' account in the consolidated statement of financial position.

Amortization, derecognition and impairment of contract fulfillment assets and capitalized costs to obtain a contract

The Group amortizes contract fulfillment assets and capitalized costs to obtain a contract to cost of sales over the expected construction period using percentage of completion following the pattern of real estate revenue recognition. The amortization is included within cost of sales.

A contract fulfillment asset or capitalized costs to obtain a contract is derecognized either when it is disposed of or when no further economic benefits are expected to flow from its use or disposal.

At each reporting date, the Group determines whether there is an indication that contract fulfillment asset or capitalized cost to obtain a contract may be impaired. If such indication exists, the Group makes an estimate by comparing the carrying amount of the assets to the remaining amount of consideration that the Group expects to receive, less the costs that relate to providing services under the relevant contract. In determining the estimated amount of consideration, the Group uses the same principles as it does to determine the contract transaction price, except that any constraints used to reduce the transaction price will be removed for the impairment test.

Where the relevant costs or specific performance obligations are demonstrating marginal profitability or other indicators of impairment, judgement is required in ascertaining whether or not the future economic benefits from these contracts are sufficient to recover these assets. In performing this impairment assessment, management is required to make an assessment of the costs to complete the contract. The ability to accurately forecast such costs involves estimates around cost savings to be achieved over time, anticipated profitability of the contract, as well as future performance against any contract-specific performance indicators that could trigger variable consideration, or service credits.

Where a contract is anticipated to make a loss, these judgements are also relevant in determining whether or not an onerous contract provision is required and how this is to be measured.

Other Revenue and Income Recognition

Forfeitures and cancellation of real estate contracts

Income from forfeited reservation and collections is recognized when the deposits from potential buyers are deemed nonrefundable due to prescription of the period for entering into a contracted sale. Such income is also recognized, subject to the provisions of Republic Act 6552, *Realty Installment Buyer Act*, upon prescription of the period for the payment of required amortizations from defaulting buyers.

Income from commissioning

Income from commissioning pertains to the excess of proceeds from the sale of electricity produced during the testing and commissioning of the power plant over the actual cost incurred to perform the testing and commissioning.



Dividend income

Dividend income is recognized when the Group's right to receive payment is established, which is generally when shareholders approve the dividend.

Rental income

Rental income arising from operating leases on investment properties and construction equipment is accounted for on a straight-line basis over the lease terms.

Interest income

Interest income is recognized as interest accrues using the effective interest method.

Operating Expenses

Operating expenses are expenses that arise in the ordinary course of operations of the Group. These usually take the form of an outflow or depletion of assets such as cash and cash equivalents, supplies, investment properties and property, plant and equipment. Expenses are recognized in the consolidated statement of income when incurred.

Borrowing Costs

Borrowing costs directly attributable to the acquisition, construction or production of an asset that necessarily takes a substantial period of time to get ready for its intended use or sale are capitalized as part of the cost of the respective assets. All other borrowing costs are expensed in the period they occur. Borrowing costs consist of interest that an entity incurs in connection with the borrowing of funds.

The interest capitalized is calculated using the Group's weighted average cost of borrowings after adjusting for borrowings associated with specific developments. Where borrowings are associated with specific developments, the amounts capitalized is the gross interest incurred on those borrowings less any investment income arising on their temporary investment. Interest is capitalized from the commencement of the development work until the date of practical completion. The capitalization of borrowing costs is suspended if there are prolonged periods when development activity is interrupted. Borrowing costs are also capitalized on the purchased cost of a site property acquired specially for development but only where activities necessary to prepare the asset for development are in progress.

Foreign Currency Translations and Transactions

The consolidated financial statements are presented in Philippine Peso. Each entity in the Group determines its own functional currency and items included in the consolidated financial statements of each entity are measured using that functional currency.

Transactions in foreign currencies are initially recorded in the functional currency rate at the date of the transaction. Monetary assets and liabilities denominated in foreign currencies are retranslated at the functional currency closing rate at the reporting date. All differences are taken to consolidated statement of income. Non-monetary items that are measured in terms of historical cost in foreign currency are translated using the exchange rates as at the dates of initial transactions. Non-monetary items measured at fair value in a foreign currency are translated using the exchange rates at the date when the fair value was determined.

Pension Cost

The Group has a noncontributory defined benefit multi-employer retirement plan.

The net defined benefit liability or asset is the aggregate of the present value of the defined benefit obligation at the end of the reporting period reduced by the fair value of plan assets (if any), adjusted for any effect of limiting a net defined benefit asset to the asset ceiling. The asset ceiling is the



present value of any economic benefits available in the form of refunds from the plan or reductions in future contributions to the plan.

The cost of providing benefits under the defined benefit plans is actuarially determined using the projected unit credit method.

Defined benefit costs comprise the following:

- Service cost
- Net interest on the net defined benefit liability or asset
- Remeasurements of net defined benefit liability or asset

Service costs which include current service costs, past service costs and gains or losses on non-routine settlements are recognized as expense in profit or loss. Past service costs are recognized when plan amendment or curtailment occurs. These amounts are calculated periodically by independent qualified actuaries.

Net interest on the net defined benefit liability or asset is the change during the period in the net defined benefit liability or asset that arises from the passage of time which is determined by applying the discount rate based on government bonds to the net defined benefit liability or asset. Net interest on the net defined benefit liability or asset is recognized as expense or income in profit or loss.

Remeasurements comprising actuarial gains and losses, return on plan assets and any change in the effect of the asset ceiling (excluding net interest on defined benefit liability) are recognized immediately in other comprehensive income in the period in which they arise. Remeasurements are not reclassified to profit or loss in subsequent periods.

Plan assets are assets that are held by a long-term employee benefit fund or qualifying insurance policies. Plan assets are not available to the creditors of the Group, nor can they be paid directly to the Group. Fair value of plan assets is based on market price information. When no market price is available, the fair value of plan assets is estimated by discounting expected future cash flows using a discount rate that reflects both the risk associated with the plan assets and the maturity or expected disposal date of those assets (or, if they have no maturity, the expected period until the settlement of the related obligations). If the fair value of the plan assets is higher than the present value of the defined benefit obligation, the measurement of the resulting defined benefit asset is limited to the present value of economic benefits available in the form of refunds from the plan or reductions in future contributions to the plan.

The Group's right to be reimbursed of some or all of the expenditure required to settle a defined benefit obligation is recognized as a separate asset at fair value when and only when reimbursement is virtually certain.

Termination benefit

Termination benefits are employee benefits provided in exchange for the termination of an employee's employment as a result of either an entity's decision to terminate an employee's employment before the normal retirement date or an employee's decision to accept an offer of benefits in exchange for the termination of employment.

A liability and expense for a termination benefit is recognized at the earlier of when the entity can no longer withdraw the offer of those benefits and when the entity recognizes related restructuring costs. Initial recognition and subsequent changes to termination benefits are measured in accordance with the nature of the employee benefit, as either post-employment benefits, short-term employee benefits, or other long-term employee benefits.



Employee leave entitlement

Employee entitlements to annual leave are recognized as a liability when they are accrued to the employees. The undiscounted liability for leave expected to be settled wholly before twelve months after the end of the annual reporting period is recognized for services rendered by employees up to the end of the reporting period.

Leases effective January 1, 2019

The Group assesses at contract inception whether a contract is, or contains, a lease. That is, if the contract conveys the right to control the use of an identified asset for a period of time in exchange for consideration.

The Group as a lessor

Leases where the Group retains substantially all the risks and benefits of ownership of the asset are classified as operating leases. Initial direct costs incurred in negotiating an operating lease are added to the carrying amount of the leased asset and recognized over the lease term on the same bases as rental income. Contingent rents are recognized as revenue in the period in which they are earned.

The Group as a lessee

Except for short-term leases and leases of low-value assets, the Group applies a single recognition and measurement approach for all leases. The Group recognizes lease liabilities to make lease payments and right-of-use assets representing the right to use the underlying assets.

Right-of-use assets

The Group recognizes right-of-use assets at the commencement date of the lease (i.e., the date the underlying asset is available for use). Right-of-use assets are measured at cost, less any accumulated depreciation and impairment losses, and adjusted for any remeasurement of lease liabilities. The cost of right-of-use assets includes the amount of lease liabilities recognized, initial direct costs incurred, and lease payments made at or before the commencement date. Right-of-use assets are depreciated on a straight-line basis over the shorter of the lease term and the estimated useful lives of the underlying assets.

"Right-of-use assets" are presented under noncurrent assets in the consolidated statement of financial position.

Lease liabilities

At the commencement date of the lease, the Group recognizes lease liabilities measured at the present value of lease payments to be made over the lease term. The lease payments include fixed payments (including in-substance fixed payments) less any lease incentives receivable, variable lease payments that depend on an index or a rate, and amounts expected to be paid under residual value guarantees. The lease payments also include the exercise price of a purchase option reasonably certain to be exercised by the Group and payments of penalties for terminating the lease, if the lease term reflects the Group exercising the option to terminate. Variable lease payments that do not depend on an index or a rate are recognized as expenses (unless they are incurred to produce inventories) in the period in which the event or condition that triggers the payment occurs.

In calculating the present value of lease payments, the Group uses its incremental borrowing rate at the lease commencement date because the interest rate implicit in the lease is not readily determinable. After the commencement date, the amount of lease liabilities is increased to reflect the accretion of interest and reduced for the lease payments made. In addition, the carrying amount of lease liabilities is remeasured if there is a modification, a change in the lease term, a change in the lease payments



(e.g., changes to future payments resulting from a change in an index or rate used to determine such lease payments) or a change in the assessment of an option to purchase the underlying asset.

Short-term leases

The Group applies the short-term lease recognition exemption to its leases of office spaces, storage and warehouse spaces that have lease term of 12 months or less from the commencement date and do not contain a purchase option. Lease payments on these short-term leases are recognized as expense on a straight-line basis over the lease term.

Leases prior to January 1, 2019

The determination of whether an arrangement is, or contains a lease is based on the substance of the arrangement and requires an assessment of whether the fulfillment of the arrangement is dependent on the use of a specific asset or assets and the arrangement conveys a right to use the asset.

A reassessment is made after inception of the lease only if one of the following applies:

- (a) There is a change in contractual terms, other than a renewal or extension of the arrangement;
- (b) A renewal option is exercised or extension granted, unless the term of the renewal or extension was initially included in the lease term;
- (c) There is a change in the determination of whether fulfillment is dependent on a specified asset; or
- (d) There is substantial change to the asset.

Where a reassessment is made, lease accounting shall commence or cease from the date when the change in circumstances gave rise to the reassessment for scenarios (a), (c), or (d) and at the date of renewal or extension period for scenario (b).

The Group as a lessee

Leases where the lessor retains substantially all the risks and benefits of ownership of the asset are classified as operating leases. Fixed lease payments are recognized as an expense in the consolidated statement of income on a straight-line basis while the variable rent is recognized as an expense based on terms of the lease contract.

The Group as a lessor

Leases where the Group does not transfer substantially all the risk and benefits of ownership of the assets are classified as operating leases. Lease payments received are recognized as an income in the consolidated statement of income on a straight-line basis over the lease term. Initial direct costs incurred in negotiating operating leases are added to the carrying amount of the leased asset and recognized over the lease term on the same basis as the rental income. Contingent rents are recognized as revenue in the period in which they are earned.

Income Taxes

Current Tax

Current tax assets and liabilities for the current and prior periods are measured at the amount expected to be recovered from or paid to the taxation authorities. The tax rates and tax laws used to compute the amount are those that are enacted or substantively enacted at the reporting date.

Deferred tax

Deferred tax is provided, using the liability method, on all temporary differences, with certain exceptions, at the reporting date between the tax bases of assets and liabilities and their carrying amounts for financial reporting purposes.



Deferred tax liabilities are recognized for all taxable temporary differences with certain exception. Deferred tax assets are recognized for all deductible temporary differences, carryforward benefit of unused tax credits from excess minimum corporate income tax (MCIT) over the regular corporate income tax (RCIT) and net operating loss carryover (NOLCO), to the extent that it is probable that taxable income will be available against which the deductible temporary differences and carryforward benefits of unused tax credits from MCIT and NOLCO can be utilized.

Deferred tax liabilities are not provided on nontaxable temporary differences associated with investments in domestic associates and investments in joint ventures.

The carrying amount of deferred tax assets is reviewed at each reporting date and reduced to the extent that it is no longer probable that sufficient taxable income will be available to allow all or part of the deferred tax assets to be utilized. Unrecognized deferred tax assets are reassessed at each reporting date and are recognized to the extent that it has become probable that future taxable income will allow all or part of the deferred tax assets to be recovered.

Deferred tax assets and liabilities are measured at the tax rate that is expected to apply to the period when the asset is realized or the liability is settled, based on tax rate and tax laws that have been enacted or substantially enacted at the financial reporting date. Movements in the deferred income tax assets and liabilities arising from changes in tax rates are charged against or credited to income for the period.

Deferred tax assets and deferred tax liabilities are offset if a legally enforceable right exists to set off current tax assets against current tax liabilities and the deferred tax assets relate to the same taxable entity and the same taxation authority.

For periods where the income tax holiday (ITH) is in effect, no deferred taxes are recognized in the consolidated financial statements as the ITH status of the subsidiary neither results in a deductible temporary difference or temporary taxable difference. However, for temporary differences that are expected to reverse beyond the ITH, deferred taxes are recognized.

Earnings Per Share (EPS)

Basic EPS is computed by dividing the consolidated net income for the year attributable to equity holders of the Parent Company (net income for the period less dividends on convertible redeemable preferred shares) by the weighted average number of common shares issued and outstanding during the year and adjusted to give retroactive effect to any stock dividends declared during the period.

Diluted EPS is computed by dividing the net income for the year attributable to equity holders of the Parent Company by the weighted average number of common shares outstanding during the year adjusted for the effects of dilutive convertible redeemable preferred shares. Diluted EPS assumes the conversion of the outstanding preferred shares. When the effect of the conversion of such preferred shares is anti-dilutive, no diluted EPS is presented.

Operating Segment

The Group's operating businesses are organized and managed separately according to the nature of the products and services provided, with each segment representing a strategic business unit that offers different products and serves different markets. The Group generally accounts for intersegment revenues and expenses at agreed transfer prices. Income and expenses from discontinued operations are reported separate from normal income and expenses down to the level of income after taxes. Financial information on operating segments is presented in Note 33 to the consolidated financial statements.



Provisions

Provisions are recognized only when the Group has: (a) a present obligation (legal or constructive) as a result of a past event; (b) it is probable that an outflow of resources embodying economic benefits will be required to settle the obligation; and (c) a reliable estimate can be made of the amount of the obligation. If the effect of the time value of money is material, provisions are determined by discounting the expected future cash flows at a pre-tax rate that reflects current market assessments of the time value of money and, where appropriate, the risks specific to the liability. Where discounting is used, the increase in the provision due to the passage of time is recognized as an interest expense.

Provisions are reviewed at each reporting date and adjusted to reflect the current best estimate.

Provision for decommissioning and site rehabilitation costs

The Group records the present value of estimated costs of legal and constructive obligations required to restore operating locations in the period in which the obligation is incurred. The nature of these restoration activities includes closure of plants, dismantling and removing of structures, backfilling, reforestation, rehabilitation activities on marine and rainwater conservation and maintenance of rehabilitated area.

The obligation generally arises when the asset is installed, or the ground environment is disturbed at the production location. When the liability is initially recognized, the present value of the estimated cost is capitalized by increasing the carrying amount of the related mining assets. Over time, the discounted liability is increased for the change in present value based on the discount rates that reflect current market assessments and the risks specific to the liability. The periodic unwinding of the discount is recognized in the consolidated statement of income as a finance cost. Additional disturbances or changes in rehabilitation costs will be recognized as additions or charges to the corresponding assets and rehabilitation liability when they occur. For closed sites, changes to estimated costs are recognized immediately in the consolidated statement of income.

Contingencies

Contingent liabilities are not recognized in the consolidated financial statements. These are disclosed unless the possibility of an outflow of resources embodying economic benefits is remote. Contingent assets are not recognized but are disclosed in the consolidated financial statements when an inflow of economic benefits is probable.

Events After the Reporting Period

Post year-end events up to the date of the auditor's report that provide additional information about the Group's position at reporting date (adjusting events) are reflected in the consolidated financial statements. Any post year-end events that are not adjusting events are disclosed in the consolidated financial statements when material.

3. Significant Accounting Judgments and Estimates

The preparation of the accompanying consolidated financial statements in conformity with PFRS requires management to make judgments, estimates and assumptions that affect the amounts reported in the financial statements and accompanying notes. The judgments, estimates and assumptions used in the accompanying consolidated financial statements are based upon management's evaluation of relevant facts and circumstances as of the date of the consolidated financial statements. Actual results could differ from such estimates.



Judgments

In the process of applying the Group's accounting policies, management has made the following judgments, apart from those involving estimations which have the most significant effect on the amounts recognized in the consolidated financial statements:

Determining the lease term of contracts with renewal and termination options - Group as lessee The Group determines the lease term as the non-cancellable term of the lease, together with any periods covered by an option to extend the lease if it is reasonably certain to be exercised, or any periods covered by an option to terminate the lease, if it is reasonably certain not to be exercised.

The Group applies judgement in evaluating whether it is reasonably certain whether or not to exercise the option to renew or terminate the lease. That is, it considers all relevant factors that create an economic incentive for it to exercise either the renewal or termination. After the commencement date, the Group reassesses the lease term if there is a significant event or change in circumstances that is within its control and affects its ability to exercise or not to exercise the option to renew or to terminate (e.g., construction of significant leasehold improvements or significant customization to the leased asset).

The Group did not include the renewal and termination period of several lease contracts since the renewal and termination options is based on mutual agreement, thus currently not enforceable (see Note 32).

Revenue recognition method and measure of progress

Real estate revenue recognition

The Group concluded that revenue for real estate sales is to be recognized over time because (a) the Group's performance does not create an asset with an alternative use and; (b) the Group has an enforceable right to payment for performance completed to date. The promised property is specifically identified in the contract and the contractual restriction on the Group's ability to direct the promised property for another use is substantive. This is because the property promised to the customer is not interchangeable with other properties without breaching the contract and without incurring significant costs that otherwise would not have been incurred in relation to that contract. In addition, under the current legal framework, the customer is contractually obliged to make payments to the developer up to the performance completed to date. The Group also considers the buyer's commitment to continue the sale which may be ascertained through the significance of the buyer's initial payments and the stage of completion of the project.

In evaluating whether collectability of the amount of consideration is probable, the Group considers the significance of the buyer's initial payments (buyer's equity) in relation to the total contract price. Collectability is assessed by considering factors such as history with the buyer, age of real estate receivables and pricing of the property. Also, management evaluates the historical sales cancellations and back-outs, after considering the impact of the coronavirus pandemic, if it would still support its current threshold of buyers' equity before commencing revenue recognition.

In measuring the progress of its performance obligation over time, the Group uses the output method which is based on the physical proportion of work done on the real estate project and requires technical determination by the Group's specialists (project engineers). The Group believes that this method faithfully depicts the Group's performance in transferring control of real estate development to the customers.



• Construction revenue recognition

a. Existence of a contract

The Group assessed that various documents or arrangements (whether separately or collectively) will create a contract in accordance with PFRS 15. The Group considered relevant facts and circumstances including customary business practices and assessed that the enforceability of its documents or arrangements depends on the nature and requirements stated in the terms of those documents or arrangements. Certain documents that indicate enforceability of contract include Letter/ Notice of Award, Letter of Intent, Notice to Proceed and Purchase Order.

b. Revenue recognition method and measure of progress

The Group concluded that revenue for construction services is to be recognized over time because (a) the customer controls assets as it is created or enhanced; (b) the Group's performance does not create an asset with an alternative use and; (c) the Group has an enforceable right for performance completed to date. The Group assessed that the first criterion is consistent with the rationale for percentage of completion (POC) revenue recognition approach for construction contract. Moreover, the customer can also specify the design of the asset being constructed and the Group builds the asset on the customer's land or premises and the customer can generally control any work in progress arising from the Group's performance. The last criterion is evident in the actual provisions of the contract. As the Group cannot direct the asset to another customer, it satisfies the criteria of no alternative use.

In measuring the progress of its performance obligation over time, the Group uses the input method which is based on actual costs incurred to date relative to the total estimated cost to complete the construction projects. The Group believes that this method faithfully depicts the Group's performance in transferring control of construction services to the customers.

c. Identifying performance obligation

Construction projects of the Group usually includes individually distinct goods and services. These goods and services are distinct as the customers can benefit from the service on its own and are separately identifiable. However, the Group assessed that goods and services are not separately identifiable from other promises in the contract. The Group provides significant service of integrating the various goods and services (inputs) into a single output for which the customer has contracted. Consequently, the Group accounts for all of the goods and services in the contract as a single performance obligation.

With regard to variation orders, the Group assessed that these do not result in the addition of distinct goods and services and are not identified as separate performance obligations because they are highly interrelated with the services in the original contract, and are part of the contractor's service of integrating services into a single output for which the Group has been contracted.

d. Consideration of significant financing component in a contract

The Group usually imposed to its customers a percentage of contract price as an advance payment of the total contract price as mobilization fees. The Group concluded that there is no significant financing component for those contracts where the customer pays in advance, considering: (a) the advance payments have historically been recouped within 12 months from the reporting date; and, (b) the billings are normally based on the progress of work (POC). The lag time between performance of construction service which is measured through POC and actual billing and billing to collection is substantially within 12 months.



• Mining and electricity sales - Revenue recognition method and measure of progress

The Group concluded that revenue from coal and nickel ore sales is to be recognized at a point in time as the control transfers to customers at the date of shipment.

On the other hand, the Group's revenue from power sales is to be recognized over time because the customer simultaneously receives and consumes the benefits provided by the Group. The fact that another entity would not need to re-perform the delivery of power that the Group has provided to date demonstrates that the customer simultaneously receives and consumes the benefits of the Group's performance obligation

The Group has determined that output method used in measuring the progress of the performance obligation faithfully depicts the Group's performance of its obligation to its customers, since the customer obtains the benefit from the Group's performance based on actual energy delivered each month

Exploration and evaluation expenditure

The application of the Group's accounting policy for exploration and evaluation assets requires judgment to determine whether future economic benefits are likely, from either future exploitation or sale, or whether activities have not reached a stage that permits a reasonable assessment of the existence of reserves. The criteria used to assess the start date of a mine are determined based on the unique nature of each mine development project. The Group considers various relevant criteria to assess when the mine is substantially complete, ready for its intended use and moves into the production phase.

Some of the criteria include, but are not limited to the following:

- the level of capital expenditure compared to construction cost estimates;
- completion of a reasonable period of testing of the property and equipment;
- ability to produce ore in saleable form; and,
- ability to sustain ongoing production of ore.

When a mine development project moves into the production stage, the capitalization of certain mine construction costs ceases and costs are either regarded as inventory or expensed, except for capitalizable costs related to mining asset additions or improvements, mine development or mineable reserve development. It is also at this point that depreciation or depletion commences.

Determination of components of ore bodies and allocation of measures for stripping cost allocation. The Group has identified that each of its two active mine pits, Narra and Molave, is a whole separate ore component and cannot be further subdivided into smaller components due to the nature of the coal seam orientation and mine plan.

Judgment is also required to identify a suitable production measure to be used to allocate production stripping costs between inventory and any stripping activity asset(s) for each component. The Group considers that the ratio of the expected volume of waste to be stripped for an expected volume of ore to be mined for a specific component of the coal body (i.e., stripping ratio) is the most suitable production measure. The Group recognizes stripping activity asset by comparing the actual stripping ratio during the year for each component and the component's mine life stripping ratio.

Evaluation and reassessment of control

The Group refers to the guidance in PFRS 10, *Consolidated Financial Statements*, when determining whether the Group controls an investee. Particularly, the Group controls an investee when it is exposed, or has rights, to variable returns from its involvement with the investee and has the ability to



affect those returns through its power over the investee. The Group considers the purpose and design of the investee, its relevant activities and how decisions about those activities are made and whether the rights give it the current ability to direct the relevant activities.

The Group controls an investee if and only if it has all the following:

- a. power over the investee;
- b. exposure, or rights, to variable returns from its involvement with the investee; and,
- c. the ability to use its power over the investee to affect the amount of the investor's returns.

Ownership interests in URHI and TMM represent 30% and 40%, respectively. The stockholders of these entities signed the Memorandum of Understanding (MOU) that gives the Group the ability to direct the relevant activities and power to affect its returns considering that critical decision making position in running the operations are occupied by the representatives of the Group.

Evaluation whether acquisitions constitute a business combination

On October 1, 2020, the Group, thru DPDI, acquired 100% ownership in L & I Development Corporation (LIDC), a domestic corporation, for a total consideration of \$\frac{1}{2}624.35\$ million. The primary purpose of LIDC is to engage and deal with the real estate, construction and leasing. As of purchase date, the assets of LIDC mainly consists of land and building leased out to tenants. In addition, the Group, through SMPC, acquired the remaining 50% ownership interest in SRPGC through a Deed of Assignment, with a joint venture partner. SRPGC is in the process of developing power plants in Calaca, Batangas. Prior to acquisition, SMPC already owns 50% ownership interest in SRPGC.

In determining whether a transaction or an event is a business combination, the Group assessed whether the assets acquired and liabilities assumed constitute a business. A business is defined as an integrated set of activities and assets that is capable of being conducted and managed for the purpose of providing a return in the form of dividends, lower costs or other economic benefits directly to investors or other owners, members or participants. Further, a business consists of inputs and processes applied to those inputs that have the ability to create outputs.

The Group determines that it has acquired a business when the acquired set of activities and assets include an input and a substantive process that together significantly contribute to the ability to create outputs. The acquired process is considered substantive if it is critical to the ability to continue producing outputs, and the inputs acquired include an organized workforce with the necessary skills, knowledge, or experience to perform that process or it significantly contributes to the ability to continue producing outputs and is considered unique or scarce or cannot be replaced without significant cost, effort, or delay in the ability to continue producing outputs.

The Group assessed that the acquisitions of LIDC and SRPGC do not constitute a business. In making the judgment, the Group considered the status/state of LIDC and SRPGC and assessed that there was no substantive process acquired as of acquisition date. As such, the transactions were accounted for as acquisitions of assets.



Management's Use of Estimates

The key assumptions concerning the future and other sources of estimation uncertainty at the reporting date that have a significant risk of causing a material adjustment to the carrying amounts of assets and liabilities within the next financial year are discussed below:

a. Mining

Estimating mineable ore reserves

The Group uses the estimated minable ore reserve in the determination of the amount of amortization of mining properties using units-of-production (UOP) method. The Group estimates its mineable ore reserves by using estimates provided by third party, and professionally qualified mining engineers and geologist (specialists). These estimates on the mineable ore reserves are determined based on the information obtained from activities such as drilling, core logging or geophysical logging, coal sampling, sample database encoding, coal seam correlation and geological modelling.

The carrying value of mining properties and mining rights, included in "Property, plant and equipment" as presented in the consolidated statements of financial position amounted to P9,501.93 million and P9,029.43 million in 2020 and 2019, respectively (see Note 12).

Estimating coal stock pile inventory quantities

The Group estimates the stock pile inventory of clean and unwashed coal by conducting a topographic survey which is performed by in-house and third party surveyors. The survey is conducted by in-house surveyors on a monthly basis with a confirmatory survey by third party surveyors at year end. The process of estimation involves a predefined formula which considers an acceptable margin of error of plus or minus 3% and 5%. Thus, an increase or decrease in the estimation threshold for any period would differ if the Group utilized different estimates and this would either increase or decrease the profit for the year. The coal inventory as of December 31, 2020 and 2019 amounted to ₱2,033.84 million and ₱2,245.13 million, respectively (see Note 8).

Estimating provision for decommissioning and mine site rehabilitation costs The Group is legally required to fulfill certain obligations under its Department of Energy and National Resources (DENR) issued Environmental Compliance Certificate when its activities have ended in the depleted mine pits. In addition, the Group assesses its mine rehabilitation provision annually. Significant estimates and assumptions are made in determining the provision for decommissioning and mine site rehabilitation costs as there are numerous factors that will affect the ultimate liability. These factors include estimates of the extent and costs of rehabilitation activities given the approved decommissioning and mine site rehabilitation plan, (e.g., costs of backfilling, reforestation, and maintenance of the rehabilitated area), technological changes, regulatory changes, cost increases, and changes in inflation rates and discount rates. Those uncertainties may result in future actual expenditure differing from the amounts currently provided. An increase in decommissioning and site rehabilitation costs would increase the carrying amount of the related assets and increase noncurrent liabilities. The provision at reporting date represents management's best estimate of the present value of the future rehabilitation costs required. Assumptions used to compute the decommissioning and site rehabilitation costs are reviewed and updated annually.

As of December 31, 2020 and 2019, the provision for decommissioning and mine site rehabilitation for coal mining activities amounted to ₱254.53 million and ₱500.09 million, respectively. As of the same dates, the provision for decommissioning and mine site rehabilitation costs for the nickel mining activities amounted to ₱39.63 million and ₱30.35 million, respectively (see Note 19).



b. Construction

Revenue recognition - construction contracts

The Group's construction revenue is based on the POC method measured principally on the basis of total actual cost incurred to date over the estimated total cost of the project. Actual cost incurred to date includes labor, materials and overhead which are billed and unbilled by contractors. The Group also updates the estimated total cost of the project based on latest discussions with customers to include any revisions to the job order sheets and the cost variance analysis against the supporting details. The POC method is applied to the contract price after considering approved change orders.

When it is probable that total contract costs will exceed total contract revenue, the expected loss shall be recognized as an expense immediately. The amount of such a loss is determined irrespective of:

- (a) whether work has commenced on the contract;
- (b) the stage of completion of contract activity; or
- (c) the amount of profits expected to arise on other contracts which are not treated as a single construction contract.

The Group regularly reviews its construction projects and used the above guidance in determining whether there are projects with contract cost exceeding contract revenues. Based on the best estimate of the Group, adjustments were made in the books for those projects with expected losses in 2020 and 2019. There is no assurance that the use of estimates may not result in material adjustments in future periods. Revenue from construction contracts amounted to ₱16,563.73 million, ₱18,302.49 million and ₱14,581.41 million in 2020, 2019 and 2018, respectively (see Note 33).

Determining method to estimate variable consideration for variation orders

It is common for the Group to receive numerous variation orders from the customers during the period of construction. These variation orders could arise due to changes in the design of the asset being constructed and in the type of materials to be used for construction.

The Group estimates the transaction price for the variation orders based on a probability-weighted average approach (expected value method) based on historical experience.

c. Real estate

Revenue recognition – real estate sales

The assessment process for the percentage-of completion and the estimated project development costs requires technical determination by management's specialists (project engineers) and involves significant management judgment. The Group applies POC method in determining real estate revenue. The POC is measured principally on the basis of the estimated completion of a physical proportion of the contract work based on the inputs of the internal project engineers.

Revenue from real estate sales amounted to ₱16,078.51 million, ₱18,519.74 million and ₱20,572.25 million in 2020, 2019 and 2018, respectively (see Note 33).

d. Power

Estimating provision for decommissioning and site rehabilitation costs

The Group is contractually required to fulfill certain obligations under Section 8 of the Land
Lease Agreement (LLA) upon its termination or cancellation. Significant estimates and
assumptions are made in determining the provision for site rehabilitation as there are numerous
factors that will affect the ultimate liability. These factors include estimates of the extent and



costs of rehabilitation activities, technological changes, regulatory changes, cost increases, and changes in discount rates. Those uncertainties may result in future actual expenditure differing from the amounts currently provided. An increase in decommissioning and site rehabilitation costs would increase the property, plant and equipment and increase noncurrent liabilities.

The provision at the reporting date represents management's best estimate of the present value of the future rehabilitation costs required. Assumptions used to compute the provision for decommissioning and site rehabilitation costs are reviewed and updated annually.

As of December 31, 2020 and 2019, the estimated provision for decommissioning and site rehabilitation costs amounted to ₱24.68 million and ₱22.72 million, respectively (see Note 19).

Estimating allowance for expected credit losses (ECLs)

a. Installment contracts receivable and contract assets

The Group uses the vintage analysis in calculating the ECLs for real estate ICR. Vintage Analysis calculates the vintage default rate of each period through a ratio of default occurrences of each given point in time in that year to the total number of receivable issuances or occurrences during that period or year. The rates are also determined based on the default occurrences of customer segments that have similar loss patterns (i.e., by payment scheme).

The vintage analysis is initially based on the Group's historical observed default rates. The Group will adjust the historical credit loss experience with forward-looking information. For instance, if forecast economic conditions (i.e., bank lending rates and interest rates) are expected to deteriorate over the next year which can lead to an increased number of defaults, the historical default rates are adjusted. At every reporting date, the historical observed default rates are updated and changes in the forward-looking estimates are analyzed.

The assessment of the correlation between historical observed default rates, forecast economic conditions and ECLs is a significant estimate. The amount of ECLs is sensitive to changes in circumstances and of forecast economic conditions. The Group's historical credit loss experience and forecast of economic conditions may also not be representative of customer's actual default in the future.

b. Trade receivables

The Group uses a provision matrix to calculate ECLs for trade receivables. The provision rates are based on days past due for groupings of various customer segments that have similar loss patterns (i.e., by customer type).

The provision matrix is initially based on the Group's historical observed default rates. The Group calibrates the matrix to adjust the historical credit loss experience with forward-looking information such as inflation and foreign exchange rates. At every reporting date, the historical observed default rates are updated and changes in the forward-looking estimates are analyzed.

The above assessment resulted to recognition of additional allowance for impairment of ₱44.73 million, ₱12.22 million and ₱30.83 million in 2020, 2019 and 2018, respectively (see Notes 6 and 24).

The Group has considered the impact of COVID-19 pandemic and revisited its assumptions in determining the macroeconomic variables and loss rates in the computation of ECL. The changes in the gross carrying amount of receivables during the year and impact of COVID-19 pandemic did not materially affect the allowance for ECLs.



Evaluation of net realizable value of inventories

Inventories are valued at the lower of cost and NRV. This requires the Group to make an estimate of the inventories' selling price in the ordinary course of business, cost of completion and costs necessary to make a sale to determine the NRV.

For real estate inventories, the Group adjusts the cost of its real estate inventories to net realizable value based on its assessment of the recoverability of the real estate inventories. NRV for completed real estate inventories is assessed with reference to market conditions and prices existing at the reporting date and is determined by the Group in the light of recent market transactions. NRV in respect of real estate inventories under construction is assessed with reference to market prices at the reporting date for similar completed property, less estimated costs to complete construction and less estimated costs to sell. The amount and timing of recorded expenses for any period would differ if different judgments were made or different estimates were utilized. In line with the impact of COVID-19, the Group experienced limited selling activities that resulted to lower sales in 2020. In evaluating NRV, recent market conditions and current market prices have been considered.

For inventories such as equipment parts, materials in transit and supplies, the Group's estimate of the NRV of inventories is based on evidence available at the time the estimates are made of the amount that these inventories are expected to be realized. These estimates consider the fluctuations of price or cost directly relating to events occurring after the end of the reporting period to the extent that such events confirm conditions existing at reporting date. The amount and timing of recorded expenses for any period would differ if different judgments were made or different estimates were utilized.

Inventories carried at cost amounted to ₱44,860.47 million and ₱41,442.68 million as of December 31, 2020 and 2019, respectively. Inventories carried at NRV amounted to ₱9,034.92 million and ₱8,223.78 million as of December 31, 2020 and 2019, respectively (see Note 8).

Estimating useful lives of property, plant and equipment (see 'estimation of minable ore reserves' for the discussion of amortization of coal mining properties)

The Group estimated the useful lives of its property, plant and equipment based on the period over which the assets are expected to be available for use. The estimated useful lives of property, plant and equipment are reviewed at least annually and are updated if expectations differ from previous estimates due to physical wear and tear and technical or commercial obsolescence on the use of these assets.

It is possible that future results of operations could be materially affected by changes in these estimates brought about by changes in factors mentioned above. A reduction in the estimated useful lives of property, plant and equipment would increase depreciation expense and decrease noncurrent assets.

In 2019, the Group incurred a loss from dismantling of a mining equipment amounting to ₱83.54 million (nil in 2020 and 2018; see Notes 12 and 24).

In 2017, the BOD approved the rehabilitation of SCPC's Units 1 and 2 coal-fired thermal power plant. The rehabilitation of Units 1 and 2 coal fired power plant resulted to the recording of accelerated depreciation amounting to ₱101.23 million, ₱549.95 million and ₱1,210.10 million in 2020, 2019 and 2018, respectively. The rehabilitation of the Units 1 and 2 were completed in 2019 and 2020, respectively, and there are no salvage values for the parts replaced.



In estimating the useful life of depreciable assets that are constructed in a leased property, the Group considers the enforceability of and the intent of management to exercise the option to purchase the leased property. For these assets, the depreciation period is over the economic useful life of the asset which may be longer than the remaining lease period.

As of December 31, 2020 and 2019, the carrying value of property, plant and equipment of the Group amounted to P62,023.80 million and P63,216.45 million, respectively (see Note 12).

Impairment testing of goodwill

The Group reviews the carrying values of goodwill for impairment if events or changes in circumstances indicate that the carrying value may be impaired. The goodwill of ₱1,637.43 million is attributable to the acquisition of ZDMC and ZCMC. Impairment is determined for goodwill by assessing the recoverable amount of the CGU or group of CGUs to which the goodwill relates. Assessments require the use of estimates, judgements and assumptions on certain events and circumstances such as the estimated timing of resumption of operations, mine production, nickel prices, price inflation and discount rate. If the recoverable amount of the unit exceeds the carrying amount of the CGU, the CGU and the goodwill allocated to that CGU shall be regarded as not impaired. Where the recoverable amount of the CGU or group of CGUs is less than the carrying amount of the CGU or group of CGUs to which goodwill has been allocated, an impairment loss is recognized.

The Group performed its annual impairment test of goodwill and in 2019, the Group wrote off the goodwill as prevalent market conditions and regulatory restrictions no longer support its previous assessment and valuation.

Impairment assessment of nonfinancial assets

The Group assesses impairment of nonfinancial assets whenever events or changes in circumstances indicate that the carrying amount of an asset may not be recoverable. The factors that the Group considers important and which could trigger an impairment review include the following:

- significant underperformance relative to projected future operating results;
- significant changes in the manner of use of the acquired assets or the strategy for overall business; and,
- significant negative industry or economic trends or change in technology.

When indicators exist, an impairment loss is recognized whenever the carrying amount of an asset exceeds its recoverable amount. Assets that are subject to impairment testing when impairment indicators are present are as follows:

	2020	2019
Investments in associates and joint ventures		_
(Note 10)	₽16,590,561	₱15,214,358
Property, plant and equipment (Note 12)	62,023,797	63,216,452
Right of use assets (Note 32)	183,094	266,415
Other current assets (Note 9)*	7,430,728	6,627,445
Other noncurrent assets (Note 13)*	4,209,148	5,853,254
*Excluding current and noncurrent financial assets.		

The Group assessed that an indicator of impairment exists for the ancillary gas turbine plant of SLPGC due to its withdrawal from the ancillary contract with NGCP in 2019 (see Note 35). As of December 31, 2020, the gas turbine plant has yet to secure a supply agreement. As a result of this, the Group reperformed impairment assessment on its gas turbine plant and recognized an impairment



loss amounting to ₱157.20 million in 2020 to reduce the carrying value to its recoverable amount (nil in 2019 and 2018). The recoverable amount was computed using discounted cash flows approach and considered certain assumptions, such as future electricity demand and supply, historical and future dependable capacity, electricity prices, growth rate, diesel costs, inflation rate and discount rate, taking into consideration the impact of COVID-19 pandemic. As of December 31, 2020 and 2019, the carrying value of ancillary gas turbine, net of related allowance for impairment loss, amounted to ₱1,073.94 million and ₱1,286.70 million, respectively (see Note 12).

The Group also assessed for impairment the aggregate carrying value representing the development cost of the 2x350 power plants of SRPGC amounting to ₱282.71 million, due to termination of the related joint venture agreement in 2020 (see Notes 10 and 12). The recoverable amount was determined using assumptions about future electricity demand and supply, as well as external inputs such as electricity and coal prices, diesel costs, inflation rate and discount rate. No impairment loss was recognized in 2020 as a result of the test.

In addition, the Group has nickel mining properties in Zambales which include mining property assessed for impairment given that it has not commenced commercial operations and has an ongoing application for renewal of its Mineral Production Sharing Agreement (MPSA, see Note 36). The recoverable amount was determined using assumptions such as the estimated timing of resumption of commercial operations and mine production, nickel prices, price inflation, commodity prices, foreign exchange rates, and discount rate. No impairment loss was recognized in 2020 and 2019 as a result of the test. As of December 31, 2020 and 2019, related carrying value of this asset (included under "Nickel Mining Properties and Equipment") amounted to ₱812.36 million and ₱736.67 million, respectively (see Note 12).

Further in 2019, Maynilad Water Services, Inc. (MWSI), 92.85%-owned subsidiary of Maynilad Water Holdings Company, Inc. (MWHCI), received a letter from Metropolitan Waterworks and Sewerage System (MWSS) informing MWSI that it was directed to perform a review of MWSI's Concession Agreement (CA) which review continued in 2020. The ongoing review (which may affect future tariff increases and service commitments, and concession period) was considered an impairment indicator which requires the assessment of the recoverability of the Group's investment in MWHCI. The determination of the recoverable amount of the investment in MWHCI was determined using assumptions such as tariff rates, revenue growth, billed water volume, and discount rate. No impairment loss was recognized in 2020 and 2019 as a result of the test. As of December 31, 2020 and 2019, the carrying value of the investment in MWHCI amounted to ₱15,725.13 million and ₱14,279.10 million, respectively (see Note 10)

In addition, management also recognized provision for impairment loss on "Other current assets" amounting to ₱15.39 million and ₱123.53 million in 2020 and 2019, respectively, since management assessed that the carrying amount of these assets are not recoverable (nil in 2018, see Note 24). Allowance for impairment losses as of December 31, 2020 and 2019 amounted to ₱158.07 million ₱142.68 million, respectively.

Management believes that no impairment indicator exists for the Group's other nonfinancial assets.

Estimating the incremental borrowing rate

The Group uses its incremental borrowing rate (IBR) to measure lease liabilities because the interest rate implicit in the lease is not readily determinable. The IBR is the rate of interest that the Group would have to pay to borrow over a similar term, and with a similar security, the funds necessary to obtain an asset of a similar value to the right-of-use assets in a similar economic environment. The IBR therefore reflects what the Group 'would have to pay', which requires estimation when no observable rates are available (such as for subsidiaries that do not enter into financing transactions) or



when they need to be adjusted to reflect the terms and conditions of the lease (for example, when leases are not in the subsidiary's functional currency). The Group estimates the IBR using observable inputs (such as market interest rates) when available and is required to make certain entity-specific estimates (such as the subsidiary's stand-alone credit rating).

The Group's lease liabilities amounted to ₱127.99 million and ₱218.22 million as of December 31, 2020 and 2019, respectively (see Notes 19 and 32).

Deferred tax assets

The Group reviews the carrying amounts of deferred taxes at each reporting date and reduces deferred tax assets to the extent that it is no longer probable that sufficient taxable income will be available to allow all or part of the deferred tax assets to be utilized. However, there is no assurance that the Group will generate sufficient taxable income to allow all or part of deferred tax assets to be utilized.

The deferred tax assets recognized amounted to P1,336.41 million and P1,467.69 million as of December 31, 2020 and 2019, respectively. The unrecognized deferred tax assets of the Group amounted to P217.17 million and P162.20 million as of December 31, 2020 and 2019, respectively (see Note 28).

Estimating pension obligation and other retirement benefits

The cost of defined benefit pension plans and other employee benefits as well as the present value of the pension obligation are determined using actuarial valuations. The actuarial valuation involves making various assumptions. These include the determination of the discount rates, future salary increases, mortality rates and future pension increases. Due to the complexity of the valuation, the underlying assumptions and its long-term nature, defined benefit obligations are highly sensitive to changes in these assumptions. All assumptions are reviewed at each reporting date.

The net pension liabilities as at December 31, 2020 and 2019 amounted to ₱782.88 million and ₱502.66 million, respectively (see Note 22). Net pension assets amounted to ₱708.04 million and ₱726.75 million as of December 31, 2020 and 2019, respectively (see Note 22).

In determining the appropriate discount rate, management considers the interest rates of government bonds that are denominated in the currency in which the benefits will be paid, with extrapolated maturities corresponding to the expected duration of the defined benefit liability. Future salary increases are based on expected future inflation rates and other relevant factors.

The mortality rate is based on publicly available mortality tables for the specific country and is modified accordingly with estimates of mortality improvements. Future salary increases and pension increases are based on expected future inflation rates.

Contingencies

The Group is currently involved in various legal proceedings and taxation matters. The estimate of the probable costs for the resolution of these claims has been developed in consultation with outside counsel handling the defense in these matters and is based upon an analysis of potential results. The Group currently does not believe these proceedings will have a material effect on the Group's financial position. It is possible, however, that future results of operations could be materially affected by changes in the evaluation of the case, the estimates of potential claims or in the effectiveness of the strategies relating to these proceedings (see Notes 27 and 35).



4. Cash and Cash Equivalents

This account consists of:

	2020	2019
Cash on hand and in banks	₽9,622,857	₽6,917,426
Cash equivalents	9,295,593	14,680,397
	₽18,918,450	₽21,597,823

Cash in banks earn interest at the respective bank deposit rates. Cash equivalents are short-term placements made for varying periods of up to three (3) months depending on the immediate cash requirements of the Group, and earn annual interest ranging from 0.50% to 4.25%, 1.75% to 7.00% and 1.10% to 7.75% in 2020, 2019 and 2018, respectively. Total finance income earned on cash in banks and cash equivalents amounted to ₱190.05 million, ₱538.69 million and ₱541.11 million in 2020, 2019 and 2018, respectively (see Note 25).

5. Financial Assets at FVPL

The Group's financial asset at FVPL pertains to a five-year option agreement (until December 2021) with a retail electricity supplier (RES) entered in February 2017 with respect to its exposure to the WESM which does not constitute the supply of power by the Group to the RES. This qualified as a derivative but was not designated as a hedging instrument against the Group's exposure in the WESM.

On March 25, 2020, the parties agreed to pre-terminate the contract and the Group recognized gain on pre-termination amounting to ₱37.24 million which is lodged under "Other income - net" in the consolidated statements of income (see Note 27). The pre-termination did not constitute any default of either party and did not give rise to any termination fee.

Prior to termination, the fair value of the derivative was determined using the market data approach, Monte Carlo simulation (MCS) valuation, which is categorized within Level 3 of the fair value hierarchy. Because of the complexities in the option agreement such as the optionality of the payoff and variability of strike price, the MCS methodology is deemed appropriate for the valuation. Management uses published BVAL reference rates by the Bankers Association of the Philippines (BAP) in interpolation of discount rate.

Related gains (losses) recognized in profit or loss in 2019 and 2018 (nil in 2020) are as follows:

	2019	2018
Realized (Note 27)	(₱398,032)	₽65,817
Unrealized (Note 27)	(245,444)	25,775



Significant inputs to the valuation are as follows:

	2019	2018
WESM prices per kilowatt hour (kWh)	₱3.27 to ₱3.93	₱2.63 to ₱3.63
Philippine Peso to US\$ exchange rate	₱49.77 to ₱54.34	₱45.92 to ₱54.35
Consumer price index	67.77	101.81
Coal price index	121.10	119.60
Basis of risk free rate as of December 31*	3.74%	6.94%
*Based on Bloomberg Valuation Service (BVAL)		

6. Receivables

This account consists of:

	2020	2019
Trade:		
Construction contracts	₽7,536,115	₽6,499,785
Real estate	6,492,700	3,233,500
Electricity sales	3,612,309	4,646,055
Coal mining	1,481,887	855,343
Nickel mining	110,570	116,907
Merchandising and others	95,194	105,437
	19,328,775	15,457,027
Receivables from related parties (Note 20)	591,216	493,464
Other receivables	2,240,531	2,003,520
	22,160,522	17,954,011
Less allowance for expected credit losses	1,738,267	1,694,488
	₽20,422,255	₱16,259,523

Trade Receivables

Construction contracts

Receivables from construction contracts principally consist of receivables arising from third-party construction projects. These also include retention receivables on uncompleted contracts amounting to ₱3,965.11 million and ₱2,631.00 million as of December 31, 2020 and 2019, respectively. Retention receivables pertain to the part of the contract which the contract owner retains as security and shall be released after the period allotted as indicated in the contract for the discovery of defects and other non-compliance from the specifications indicated.

Real estate

Real estate receivables consist of accounts collectible in equal monthly principal installments with various terms up to a maximum of 10 years. These are recognized at amortized cost using the EIR method. The corresponding titles to the residential units sold under this arrangement are transferred to the buyers only upon full payment of the contract price. Installment contracts receivable are collateralized by the related property sold. In 2020, 2019 and 2018, annual interest rates on installment contracts receivable range from 9.00% to 19.00%. Interest on installment contracts receivable amounted to ₱313.00 million, ₱277.66 million and ₱253.29 million in 2020, 2019 and 2018, respectively (see Note 25).



The Group retains the assigned receivables in the "real estate receivables" account and records the proceeds from these sales as long-term debt (see Note 18). The carrying value of installment contracts receivable sold with recourse amounted to ₱55.65 million and ₱118.91 million as of December 31, 2020 and 2019, respectively. The installment contracts receivable on a with recourse basis are used as collaterals for the bank loans obtained.

Electricity sales

Receivables from electricity sales are claims from power distribution utilities, spot market operator and other customers for the sale of contracted energy and spot sales transactions. These are generally on a 30-day credit term and are carried at original invoice amounts, less discounts and rebates.

Coal and nickel mining

Receivable from mining pertains to receivables from the sale of coal and nickel ore both to domestic and international markets. These receivables are noninterest-bearing and generally have 30 to 45-day credit terms.

Merchandising and others

Receivables from merchandise sales and others arise from the sale of wires, services rendered and others to various local companies. These receivables are noninterest-bearing and generally have a 30 to 60-day credit terms.

Other Receivables

Other receivables include the Group's receivables from condominium corporations, advances to brokers and receivable from sale of fly ashes. These receivables are noninterest-bearing and are generally collectible within one (1) year from the reporting date.

Allowance for expected credit losses

Movements in the allowance for expected credit losses are as follows:

2020

	Trade Receivables		ables	
	Electricity	Coal	Other	
	Sales	Mining	Receivables	Total
At January 1	₽867,032	₽41,927	₽785,529	₽1,694,488
Provision (Note 24)	_	_	44,731	44,731
Reversal	_	_	(952)	(952)
At December 31	₽867,032	₽41,927	₽829,308	₽1,738,267

21	N	1	g
∠'	v	1	,

_	Trade Receiva	ables		
	Electricity	Coal	Other	
	Sales	Mining	Receivables	Total
At January 1	₽867,032	₽41,927	₽778,442	₽1,687,401
Provision (Note 24)	_	_	12,223	12,223
Reversal	_	_	(5,136)	(5,136)
At December 31	₽867,032	₽41,927	₽785,529	₽1,694,488



7. Contract assets

The accounts consist of:

	2020	2019
Contract assets	₽14,515,874	₱16,245,524
Costs and estimated earnings in excess of		
billings on uncompleted contracts	3,472,233	2,872,770
	17,988,107	19,118,294
Less: Contract assets - noncurrent portion	6,706,034	5,104,621
Current portion	₽11,282,073	₽14,013,673

Contract Assets

For real estate segment, contract assets are initially recognized for revenue earned from property under development rendered but not yet to be billed to customers. Upon billing of invoice, the amounts recognized as contract assets are reclassified as installment contracts receivable.

For construction segment, contract assets represent total costs incurred and estimated earnings recognized in excess of amounts billed.

Costs and estimated earnings in excess of billings on uncompleted contracts are as follows:

	2020	2019
Total costs incurred	₽53,121,780	₽39,586,922
Add estimated earnings recognized	5,725,261	5,154,372
	58,847,041	44,741,294
Less total billings (including unliquidated advances		
from contract owners of ₱5.82 billion in 2020		
and ₱5.51 billion in 2019)	61,722,246	48,629,447
	(₽2,875,205)	(₱3,888,153)

The foregoing balances are reflected in the consolidated statements of financial position under the following accounts:

	2020	2019
Contract assets (liabilities)		
Costs and estimated earnings in excess of		
billings on uncompleted contracts	₽3,472,233	₽2,872,770
Billings in excess of costs and estimated		
earnings on uncompleted contracts		
(Note 17)	(6,347,438)	(6,760,923)
	(₽ 2,875,205)	(₱3,888,153)



8. Inventories

This account consists of:

	2020	2019
At Cost:		
Real estate held for sale and development	₽ 40,901,921	₽37,598,020
Coal inventory	2,033,843	2,245,131
Equipment parts, materials in transit		
and supplies	1,656,358	1,274,102
Nickel ore	268,352	325,424
	44,860,474	41,442,677
At NRV:		
Equipment parts, materials in transit		
and supplies (Note 12)	9,034,915	8,223,776
	₽53,895,389	₽49,666,453

Real estate inventories recognized as cost of sales amounted to ₱11,582.20 million, ₱11,926.32 million and ₱13,183.92 million in 2020, 2019 and 2018, respectively (see Note 23). Costs of real estate sales includes acquisition cost of land, amount paid to contractors, development costs, capitalized borrowing costs, and other costs attributable to bringing the real estate inventories to their intended condition. Borrowing costs capitalized in 2020, 2019 and 2018 amounted to ₱1,436.51 million, ₱1,186.17 million and ₱1,023.27 million, respectively. The capitalization rates used to determine the amount of borrowing costs eligible for capitalization in 2020, 2019 and 2018 are 5.01%, 5.59% and 5.76%, respectively.

There are no real estate held for sale and development used as collateral or pledged as security to secure liabilities. Summary of the movement in real estate held for sale and development is set out below:

	2020	2019
Balance at beginning of year	₽37,598,020	₽30,253,435
Construction/development cost incurred	10,907,303	11,625,296
Land acquired during the year	3,213,209	6,649,655
Borrowing costs capitalized	1,436,506	1,186,166
Cost of undeveloped land sold during the year	(8,947)	_
Recognized as cost of sales (Note 23)*	(11,881,602)	(12,116,532)
Transfers to property, plant and equipment (Note 12)	(362,568)	
Balance at end of year	₽ 40,901,921	₽37,598,020

^{*}Includes depreciation expense amounted to \$\mathbb{P}\$299.41 million and \$\mathbb{P}\$190.21 million in 2020 and 2019, respectively.

The costs of equipment parts, materials in transit and supplies carried at NRV amounted to ₱8,973.40 million and ₱8,291.16 million as of December 31, 2020 and 2019, respectively.

Equipment parts, materials in transit and supplies also includes recovered parts and construction supplies that are still usable from dismantling of the coal washing plant in 2019 (see Note 12).



9. Other Current Assets

This account consists of:

	2020	2019
Advances to suppliers and contractors	₽3,305,927	₽3,121,807
Creditable withholding taxes	1,528,989	1,308,464
Cost to obtain a contract - current portion		
(Notes 3 and 13)	1,183,706	798,668
Input VAT	631,047	841,232
Prepaid expenses	347,398	312,731
Refundable deposits (Notes 13 and 34)	243,036	356,828
Deposit in escrow fund (Note 34)	229,207	181,178
Prepaid taxes	78,785	15,278
Advances to officers and employees	63,298	25,307
Others	291,578	203,958
	₽7,902,971	₽7,165,451

Advances to suppliers and contractors

Advances to suppliers and contractors under current assets are recouped upon rendering of services or delivery of asset within the Group's normal operating cycle. The balance, net of the related allowance, is recoverable in future periods (Note 3).

Creditable withholding taxes

Creditable withholding taxes pertain to the amount withheld by the Group's customers from their income payments. These will be claimed as tax credit and will be used against future income tax payable.

Costs to obtain a contract

Costs to obtain a contract with a customer pertain to commissions paid to brokers and marketing agents on the sale of pre-completed real estate units.

The balances below pertain to the costs to obtain contracts included in the other current and noncurrent assets:

	2020	2019
Balance at beginning of year	₽3,421,818	₽3,204,465
Additions	617,382	969,049
Amortization	(903,879)	(751,696)
Balance at end of year	3,135,321	3,421,818
Noncurrent portion (Note 13)	1,951,615	2,623,150
	₽1,183,706	₽798,668

The amortization of capitalized commission and advance commissions which are expensed as incurred totaling ₱963.49 million , ₱833.41 million and ₱1,119.93 million in 2020, 2019 and 2018, respectively, are presented under 'Cost of sales and services - real estate sales' account in the consolidated statements of income (see Note 23).



Input VAT

Input VAT represents VAT imposed on the Group by its suppliers and contractors for the acquisition of goods and services required under Philippine taxation laws and regulations. Input VAT is applied against output VAT. The balance, net of the related allowance, is recoverable in future periods (Note 3).

Prepaid expenses

Prepaid expenses consist mainly of prepayments for insurance and maintenance costs.

Refundable deposits

Refundable deposits pertain to bill deposits and guaranty deposits for utilities that will be recovered within one (1) year.

Deposit in escrow fund

Deposit in escrow fund pertains to fund deposits for securing license to sell (LTS) of the Group's real estate projects.

Advances to officers and employees

Advances to officers and employees pertain to salary and other loans granted to the Group's employees that are collectible through salary deduction. These are noninterest-bearing and are due within one (1) year.

Prepaid taxes

Prepaid taxes represent prepayment for taxes as well as local business and real property taxes.

Others

Others include prepayments on insurance and various types of advances and other charges which will be recovered within one (1) year.

10. Investments in Associates and Joint Ventures

The details of the Group's investments in associates and joint ventures follow:

	2020	2019
Acquisition cost		
Balance at beginning of year	₽1,004,391	₽504,391
Additional investments	56,500	500,000
Acquisition of interest of JV partner in SRPGC	(115,000)	_
Balance at end of year	945,891	1,004,391
Accumulated impairment loss	(6,798)	(6,798)
	939,093	997,593
Accumulated equity in net earnings		
Balance at beginning of year	14,280,056	13,774,449
Equity in net earnings	1,546,131	1,802,385
Accumulated net losses of SRPGC	6,115	
Dividends and others	(62,034)	(1,296,778)
Balance at end of year	15,770,268	14,280,056
Share in other comprehensive loss	(118,800)	(63,291)
	₽16,590,561	₱15,214,358



The details of the Group's equity in the net assets of its associates and joint ventures, which are all incorporated in the Philippines, and the corresponding percentages of ownership follow:

	Percentages of	Ownership	Equity in I	Net Assets
	2020	2019	2020	2019
Associates:				
Maynilad Water Holding Company, Inc. (MWHCI)	27.19	27.19	₽15,725,132	₽14,279,097
Subic Water and Sewerage Company, Inc.				
(Subic Water)	30.00	30.00	309,950	309,479
Bachy Soletanche Philippines Corporation (Bachy)	49.00	49.00	43,060	43,060
Celebrity Sports Plaza	4.62	4.62	17,563	17,563
			16,095,705	14,649,199
Joint Ventures:				
RLC DMCI Property Ventures, Inc. (RDPVI)	50.00	50.00	479,536	498,636
DMCI-First Balfour Joint Venture (DMFB)	51.00	51.00	15,320	15,320
St. Raphael Power Generation Corporation (SRPGC)*	100.00	50.00	_	51,203
			494,856	565,159
			₽16,590,561	₽15,214,358

^{*}In 2020, the Group acquired the 50% equity interest of its then joint venture partner (see Note 3).

There have been no outstanding capital commitments in 2020 and 2019.

The following table summarizes the Group's share in the significant financial information of the associates and joint ventures that are material to the Group:

	2020			
	MWHCI	Subic Water		
Statement of financial position		_		
Current assets	₽18,794,635	₽ 441,872		
Noncurrent assets	118,453,923	1,349,462		
Current liabilities	(22,584,882)	(211,898)		
Noncurrent liabilities	(49,830,623)	(144,064)		
Noncontrolling-interests	(3,879,742)			
Equity attributable to parent company	60,953,311	1,435,372		
Proportion of the Group's ownership	27.19%	30%		
Equity in net assets of associates	16,573,205	430,612		
Less unrealized gains	(848,073)	(120,662)		
Carrying amount of the investment	₽15,725,132	₽309,950		
Statement of income				
Revenue and other income	₽23,329,172	₽736,075		
Costs and expenses	17,332,662	614,506		
Net income	5,996,510	121,569		
Net income attributable to NCI	428,975	_		
Net income attributable to parent company	₽5,567,535	₽121,569		



	2019		
	MWHCI	Subic Water	
Statement of financial position		_	
Current assets	₽16,174,661	₽363,799	
Noncurrent assets	114,398,732	1,450,315	
Current liabilities	(20,671,700)	(212,657)	
Noncurrent liabilities	(50,789,176)	(173,311)	
Noncontrolling interests	(3,472,690)		
Equity attributable to parent company	55,639,827	1,428,146	
Proportion of the Group's ownership	27.19%	30.00%	
Equity in net assets of associates	15,128,469	428,444	
Less unrealized gain	(849,372)	(118,965)	
Carrying amount of the investment	₽14,279,097	₽309,479	
Statement of income			
Revenue and other income	₱24,414,202	₽ 784,978	
Costs and expenses	17,507,099	587,309	
Net income	6,907,103	197,669	
Net income attributable to NCI	493,873	_	
Net income attributable to parent company	₽6,413,230	₽197,669	

The Group's dividend income from MWHCI amounted to ₱1,260.59 million and ₱758.47 million in 2019 and 2018, respectively (nil in 2020), while dividend income from Subic Water amounted to ₱36.00 million,₱25.50 million and ₱40.50 million in 2020,2019 and 2018, respectively.

Equity in net earnings from MWHCI amounted to ₱1,513.81 million, ₱1,743.76 million and ₱1,766.82 million in 2020, 2019 and 2018, respectively, while equity in net earnings from Subic Water amounted to ₱36.47 million, ₱59.30 million and ₱59.26 million in 2020, 2019 and 2018, respectively.

The carrying amount of the investment in MWHCI is reduced by unrealized gains from transaction with a subsidiary of the Parent Company, relating to engineering and construction projects which are bidded out to various contractors and are awarded on an arms-length basis. Equity in net earnings from MWHCI are adjusted for the realization of these unrealized gains and losses.

MWHCI

MWHCI is a company incorporated in the Philippines. The primary contributor in the consolidated net income of MWHCI is its 92.85% owned subsidiary, MWSI. MWSI is involved in the operations of privatized system of waterworks and sewerage services, including the provision of allied and ancillary services. The Group's equity in net earnings of MWHCI represents its share in the consolidated net income attributable to MWHCI.

Rollforward of the carrying value of the investment in MWHCI follows:

	2020	2019
Acquisition cost	₽390,428	₽390,428
Accumulated equity in net earnings		
Balance at beginning of year	13,888,669	13,436,218
Equity in net earnings	1,513,813	1,743,757
Dividends received and other adjustments	(67,778)	(1,291,306)
Balance at end of year	15,334,704	13,888,669
	₽15,725,132	₽14,279,097



Subic Water

On January 22, 1997, the Group subscribed to 3.26 million shares at the par value of ₱10 per share for an aggregate value of ₱32.62 million in Subic Water, a joint venture company among Subic Bay Metropolitan Authority (SBMA), a government-owned corporation, Olongapo City Water District, and Cascal Services Limited (a company organized under the laws of England).

On April 1, 2016, PDI disposed its 10% share in Subic Water. The remaining percentage of ownership in Subic Water after the sale is 30%.

SRPGC

On September 10, 2013, SRPGC was incorporated to acquire, construct, erect, assemble, rehabilitate, expand, commission, operate and maintain power-generating plants and related facilities for the generation of electricity. The Group, through SMPC, accounted its then 50% ownership interest in SRPGC as a joint venture.

On September 30, 2020, SRPGC made an equity call and SMPC and the joint venture partner paid additional \$\frac{1}{2}\$56.50 million each.

On November 9, 2020, the joint venture agreement between SMPC and its joint venture partner was terminated. Subsequently after termination, SRPGC became a wholly-owned subsidiary of SMPC upon acquisition by the latter of the 50% equity shareholdings from the joint venture partner for ₱115.0 million, which remained unpaid as of December 31, 2020. As of the same date, SRPGC has started the pre-construction work and the related capitalized costs amounting to ₱282.71 million are included as part of "Property, Plant and Equipment" in the consolidated statements of financial position (see Note 12). The acquisition of the 50% interest in SRPGC was accounted for as an asset acquisition (see Note 3).

RLC DMCI Property Ventures Inc. (RDPVI)

In October 2018, PDI and Robinsons Land Corporation (RLC) entered into a joint venture agreement to develop a condominium project. Each party will hold a 50% ownership interest in the joint venture. In March 2019, RDPVI, the joint venture, was incorporated to purchase, acquire and develop into a residential condominium project a portion of the parcels of land situated in Las Piñas City and to operate, manage, sell and/or lease the resulting condominium units and parking spaces therein.

The aggregate carrying amount of the Group's individually immaterial investments in associates and joint ventures in 2020 and 2019 amounted to ₱555.48 million and ₱625.78 million, respectively.

The Group's share in the other comprehensive loss of the associates and joint venture (e.g., remeasurement of retirement liability) is presented under equity section in the consolidated statements of financial position.



11. Investment Properties

The movements in this account follow:

		2020	
	Buildings and Building Improvements	Condominium Units	Total
Cost		0 1110	
Balances at beginning of year	₽209,498	₽ 41,616	₽ 251,114
Additions	5,500	_	5,500
Balances at end of year	214,998	41,616	256,614
Accumulated Depreciation			
and Amortization			
Balances at beginning of year	92,986	16,201	109,187
Depreciation and amortization (Note 23)	12,906	1,858	14,764
Balances at end of year	105,892	18,059	123,951
Net Book Value	₽109,106	₽23,557	₽132,663
		2019	
	Buildings		
	and Building	Condominium	
	Improvements	Units	Total
Cost			
Balances at beginning and end of year	₽209,498	₽ 41,616	₽251,114
Accumulated Depreciation			
and Amortization			
Balances at beginning of year	80,084	14,309	94,393
Depreciation and amortization (Note 23)	12,902	1,892	14,794
Balances at end of year	92,986	16,201	109,187
Net Book Value	₽116,512	₽25,415	₽141,927

The aggregate fair values of the investment properties as of December 31, 2020 and 2019 amounted to ₱196.57 million and ₱181.43 million, respectively.

The fair values of investment properties were determined using either the income approach using discounted cash flow (DCF) method or by the market data approach. These are both categorized within Level 3 of the fair value hierarchy. The fair value of investment properties, which has been determined using DCF method with discount rates ranging from 1.71% to 2.50%, exceeds its carrying cost. The fair values of the investment properties which were arrived at using the market data approach require the establishment of comparable properties by reducing reasonable comparative sales and listings to a common denominator. This is done by adjusting the differences between the subject property and those actual sales and listings regarded as comparables. The properties used as basis of comparison are situated within the immediate vicinity of the subject property.

Management believes that the impact of COVID-19 on the fair value measurement of investment properties is short-term and temporary.



Rental income from investment properties (included under 'Other income - net') amounted to \$\mathbb{P}54.88\$ million, \$\mathbb{P}32.52\$ million and \$\mathbb{P}124.77\$ million in 2020, 2019 and 2018, respectively (see Note 27). Direct operating expenses (included under 'Operating expenses' in the consolidated statements of income) arising from investment properties amounted to \$\mathbb{P}14.76\$ million, \$\mathbb{P}14.79\$ million and \$\mathbb{P}14.83\$ million in 2020, 2019, and 2018, respectively (see Notes 23 and 24).

There are no investment properties as of December 31, 2020 and 2019 that are pledged as security against liabilities. The Group has no restrictions on the realizability of its investment properties and no contractual obligations to either purchase or construct or develop investment properties or for repairs, maintenance and enhancements.



12. Property, Plant and Equipment

Movements in this account follow:

						2020				
		Power Plant,	Coal Mining		Construction	Office				
	Land	Buildings	Properties	Nickel Mining	Equipment,	Furniture,				
	and Land	and Building	and	Properties and	Machinery	Fixtures and	Transportation	Leasehold	Construction	
	Improvements	Improvements	Equipment	Equipment	and Tools	Equipment	Equipment	Improvements	in Progress	Total
Cost										
Balances at beginning of year	₽2,609,173	₽55,011,776	₽32,848,156	₽5,602,684	₽12,465,908	₽745,449	₽688,851	₽359,399	₽7,917,070	₽118,248,466
Additions	141,313	342,084	3,203,492	39,277	1,059,603	106,928	49,786	712	3,002,749	7,945,944
Transfers (Note 8)	376,162	8,381,973	_	-	13,871	5,017	-	1,144	(8,415,599)	362,568
Write-down and disposals	_	(427,342)	(64,610)	_	(1,652)	(17,215)	(36,777)	_	(571,427)	(1,119,023)
Adjustments (Note 19)			(267,884)	8,388	_					(259,496)
Balances at end of year	3,126,648	63,308,491	35,719,154	5,650,349	13,537,730	840,179	701,860	361,255	1,932,793	125,178,459
Accumulated Depreciation, Depletion										
and Amortization	000 004	17 120 (00	25 927 204	000 224	9.704.022	707 513	420.75(245 521		55 022 014
Balances at beginning of year	989,884	17,138,680	25,827,394	890,334	8,794,933	706,512	438,756	245,521	_	55,032,014
Depreciation, depletion and amortization	00 107	2 5 (0 5 2 5	2 201 220	225 792	1 150 (00	E7 17E	00.150	0.005	_	0.500.551
(Notes 23 and 24)	88,106	3,568,525	3,301,239	235,783	1,158,680	57,175	89,158	9,885		8,508,551
Write-down and disposals		(268,001)	(64,610)		(1,652)	(17,134)	(34,506)			(385,903)
Balances at end of year	1,077,990	20,439,204	29,064,023	1,126,117	9,951,961	746,553	493,408	255,406	_	63,154,662
Net Book Value	₽2,048,658	₽ 42,869,287	₽6,655,131	₽4,524,232	₽3,585,769	₽93,626	₽208,452	₽105,849	₽1,932,793	₽ 62,023,797



						2019				
		Power Plant,			Construction	Office				
		Buildings	Coal Mining	Nickel Mining	Equipment,	Furniture,				
	Land and Land	and Building	Properties	Properties and	Machinery	Fixtures and	Transportation	Leasehold	Construction	
	Improvements	Improvements	and Equipment	Equipment	and Tools	Equipment	Equipment	Improvements	in Progress	Total
Cost										
Balances at beginning of year	₽2,406,257	₽48,515,299	₱29,517,292	₽5,617,955	₽10,124,926	₽693,343	₽651,572	₽342,801	₽5,564,578	₽103,434,023
Additions	202,916	244,648	3,270,919	_	2,447,357	54,375	82,200	16,446	9,291,201	15,610,062
Transfers (Note 8)	_	6,712,533	43,454	_	_	_	_	_	(6,938,709)	(182,722)
Write-down and disposals	_	(460,704)	(67,231)	_	(106,375)	(2,269)	(44,921)	152	_	(681,348)
Adjustments (Note 19)	_	_	83,722	(15,271)	_	_	_	_	_	68,451
Balances at end of year	2,609,173	55,011,776	32,848,156	5,602,684	12,465,908	745,449	688,851	359,399	7,917,070	118,248,466
Accumulated Depreciation, Depletion and Amortization										
Balances at beginning of year	901,778	13,777,954	21,810,635	700,441	7,865,014	652,139	406,782	232,336	_	46,347,079
Depreciation, depletion and amortization	88,106	3,816,918	4,075,454	188,869	1,033,802	56,314	65,169	13,185	_	9,337,817
(Notes 23 and 24)										
Write-down and disposals	_	(456,192)	(58,695)	1,024	(103,883)	(1,941)	(33,195)	_	_	(652,882)
Balances at end of year	989,884	17,138,680	25,827,394	890,334	8,794,933	706,512	438,756	245,521	-	55,032,014
Net Book Value	₽1,619,289	₽37,873,096	₽7,020,762	₽4,712,350	₽3,670,975	₽38,937	₽250,095	₽113,878	₽7,917,070	₽63,216,452



The Group sold various equipment items at a net gain of P67.00 million and P37.27 million in 2020 and 2018, respectively and net loss of P14.85 million in 2019 (see Notes 21 and 27).

Transfer to property, plant and equipment in 2020 pertains to undeveloped land amounting to ₱362.57 million which will be used for the construction of batching plant (Note 8).

In 2019, the Group incurred a loss on write-down of property, plant and equipment amounting to ₱83.54 million due to the dismantling of the coal washing plant (nil in 2020 and 2018, see Note 24). In relation to the dismantling, the ₱182.72 million recovered parts and construction supplies that are still usable were transferred to "Equipment parts, materials in transit and supplies" (see Note 8).

'Power Plant, Buildings and Building Improvements' includes the ancillary gas turbine plant covered by the Ancillary Services and Procurement Agreement with the NGCP which was withdrawn in 2019 (see Note 35). Up to 2020, the Group has yet to secure a supply agreement for this plant. Accordingly, in 2020, the Group revisited the recoverable amount of the plant and recognized impairment loss amounting to ₱157.20 million (see Notes 3 and 27). The carrying value of this plant amounted to ₱1,073.94 million and ₱1,286.70 million as of December 31, 2020 and 2019.

Construction-in-progress

Construction-in-progress includes capitalized pre-construction costs for the thermal power plant of SRPGC amounting to ₱282.71 million as of December 31, 2020 (nil as of December 31, 2019; see Notes 12 and 35). Reclassifications from "Construction in progress" amounting to ₱8,415.60 million and ₱6,938.71 million pertain to the regular rehabilitation and completion of additional coal-fired thermal power plants and bunker-fired genset and other completed improvements on existing facilities.

Interest expense incurred on long-term debts capitalized as part of 'Construction in Progress' amounted to ₱21.74 million and ₱85.23 million in 2020 and 2019, respectively.

Coal mining properties

Coal mining properties include the expected cost of decommissioning and site rehabilitation of mine sites and future clean-up of its power plants. The impact of annual re-estimation is shown in the rollforward as an adjustment (see Note 19). Coal mining properties also include the stripping activity assets and exploration and evaluation assets for costs of materials and fuel used, cost of operating dump trucks, excavators and other equipment costs amount others.

As of December 31, 2020 and 2019, coal mining properties included in "Coal Mining Properties and Equipment" amounted to ₱5,160.28 million and ₱4,338.74 million, respectively.

Nickel mining properties

Nickel mining properties pertains to the Acoje project located in the Municipalities of Sta. Cruz and Candelaria, Province of Zambales (where the Group has an ongoing application on one of its mining properties, see Note 3) and the Berong project situated in Barangay Berong, Municipality of Quezon, Province of Palawan.

As of December 31, 2020 and 2019, nickel mining properties included in "Nickel Mining Properties and Equipment" amounted to ₱4,341.65 million and ₱4,690.69 million, respectively.

As security for timely payment, discharge, observance and performance of the loan provisions, the Group created, established, and constituted a first ranking real estate and chattel mortgage on present and future real estate assets and chattels owned by SLPGC in favor of the Security Trustee, for the benefit of all secured parties. In 2019, the Group was released on the real estate and chattel mortgage due to the prepayment of the loan (see Note 18).



13. Exploration and Evaluation Assets and Other Noncurrent Assets

Exploration and evaluation assets

Exploration and evaluation assets are capitalized expenditures that are directly related to the exploration and evaluation of the area covered by the Group's mining tenements. Exploration and evaluation assets amounted to ₱229.06 million and ₱226.32 million as of December 31, 2020 and 2019, respectively. These costs pertain to exploration activities on various nickel projects mainly in Zambales and Palawan mining areas that were covered by related exploration permits granted to the nickel mining entities.

Other noncurrent assets

Other noncurrent assets consists of the following:

	2020	2019
Cost to obtain a contract - net of current portion		
(Notes 3 and 9)	₽1,951,615	₽2,623,150
Deferred input VAT	1,135,078	1,074,179
Advances to suppliers and contractors	807,259	1,784,794
Equity investments designated at FVOCI	155,793	147,877
Deposits and funds for future investment	136,666	136,666
Refundable deposits (Notes 9 and 34)	92,708	68,491
Software cost	77,744	73,113
Claims for refunds and tax credits - net	13,475	90,729
Others (Note 34)	90,193	73,498
	₽4,460,531	₽6,072,497

Deferred input VAT

This pertains to the unamortized input VAT incurred from acquisition of capital assets mostly coming from the completed coal-fired thermal power plant and gas turbine, acquisition of capital goods and services for power plant maintenance program and acquisition of construction equipment.

Advances to suppliers and contractors

Advances to suppliers and contractors under noncurrent assets represent prepayment for the acquisition and construction of property, plant and equipment.

Equity investments designated at FVOCI

This account consists of the following:

	2020	2019
Quoted securities		_
Cost	₽ 50,747	₽50,747
Cumulative unrealized gains recognized in OCI	102,869	94,953
	153,616	145,700
Unquoted securities		_
Gross amount	110,388	110,388
Less allowance for probable loss	108,211	108,211
	2,177	2,177
	₽155,793	₽147,877



Quoted securities

The quoted securities include investments in golf and yacht club shares. Movements in the unrealized gains follow:

	2020	2019
Balance at beginning of year	₽94,953	₽77,290
Changes in fair values of equity investments		
designated at FVOCI	7,916	17,663
Balance at end of year	₽102,869	₽94,953

Unquoted securities

This account consists mainly of investments in various shares of stock in management services and leisure and recreation entities.

The aggregate cost of investments amounting to ₱108.21 million were fully provided with allowance for impairment as management assessed that investments on these shares of stock are not recoverable as of December 31, 2020 and 2019.

Deposits and funds for future investment

In 2012 and 2014, the Group entered into an agreement with a third party to purchase three holding companies (HoldCos) and three development companies (DevCos) with which the HoldCos have investments. The agreement sets out the intention of final ownership of the HoldCos and DevCos, where the Group will eventually own 73% of the HoldCos and 84% of the DevCos. The Group opened a bank account as required by the agreement and made available US\$2.80 million cash (bank account) from which payments of the shares will be drawn. Initial payments made for the assignment of 33% share in HoldCos and 40% share in DevCos amounted to US\$0.25 million and US\$0.75 million, respectively, which were drawn from the bank account.

The acquisition of shares, which are final and effective on date of assignment, imposes a condition that all pending cases faced by the third party, the three HoldCos and three DevCos are resolved in their favor. As of December 31, 2020 and 2019, the conditions set forth under the agreement have not yet been satisfied.

Refundable deposits

Refundable deposits pertain to utilities and security deposits which are measured at cost and will be recouped against future billings. This also includes rental deposits which are noninterest-bearing and are refundable 60 days after the expiration of the lease period.

Software cost

Movements in software cost account follow:

	2020	2019
Cost		_
Balance at beginning of year	₽ 472,543	₱422,642
Additions	56,785	49,901
Balance at end of year	529,328	472,543
Accumulated Amortization		_
Balance at beginning of year	399,430	346,694
Amortization (Notes 23 and 24)	52,154	52,736
Balance at end of year	451,584	399,430
Net Book Value	₽77,744	₽73,113



Claims for refunds and tax credits - net

These pertain to claims for refund and issuance of tax credit certificates from Bureau of Internal Revenue (BIR). The balance as of December 31, 2020 and 2019 is presented net of previously recognized allowance for impairment losses amounting to ₱15.29 million.

14. Short-term Debt

This account consists of the following:

	2020	2019
Bank loans	₽5,740,876	₽2,411,875
Acceptances and trust receipts payable	59,184	80,247
	₽5,800,060	₽2,492,122

Bank loans

The Group's bank loans consist of unsecured Peso-denominated short-term borrowings from local banks which bear annual interest ranging from 4.00% to 6.50% and 3.25% to 6.13% in 2020 and 2019, respectively, and are payable on monthly, quarterly and lump-sum bases on various maturity dates within the next 12 months after the reporting date.

During 2020 and 2019, the Group obtained various short-term loans from local banks primarily for working capital requirements.

Acceptances and trust receipts payable

Acceptances and trust receipts payable are used by the Group to facilitate payment for importations of materials, fixed assets and other assets. These are interest-bearing and with maturity of less than one (1) year.

Finance costs incurred on short-term borrowings and acceptances and trust receipts payable, net of capitalized borrowing cost, amounted to ₱406.56 million, ₱783.03 million and ₱298.77 million in 2020, 2019 and 2018, respectively (see Note 26).

15. Liabilities for Purchased Land

Liabilities for purchase of land represent the balance of the Group's obligations to various real estate property sellers for the acquisition of various parcels of land and residential condominium units. The terms of the deed of absolute sale covering the land acquisitions provided that such obligations are payable only after the following conditions, among others, have been complied with: (a) presentation by the property sellers of the original transfer certificates of title covering the purchased parcels of land; (b) submission of certificates of non-delinquency on real estate taxes; and (c) physical turnover of the acquired parcels of land to the Group.

The outstanding balance of liabilities for purchased land as of December 31, 2020 and 2019 follow:

	2020	2019
Current	₽849,024	₽673,025
Noncurrent	1,170,582	1,223,138
	₽2,019,606	₽1,896,163



Liabilities for purchased land were recorded at fair value at initial recognition. These are payable over a period of two (2) to four (4) years. The fair value is derived using discounted cash flow model using the discount rate ranging from 1.71% to 2.66% and 3.42% to 4.06% in 2020 and 2019, respectively, based on applicable rates for similar types of liabilities.

Accretion on unamortized discount on liabilities on purchased land in 2018 amounted to ₱2.36 million was recorded under "Finance costs" (nil in 2020 and 2019, see Note 26).

16. Accounts and Other Payables

This account consists of the following:

	2020	2019
Trade and other payables:		
Suppliers and subcontractors	₽13,152,132	₽13,353,090
Others	1,264,327	1,234,576
Accrued costs and expenses		
Project cost	2,328,386	2,698,127
Payable to DOE and local government		
Units (LGU, Note 30)	1,034,079	855,902
Interest	407,264	288,000
Salaries	267,050	255,657
Withholding and other taxes	168,392	174,265
Various operating expenses	1,369,020	1,013,269
Output VAT payable - net	2,696,350	2,349,601
Commission payable - current portion (Note 19)	1,381,209	1,624,865
Refundable deposits	365,310	409,893
Payable to related parties (Note 20)	306,504	254,466
Financial benefits payable	73,752	46,840
	₽24,813,775	₽24,558,551

Trade and other payables

Suppliers

Payable to suppliers includes liabilities to various foreign and local suppliers for open account purchases of equipment and equipment parts and supplies. These are noninterest-bearing and are normally settled on a 30 to 60-day credit terms.

Subcontractors

Payable to subcontractors arises when the Group receives progress billing from its subcontractors for the construction cost of a certain project and is recouped against monthly billings. These subcontractors were selected by the contract owners to provide materials, labor and other services necessary for the completion of a project. Payables to subcontractors are noninterest-bearing and are normally settled on 15 to 60-day credit terms.

Other payables

Other payables include retention payable on contract payments and payable to marketing agents and nickel mine right owners. Retention on contract payments is being withheld from the contractors as guaranty for any claims against them. These are settled and paid once the warranty period has expired. Payables to marketing agents and nickel mine right owners are noninterest-bearing and are normally settled within one (1) year.



Accrued costs and expenses

Accrued project cost

Accrued project cost pertains to direct materials, labor, overhead and subcontractor costs for work accomplished by the suppliers and subcontractors but were not yet billed to the Group.

Payable to DOE and LGU

Liability to DOE and LGU represents the share of DOE and LGU in the gross revenue from SMPC's coal production (including accrued interest on the outstanding balance), computed in accordance with the Coal Operating Contract (see Note 30).

Accrual of various operating expenses

This include accruals for contracted services, utilities, supplies, advertising, and other administrative expenses.

Commission payable

Commission payable pertains to the amount payable to sales agents for each contract that they obtain for the sale of pre-completed real estate units. These are settled based on the collection from the contract with customers with various terms up to a maximum of 10 years. The noncurrent portion of commission payable is presented under "Other noncurrent liability" account in the consolidated statements of financial position (see Note 19).

Output VAT payable

Output VAT payable pertains to the VAT due on the sale of goods or services by the Group, net of input VAT.

Refundable deposits

Refundable deposits consist mainly of deposits which are refundable due to cancellation of real estate sales as well as deposits made by unit owners upon turnover of the unit which will be remitted to its utility provider.

Financial benefits payable

As mandated by R.A. 9136 or the Electric Power Industry Reform Act (EPIRA) of 2001 and the Energy Regulations No. 1-94, issued by DOE, the BOD authorized the Group on June 10, 2010 to enter and execute a Memorandum of Agreement with the DOE relative to or in connection with the establishment of Trust Accounts for the financial benefits to the host communities equal to \$\mathbb{P}0.01\$ per kilowatt hour generated.

17. Contract Liabilities and Other Customers' Advances and Deposits

	2020	2019
Contract liabilities - real estate	₽6,208,544	₽6,385,129
Billings in excess of costs and estimated earnings on		
uncompleted contracts (Note 7)	6,347,438	6,760,923
Other customers' advances and deposits	4,117,644	3,271,715
	16,673,626	16,417,767
Less noncurrent portion of		
Contract liabilities - real estate	1,900,164	2,789,396
Billings in excess of costs and estimated		
earnings on uncompleted contracts	3,411,714	3,259,338
Current portion	₽11,361,748	₱10,369,033



Contract liabilities – real estate

Contract liabilities represent the payments of buyers which do not qualify yet for revenue recognition as real estate sales and any excess of collections over the recognized revenue on sale of real estate inventories. The movement in contract liabilities is mainly due to reservation sales and advance payment of buyers less real estate sales recognized upon reaching the buyer's equity threshold and from increase in percentage of completion of projects.

The amount of revenue recognized from amounts included in contract liabilities at the beginning of the year amounted to ₱3,439.30 million, ₱2,851.54 million, and ₱2,444.87 million in 2020, 2019 and 2018, respectively.

Billings in excess of costs and estimated earnings on uncompleted contracts

This pertains to billings in excess of total costs incurred and estimated earnings recognized in the construction segment.

Other customers' advances and deposits

Other customers' advances and deposits consist mainly of collections from real estate customers for taxes and fees payable for the transfer of title to customer such as documentary stamp taxes, transfer taxes and notarial fees.

18. Long-term Debt

Long-term debt pertains to the following obligations:

	2020	2019
Bank loans	₽ 46,088,910	₽44,413,604
Less noncurrent portion	40,663,165	32,974,892
Current portion	₽5,425,745	₽11,438,712

Details of the bank loans follow:

	Outstanding Balances				
	2020	2019	Maturity	Interest Rate	Payment Terms
Loans from banks and other	er institutions				
Term loans and corporate notes	₽28,215,000	₽ 25,566,668	Various maturities from 2020 to 2027	Interest rates based on applicable benchmark plus credit spread ranging from 60 to 75 basis points	Term loans: Payment shall be made on a quarterly basis Corporate notes:
					Payments shall be based on aggregate percentage of issue amount of each series equally divided over applicable quarters (4th/7th to 27th quarter) and the balance is payable at maturity

(Forward)



	Outstanding Balances		_		
	2020	2019	Maturity	Interest Rate	Payment Terms
Peso-denominated	₽17,847,451	₽18,700,443	Various	Fixed interest rates	Amortized/
loans			maturities from	ranging from	bullet
			2020 to 2027	4.00% to 5.13% and	
				floating interest	
				rates based	
				on applicable	
				benchmark plus credit spread	
				ranging from 25 to	
				60 basis points	
Liabilities on installment	55,653	118,910	Various	Interest at	Payable in equal
contracts receivable	,	,	maturities	prevailing	and continuous
				market rates	monthly payment
					not exceeding
					120 days
					commencing
					1 month from
	400 =03	210.505	•••	4.770/	date of execution
HomeSaver Bonds	198,793	210,505	Various	4.75% to	Tranche A, C,
			maturities from 2019 to 2023	5.25% p.a.	D, and F
			2019 to 2023		are payable in 3 years from the
					initial issue date;
					Tranche B, E and
					G is payable 5
					years from the
					initial issue date.
	46,316,897	44,596,526			
Less: Unamortized debt					
issue cost	227,987	182,922			
	₽46,088,910	₽44,413,604			

The movements in unamortized debt issue cost follow:

	2020	2019
Balance at beginning of year	₽182,922	₽100,212
Additions	112,875	132,750
Amortization (Note 26)	(67,810)	(50,040)
Balance at end of year	₽227,987	₽182,922

Interest expense on long-term debt, net of capitalized interest, recognized under 'Finance cost' amounted to ₱681.62 million, ₱637.64 million and ₱674.01 million in 2020, 2019 and 2018, respectively (see Note 26).

The schedule of repayments of loans based on existing terms are provided in Note 34.

Other relevant information on the Group's long-term borrowings are provided below:

• The loan agreements on long-term debt of certain subsidiaries provide for certain restrictions and requirements such as, among others, maintenance of financial ratios at certain levels. These restrictions and requirements were complied with by the respective subsidiaries as of December 31, 2020 and 2019.



- As discussed in Note 7, the installment contracts receivable under the receivable purchase agreements are used as collaterals in the loans payable obtained. These amounted to ₱55.65 million and ₱118.91 million as of December 31, 2020 and 2019, respectively, and these represent net proceeds from sale of portion of PDI's installment contracts receivable to local banks pursuant to the receivable purchase agreements entered into by PDI on various dates. The agreements also provide the submission of condominium certificates of title and their related postdated checks issued by the buyers.
- Long-term debt of Beta Electromechanical are secured by a chattel mortgage on the transportation equipment purchased using the proceeds of these loans.
- Except for the above-mentioned loans, all long-term debt of the Group are clean and unsecured and are compliant with their respective loan covenants.

19. Other Noncurrent Liabilities

The details of this account consist of:

	2020	2019
Commission payable - noncurrent portion (Note 16)	₽1,272,517	₽1,304,305
Provision for decommissioning and		
site rehabilitation costs (Note 3)	318,828	553,149
Lease liabilities (Note 32)	127,987	218,217
Trade and other payables (Note 16)	14,786	38,080
	₽1,734,118	₽2,113,751

Provision for decommissioning and site rehabilitation costs

The Group makes full provision for the future cost of rehabilitating the coal mine sites on a discounted basis on the development of the coal mines. These provisions were recognized based on the Group's internal estimates. Assumptions based on the current regulatory requirements and economic environment have been made, which management believes are reasonable bases upon which to estimate the future liability. These estimates are reviewed annually to take into account any material changes to the assumptions.

However, actual rehabilitation costs will ultimately depend upon future market prices for the necessary decommissioning works required which will reflect market conditions at the relevant time. Furthermore, the timing of rehabilitation is likely to depend on when the mines cease to produce at economically viable rates. This, in return, will depend upon future ore and coal prices, which are inherently uncertain.

Provision for decommissioning and site rehabilitation costs also include cost of rehabilitation of the Group's power plants and nickel ore mine sites. Discount rates used by the Group to compute for the present value of liability for decommissioning and mine site rehabilitation costs are from 1.85% to 4.07% in 2020, 4.46% to 8.58% in 2019 and 7.07% to 7.27% in 2018. Segment breakdown of provision for decommissioning and site rehabilitation costs follows:

	2020	2019
Coal	₽254,525	₽500,085
Nickel	39,625	30,345
On-grid power	24,678	22,719
	₽318,828	₽553,149



The rollforward analysis of the provision for decommissioning and site rehabilitation costs account follows:

	2020	2019
Balance at beginning of year	₽553,149	₽466,535
Effect of change in estimates (Note 12)	(259,496)	68,451
Actual usage	_	(14,545)
Accretion of interest (Note 26)	25,175	32,708
Balance at end of year	₽318,828	₽553,149

The Group revised its mine work program based on the current conditions of the mining operations. Management revisited certain procedures, practices and assumptions on its existing rehabilitation plan (e.g., timing of mining operations, reforestation requirements, movement of the overburden) which resulted to adjustment in the previously estimated provision for decommissioning and mine site rehabilitation costs.

Resulting changes in estimate pertaining to the Group's minesites amounted to (\$\frac{2}259.50\$ million) and \$\frac{2}{2}68.45\$ million (recognized as adjustment to 'Coal mining properties and equipment' and 'Nickel mining properties and equipment' under property, plant and equipment account) in 2020 and 2019, respectively (see Note 12).

Trade and other payables

Noncurrent trade and other payables include noninterest-bearing payable to suppliers and subcontractors and accrued expenses which are expected to be settled within two (2) to three (3) years from the reporting date and retention contract payment that is being withheld from the contractors as guaranty for any claims which are expected to be settled a year after the turn-over of projects.

20. Related Party Transactions

Parties are considered to be related if one party has the ability, directly or indirectly, to control the other party or exercise significant influence over the other party in making financial and operating decisions. Parties are also considered to be related if they are subject to common control or common significant influence which include affiliates. Related parties may be individuals or corporate entities. Transactions entered into by the Group with affiliates are made at normal commercial prices and terms. These are settled in cash, unless otherwise specified.

The significant related party transactions entered into by the Group with its related parties and the amounts included in the accompanying consolidated financial statements with respect to these transactions follow:

		2020	
	Reference	Volume	Due from (Due to)
Receivable from related parties (Note 6)			
Construction contracts	(a)	₽ 547,175	₽293,457
Sale of marine vessels	(b)	349,070	102,390
Equipment rentals	(c)	2,021	_
Sale of materials and reimbursement of shared	, ,		
and operating expenses	(d)	244,992	195,369
	·		₽591,216

(Forward)



	2020		
	Reference	Volume	Due from (Due to)
Payable to related parties (Note 16)			<u> </u>
Shiploading, coal delivery and coal handling	(f)	₽646,661	(₽181,605)
Other general and administrative expense	(g)	51,653	(25,114)
Aviation services	(h)	14,452	(27,239)
Office and parking rental	(i)	62,633	(37,465)
Freight charges	(k)	7,750	(13,326)
Nickel delivery	(1)	152,178	(21,755)
			(₽306,504)

	2019		
			Due from
	Reference	Volume	(Due to)
Receivable from related parties (Note 6)			
Construction contracts	(a)	₽1,076,420	₽405,639
Equipment rentals	(c)	25,953	28,907
Sale of materials and reimbursement of shared			
and operating expenses	(d)	38,083	58,918
			₽493,464
Payable to related parties (Note 16)			
Payable to affiliates	(e)	₽8,384	(₱11,433)
Shiploading, coal delivery and coal handling	(f)	207,050	(147,040)
Other general and administrative expense	(g)	106,806	(17,708)
Aviation services	(h)	250,337	(22,445)
Office and parking rental	(i)	76,341	(28,598)
Labor charges	(j)	_	(444)
Freight charges	(k)	11,000	(15,604)
Nickel delivery	(1)	_	(11,194)
·	·		(₱254,466)

- (a) The Group provides services to its other affiliates in relation to its construction projects. Outstanding receivables lodged in "Receivables from related parties" amounted to ₱293.46 million and ₱405.64 million as of December 31, 2020 and 2019, respectively. In an addition, billings in excess of costs and estimated earning on uncompleted contracts from its affiliates amounted to ₱952.07 million and ₱680.74 million as of December 31, 2020 and 2019, respectively.
- (b) The Group sold a marine vessel to its affiliate with outstanding receivables amounted to ₱102.39 million as of December 31, 2020 (nil as of December 31, 2019).
- (c) The Group rents out its equipment to its affiliates for their construction projects.
- (d) The Group paid for the contracted services, material issuances, diesel, rental expenses and other supplies of its affiliates.
- (e) This mainly pertains to amount of rental collections made by the Group on behalf of the affiliates.
- (f) Certain affiliates had transactions with the Group for services rendered such as shiploading, coal delivery and coal handling.



- (g) A shareholder of the Group provides maintenance of the Group's accounting system, Navision, which is used by some of the Group's subsidiaries. Related expenses are presented as part of "Miscellaneous" under "Operating expenses" in consolidated statements of income. In addition, the Group has reimbursable expenses for security services, professional fees, among others.
- (h) An affiliate of the Group transports visitors and employees from point to point in relation to the Group's ordinary course of business and vice versa and bills the Group for the utilization costs of the aircrafts. The related expenses are included in "Cost of sales and services".
- (i) An affiliate had transactions with the Group for office and parking rental of units to which related expenses are presented as part of "Operating expenses" in the consolidated statements of income.
- (j) Outstanding payable to affiliate for labor charges incurred by the Group, which are initially paid by the affiliate in behalf of the Group, amounted to ₱0.44 million as of December 31, 2019 (nil as of December 31, 2020).
- (k) The Group entered into an agreement with its affiliate for the delivery of construction materials purchased by the Group.
- (l) An affiliate provides the Group various barges and tugboats for use in the delivery of nickel ore to its various customers.

Terms and conditions of transactions with related parties

Outstanding balances as of December 31, 2020 and 2019, are unsecured and noninterest-bearing, and are all due within one year, normally within 30-60 day credit term.

The Group has approval process and established limits when entering into material related party transactions. The Related Party Transaction Review Committee shall approve all material related party transactions before their commencement. Material related party transactions shall be identified taking into account the related party registry. Transactions amounting to 10% or more of the total consolidated assets of the Group that were entered into with an unrelated party that subsequently becomes a related party may be excluded from the limits and approval process requirement.

As of December 31, 2020 and 2019, the Group has not made any allowance for expected credit loss relating to amounts owed by related parties. The Group applies a general approach in calculating the ECL. The Group has established a provision matrix that is based on its historical credit loss experience, adjusted for forward-looking factors specific to the affiliates and the economic environment.

Compensation of Key Management Personnel

Key management personnel of the Group include all directors and senior management. The aggregate compensation and benefits of key management personnel of the Group follows:

	2020	2019	2018
Short-term employee benefits	₽ 147,864	₽199,552	₽336,947
Post-employment benefits (Note 23)	1,709	14,605	39,134
	₽149,573	₽214,157	₽376,081

There are no agreements between the Group and any of its directors and key officers providing for benefits upon termination of employment, except for such benefits to which they may be entitled under the Group's pension plan.



21. Equity

Capital Stock

As of December 31, 2020 and 2019, the Parent Company's capital stock as of December 31, 2020 and 2019 consists of:

	Authorized	
	Capital Stock	Outstanding
Common shares, ₱1 par value	19,900,000,000	13,277,470,000
Preferred shares, ₱1 par value	100,000,000	3,780
Less: Treasury shares		2,820
		960

The preferred stock is redeemable, convertible, non-voting, non-participating and cumulative with par value of \$\mathbb{P}\$1.00 per share. The preferred shareholders' right of converting the preferred shares to common shares expired in March 2002.

Below is the summary of the Parent Company's track record of registration of securities with the SEC as of December 31, 2020:

	Number	Number of
	of Shares	holders of
	Registered	securities
	(in billions)	as of year end
December 31, 2018	13.28	696
Add/(Deduct) Movement	_	22
December 31, 2019	13.28	718
Add/(Deduct) Movement	_	(11)
December 31, 2020	13.28	707

Retained Earnings

In accordance with SEC Memorandum Circular No. 11 issued in December 2008, the Parent Company's retained earnings available for dividend declaration as of December 31, 2020 and 2019 amounted to ₱2,286.05 million and ₱3,797.76 million, respectively.

Under the tax code, publicly held corporations are allowed to accumulate retained earnings in excess of capital stock and are exempt from improperly accumulated earnings tax.

Dividend declaration

The Parent Company's BOD approved the declaration of cash dividends in favor of all its stockholders as follows:

	2020	2019	2018
March 5, 2020, ₱0.23 per share regular cash dividend to shareholders on record as of March 23, 2020, payable on or before April 3, 2020.	₽3,053,818	₽-	₽-
March 5, 2020, ₱0.25 per share special cash dividend to shareholders on record as of March 23, 2020, payable on or before April 3, 2020.	3,319,368	_	_
(Forward)	3,317,300		



	2020	2019	2018
April 10, 2019, ₱0.28 per share regular cash dividend			
to shareholders on record as of			
April 29, 2019, payable on or before			
May 10, 2019.	₽-	₽3,717,692	₽-
April 10, 2019, ₱0.20 per share special cash dividend			
to shareholders on record as of			
April 29, 2019, payable on or before			
May 10, 2019.	_	2,655,494	_
November 19, 2018, ₱0.48 per share special cash			
dividend to shareholders on record as of			
December 5, 2018, payable on or before			
December 18, 2018.	_	_	6,373,186
March 8, 2018, ₱0.28 per share regular cash dividend			
to shareholders on record as of March 23, 2018,			
payable on or before			
April 6, 2018.	_	_	3,717,692
March 8, 2018, ₱0.20 per share special cash dividend			
to shareholders on record as of March 23, 2018,			
payable on or before			
April 6, 2018.	_	_	2,655,494
	₽6,373,186	₽6,373,186	₽12,746,372

On various dates in 2020, 2019 and 2018, partially-owned subsidiaries of the Group declared dividends amounting to ₱6,141.54 million, ₱5,637.89 million and ₱9,753.68 million, respectively, of which dividends to noncontrolling-interest amounted to ₱2,421.81 million, ₱2,390.25 million, and ₱4,010.62 million, respectively. The unpaid dividends to noncontrolling-interests as of December 31, 2020 amounted to ₱114.37 million (nil as of December 31, 2019, see Note 16).

The unappropriated retained earnings include undistributed net earnings amounting to \$\textstyle{P}62,098.72\$ million and \$\textstyle{P}61,100.13\$ million as of December 31, 2020 and 2019, respectively, representing accumulated equity in the net earnings of consolidated subsidiaries, associates and jointly controlled entities accounted for under the equity method. These are not available for dividend declaration until declared by the subsidiaries, associates and the joint ventures representing accumulated equity.

Capital Management

The primary objective of the Group's capital management strategy is to ensure that it maintains a strong credit rating and healthy capital ratios in order to support its business and maximize shareholder value.

The Group manages its capital structure and makes adjustments to it, in light of changes in economic conditions. To maintain or adjust the capital structure, the Group may adjust the dividend payment to shareholders or issue new shares. There were no changes made in the Group's capital management objectives, policies or processes. The Group considers total equity attributable to equity holders of the Parent Company less net accumulated unrealized gains on equity investments designated at FVOCI, as capital.

The Group is not subject to any externally imposed capital requirements.



22. Employee Benefits

Retirement Plans

The Group has a funded, noncontributory, defined benefit pension plan covering substantially all of its regular employees. Provisions for pension obligations are established for benefits payable in the form of retirement pensions. Benefits are dependent on years of service and the respective employee's final compensation. The Group updates the actuarial valuation every year by hiring the services of a third party professionally qualified actuary. The latest actuarial valuation report of the retirement plans was made as of December 31, 2020.

Certain entities within the Group are under the Multiemployer Retirement Plan (the Plan). The Group's retirement funds are administered by appointed trustee banks which are under the supervision of the respective Board of Trustees (BOT) of the plans. The responsibilities of the BOT, among others, include the following:

- To hold, invest and reinvest the fund for the exclusive benefits of the members and beneficiaries
 of the retirement plan and for this purpose the BOT is further authorized to designate and appoint
 a qualified Investment Manager with such powers as may be required to realize and obtain
 maximum yield on investment of the fund; and,
- To make payments and distributions in cash, securities and other assets to the members and beneficiaries of the Plan.

Under the existing regulatory framework, Republic Act No. 7641, *The New Retirement Law*, requires a provision for retirement pay to qualified private sector employees in the absence of any retirement plan in the entity, provided however that the employee's retirement benefits under any collective bargaining and other agreements shall not be less than those provided under the law. The law does not require minimum funding of the plan.

The following table summarizes the components of net pension expense (included in "Salaries, wages and employee benefits" account) and pension income (included in "Other income" account) for the years ended December 31 (see Notes 24 and 27):

Pension Expense

	2020	2019	2018
Current service cost	₽188,775	₽101,693	₽115,697
Net interest expense (income) on benefit			
obligation and plan assets	(29,670)	1,036	7,545
Effect of the asset limit	15,734	6,439	3,790
Total pension expense	₽174,839	₽109,168	₽127,032

Pension Income

	2020	2019	2018
Current service cost	₽-	₽36,417	₽38,463
Net interest income on benefit obligation			
and plan assets	_	(126,937)	(95,242)
Effect of the asset limit	_	65,869	44,362
Total pension income	₽-	(₱24,651)	(₱12,417)



Movements in the fair value of plan assets of the Group follow:

	2020	2019
Balance at beginning of year	₽2,348,323	₽2,915,718
Interest income	124,256	226,179
Remeasurement losses	(156,378)	(840,688)
Benefits paid from plan assets	(50,870)	(40,597)
Contributions	162,511	87,711
Balance at end of year	₽2,427,842	₽2,348,323

Changes in the present value of the defined benefit obligation follow:

	2020	2019
Balances at beginning of year	₽1,821,721	₽1,357,784
Current service cost	188,775	138,110
Interest expense	94,586	100,278
Benefits paid - from plan assets	(50,870)	(40,597)
Benefits paid - direct payments	(13,348)	(11,717)
Remeasurement losses (gains) arising from:		
Financial assumptions	308,288	253,466
Demographic assumptions	45,668	(43,641)
Experience adjustments	(43,130)	68,038
Balances at end of year	₽2,351,690	₽1,821,721

Below is the net pension asset for those entities within the Group with net pension asset position:

	2020	2019
Fair value of plan assets	₽1,676,956	₽1,689,683
Present value of funded defined benefit obligations	(817,920)	(660,420)
	859,036	1,029,263
Effect on asset ceiling	(150,996)	(302,509)
Net pension asset	₽708,040	₽726,754

Movements in the net pension asset follow:

	2020	2019
Net pension asset at beginning of year	₽726,754	₽915,400
Remeasurements loss recognized in other		
comprehensive income	(1,815)	(206,579)
Net pension income (expense)	(16,899)	17,933
Net pension asset at end of year	₽708,040	₽726,754

Movements in the effect of asset ceiling follow:

	2020	2019
Effect of asset ceiling at beginning of year	₽302,509	₽892,791
Interest on the effect of asset ceiling	15,734	72,308
Changes in the effect of asset ceiling	(167,247)	(662,590)
Effect of asset ceiling at end of year	₽150,996	₽302,509



Below is the net pension liability for those entities within the Group with net pension liability position:

	2020	2019
Present value of funded defined benefit obligations	(₱1,533,770)	(₱1,161,301)
Fair value of plan assets	750,886	658,640
Net pension liability	(₽782,884)	(₱502,661)

Movements in the net pension liability follow:

	2020	2019
Net pension liability at beginning of year	(₱ 502,661)	(₱268,046)
Net pension income (expense)	(157,940)	103,686
Remeasurement loss recognized in other		
comprehensive income	(239,571)	(356,072)
Benefits paid - direct payment	13,348	7,289
Contributions	103,940	10,482
Net pension liability at end of year	(₽782,884)	(₱502,661)

Breakdown of remeasurements recognized in other comprehensive income in 2020 and 2019 follow:

	2020	2019
Remeasurement losses on plan assets	(₽156,378)	(₱840,688)
Remeasurement losses on defined benefit		
obligations	(310,826)	(277,863)
Changes in the effect of asset ceiling	167,247	662,590
Net remeasurement losses on pension plans	(299,957)	(455,961)
Income tax effect	89,987	136,788
Net remeasurement losses on pension plans		_
- net of tax	(₽209,970)	(₱319,173)

The Group does not expect to contribute to the pension funds in 2021.

The major categories and corresponding fair values of plan assets and liabilities by class of the Group's Plan as at the end of each reporting period are as follows:

	2020	2019
Cash and cash equivalents		_
Cash in banks	₽20,887	₽ 67,988
Time deposits	135,965	94,588
	156,852	162,576
Investments in stocks		_
Common shares of domestic corporations		
Quoted	962,344	1,080,810
Unquoted	110,093	67,852
Preference shares	4,006	11,894
	1,076,443	1,160,556

(Forward)



	2020	2019
Investment in government securities		_
Fixed rate treasury notes (FXTNs)	₽665,248	₽ 448,885
Retail treasury bonds (RTBs)	86,873	233,632
	752,121	682,517
Investment in other securities and debt instruments		_
AAA rated debt securities	436,656	328,289
Not rated debt securities	_	8,896
	436,656	337,185
Other receivables	7,596	11,791
Accrued trust fees and other payables	(633)	(592)
Benefits payable	(1,193)	(5,710)
Fair value of plan assets	₽2,427,842	₽2,348,323

Trust fees paid in 2020, 2019 and 2018 amounted to ₱2.23 million, ₱1.78 million and ₱1.87 million, respectively.

The composition of the fair value of the Fund includes:

- Cash and cash equivalents include savings and time deposit with various banks and special deposit account with Bangko Sentral ng Pilipinas (BSP SDA).
- *Investment in stocks* includes investment in common and preferred shares both traded and not traded in the PSE.
- Investment in government securities includes investment in Philippine RTBs and FXTNs.
- *Investments in other securities and debt instruments* include investment in long-term debt notes and retail bonds.
- *Other receivables* includes interest and dividends receivable generated from investments included in the plan.
- Accrued trust fees and other payables pertain mainly to charges of trust or in the management of the Plan.

The overall administration and management of the plan rest upon the Plan's BOT. The voting rights on the above securities rest to the BOT for funds directly held through the Group's officers and indirectly for those entered into through other trust agreements with the trustee bank authorized to administer the investment and reinvestments of the funds.

The cost of defined benefit pension plans and the present value of the pension obligation are determined using actuarial valuations. The actuarial valuation involves making various assumptions. The principal assumptions used in determining pension and post-employment medical benefit obligations for the defined benefit plans are shown below:

	2020	2019	2018
Discount rate	3.72% to 4.14%	4.95% to 7.97%	7.34% to 7.91%
Salary increase rate	3.00% to 10.00%	3.00% to 10.00%	3.00% to 10.00%

The weighted average duration of significant defined benefit obligation per segment are as follows (average number of years):

	2020	2019
Construction and others	11 years	11 years
Coal mining	6 years	5 years
Nickel mining	11 years	11 years



	2020	2019
Real estate development	15 years	14 years
Power - On grid	12 years	10 years
Power - Off grid	13 years	11 years

There are no unusual or significant risks to which the Plan exposes the Group. However, in the event a benefit claim arises under the Retirement Plan and the Retirement Fund is not sufficient to pay the benefit, the unfunded portion of the claim shall immediately be due and payable from the Group to the Retirement Fund.

There was no plan amendment, curtailment, or settlement recognized for the years ended December 31, 2020 and 2019.

Sensitivity analysis on the actuarial assumptions

Each sensitivity analysis on the significant actuarial assumptions was prepared by remeasuring the Defined Benefit Obligation (DBO) at the reporting date after first adjusting one of the current assumptions according to the applicable sensitivity increment or decrement (based on changes in the relevant assumption that were reasonably possible at the valuation date) while all other assumptions remained unchanged. The sensitivities were expressed as the corresponding change in the DBO.

It should be noted that the changes assumed to be reasonably possible at the valuation date are open to subjectivity, and do not consider more complex scenarios in which changes other than those assumed may be deemed to be more reasonable.

	Increase		
	(decrease)	2020	2019
Discount rates	+100 basis points	(₽256,762)	(₱181,439)
	-100 basis points	303,369	211,821
Salary increases	+1.00%	293,774	207,782
	-1.00%	(253,159)	(180,240)

Asset-liability matching strategies

Each year, an Asset-Liability Matching Strategy (ALM) is performed with the result being analyzed in terms of risk-and-return profiles. It is the policy of the Trustee that immediate and near-term retirement liabilities of the Group's Retirement Fund are adequately covered by its assets. As such, due considerations are given that portfolio maturities are matched in accordance with due benefit payments. The retirement fund's expected benefit payments are determined through the latest actuarial reports.

Funding arrangements

The Group is not required to pre-fund the future defined benefits payable under the Retirement Plan before they become due. For this reason, the amount and timing of contributions to the Retirement Fund are at the Group's discretion. However, in the event a benefit claim arises and the Retirement Fund is insufficient to pay the claim, the shortfall will then be due and payable from the Group to the Retirement Fund.



Shown below is the maturity analysis of the undiscounted benefit payments:

	2020	2019
Less than 1 year	₽571,487	₽565,327
More than 1 year to 5 years	450,868	425,520
More than 5 years to 10 years	936,966	853,608
	₽1,959,321	₽1,844,455

23. Costs of Sales and Services

Details of costs of sales and services follow:

	2020	2019	2018
Cost of Sales			
Cost of real estate held for sale and development			
(Note 8)	₽11,582,195	₽11,926,324	₽13,183,915
Fuel and lubricants	5,582,492	5,957,048	3,414,380
Depreciation and amortization			
(Notes 11, 12, 13 and 32)	3,854,978	4,242,780	3,347,696
Materials and supplies	2,117,454	5,407,241	3,672,345
Direct labor	1,415,364	1,426,917	973,100
Commission expense (Note 9)	963,492	833,405	1,119,930
Outside services	960,917	1,266,387	851,188
Production overhead	752,461	1,620,517	1,023,793
Hauling, shiploading and handling costs			
(Note 20)	616,971	390,335	18,594
Provision for decommissioning and			
site rehabilitation costs (Note 19)	_	_	436,523
Others	30,320	71,899	73,828
	27,876,644	33,142,853	28,115,292
Cost of Services			
Materials and supplies	9,096,464	9,275,096	9,093,678
Depreciation and amortization			
(Notes 11, 12, 13 and 32)	3,696,117	3,668,845	4,381,879
Direct labor	3,587,095	3,738,171	3,432,717
Outside services	3,548,630	3,278,855	2,301,411
Production overhead	2,320,557	2,119,996	1,105,418
Fuel and lubricants	1,100,875	1,482,606	1,452,632
Spot purchases of electricity	434,638	2,826,761	1,203,199
Hauling, shiploading and handling costs			
(Note 20)	144,117	288,458	278,321
Others	121,262	233,020	523,784
	24,049,755	26,911,808	23,773,039
	₽51,926,399	₽60,054,661	₽51,888,331

Cost of real estate sales presented in the consolidated statements of income includes cost of running hotel and property management operations amounting to ₱121.33 million, ₱227.04 million and ₱177.74 million for 2020, 2019 and 2018, respectively.

Related revenue from hotel and property management operations amounted to ₱224.24 million, ₱445.80 million and ₱339.96 million in 2020, 2019 and 2018, respectively.



Depreciation, depletion and amortization included in the consolidated statements of income follow:

	2020	2019	2018
Included in:			_
Cost of electricity sales	₽3,531,613	₽2,937,938	₽3,706,189
Cost of coal mining	2,633,644	3,804,839	3,028,172
Cost of construction contracts and others	767,251	730,907	675,690
Cost of nickel mining	317,823	247,733	97,580
Cost of real estate development	300,764	190,208	221,944
Operating expenses (Note 24)	614,929	1,290,458	1,702,225
	₽8,166,024	₽9,202,083	₽9,431,800
Depreciation, depletion and amortization of:			
Property, plant and equipment (Note 12)	₽8,508,551	₽9,337,817	₽10,260,534
Other noncurrent assets (Note 13)	52,154	52,736	48,110
Investment properties (Note 11)	14,764	14,794	14,826
Right-of-use assets (Note 32)	29,378	68,282	_
	₽8,604,847	₽9,473,629	₽10,323,470

Depreciation, depletion and amortization capitalized in ending inventories and mine properties included in 'Property, Plant and Equipment' amounted to ₱438.82 million, ₱271.55 million and ₱891.67 million in 2020, 2019 and 2018, respectively.

Salaries, wages and employee benefits included in the consolidated statements of income follow:

	2020	2019	2018
Presented under:			
Costs of sales and services	₽5,002,459	₽5,165,088	₱4,405,817
Operating expenses (Note 24)	1,981,194	1,966,441	1,905,353
	₽6,983,653	₽7,131,529	₽6,311,170

24. Operating Expenses

This account consists of:

	2020	2019	2018
Salaries, wages and employee benefits			
(Notes 22 and 23)	₽1,981,194	₽1,966,441	₽1,905,353
Government share (Note 30)	1,813,594	3,927,055	3,569,015
Taxes and licenses	1,306,650	1,411,869	1,270,078
Outside services	827,176	560,858	306,854
Depreciation and amortization			
(Notes 11, 12, 13 and 23)	614,929	1,290,458	1,702,225
Repairs and maintenance	611,802	726,923	844,949
Insurance	271,480	362,608	179,835
Rent (Notes 20 and 32)	209,688	179,788	230,045
Advertising and marketing	194,499	320,657	311,480
Supplies	161,452	108,574	100,621
Communication, light and water	132,084	153,876	166,778

(Forward)



	2020	2019	2018
Entertainment, amusement and recreation	₽130,440	₽141,566	₽151,683
Transportation and travel	118,297	150,442	152,507
Provision for expected credit losses, probable			
losses assets - net (Notes 6 and 9)	60,121	135,749	30,825
Association dues	44,473	56,457	72,928
Commission	1,761	6,389	2,182
Loss on write-down of property, plant and			
equipment (Notes 3 and 12)	_	83,536	_
Miscellaneous (Notes 10 and 20)	434,048	575,023	643,303
	₽8,913,688	₽12,158,269	₽11,640,661

In 2020, 2019 and 2018, the Group recorded accelerated depreciation for its power generation units amounting to P101.23 million, P549.95 million and P1.210.10 million, respectively, due to planned rehabilitation of the Group's 2x300MW coal-fired power plant in Calaca, Batangas.

25. Finance Income

Finance income is derived from the following sources:

	2020	2019	2018
Interest on:			
Installment contracts receivable			
(Note 6)	₽313,001	₽ 277,659	₽253,288
Short-term placements (Note 4)	162,205	330,972	360,666
Bank savings accounts (Note 4)	27,846	207,718	180,444
Others	_	180,188	_
	₽503,052	₽996,537	₽794,398

Others pertain to interest income related to claims from Power Sector Assets and Liabilities Management (PSALM) and National Power Corporation (NPC) which was collected in 2019.

26. Finance Costs

The finance costs are incurred from the following:

	2020	2019	2018
Long-term debt (Note 18)	₽681,615	₽637,639	₽674,012
Short-term debt (Note 14)	406,563	783,027	298,773
Amortization of debt issuance cost			
(Note 18)	67,810	50,040	42,659
Accretion on unamortized discount on			
liabilities for purchased land and			
provision for decommissioning and			
site rehabilitation costs			
(Notes 15 and 19)	25,175	32,708	123,134
Lease liabilities (Note 32)	9,909	20,038	_
	₽1,191,072	₽1,523,452	₽1,138,578



27. Other Income (Charges) - Net

This account consists of:

	2020	2019	2018
Forfeitures and cancellation of real estate			
contracts	₽524,904	₽1,070,414	₽770,951
Sales of fly ash	180,213	166,197	189,762
Foreign exchange gains (losses)	113,290	(40,453)	(388,172)
Rental income (Note 11)	75,040	109,833	184,076
Gain (loss) on sale of property, plant and			
equipment - net (Note 12)	₽67,003	(₱14,847)	₽37,269
Reversal of allowance for doubtful			
accounts (Note 6)	(952)	5,136	_
Gain (loss) on financial asset at FVPL	, ,		
(Note 5)	_	(643,476)	91,592
(Forward)		· ·	
Recoveries from insurance claims and			
claims from third party settlement	_	668,393	287,766
Pension income (Note 22)	_	24,651	12,417
Gain on sale of undeveloped parcel of			
land	_	_	1,021,763
Others - net (Notes 5, 12 and 32)	75,060	72,186	51,555
	₽1,034,558	₽1,418,034	₽2,258,979

Gain (loss) on financial asset at FVPL

This pertains to net gain or loss on financial assets at FVPL related to the fair value gain settle differences with a retail electricity supplier. This includes realized loss of ₱398.03 million in 2019 and realized gain of ₱65.82 million in 2018 (see Note 5).

Recoveries from insurance claims and claims from third party settlement

Recoveries from insurance claims amounting to ₱668.39 million and ₱232.99 million in 2019 and 2018, respectively, pertain to the amount reimbursed by the insurer on insured equipment of SLPGC that were damaged in 2018. The amount recognized is net of related cost of repairs incurred.

Others – net

Others include penalty charges, holding fees, fees for change in ownership, transfer fees, restructuring fees, lease facilitation fees, gain on pre-termination of option contract and lease contract modification, and others, net of loss recognized for the impairment of gas turbine power plant.

28. Income Tax

The provision for income tax shown in the consolidated statements of income consists of:

	2020	2019	2018
Current	₽1,367,877	₽1,962,046	₽2,733,108
Deferred	(53,940)	(311,189)	363,744
Final	30,635	108,052	108,387
	₽1,344,572	₽1,758,909	₽3,205,239



The components of net deferred tax assets as of December 31, 2020 and 2019 follow:

	2020	2019
Deferred tax assets on:		_
Allowance for:		
Expected credit losses	₽ 505,562	₽516,978
Inventory obsolescence	21,580	21,580
Unrealized gross loss on construction contracts	235,226	337,296
NOLCO	192,788	194,128
Pension liabilities – net	₽133,531	₽73,355
Impairment	47,012	47,012
Unrealized foreign exchange loss	16,263	13,390
Provision for decommissioning and		
site rehabilitation	10,382	9,147
Accruals of expenses	5,590	5,491
Others	14,828	77,885
	1,182,762	1,296,262
Deferred tax liabilities on:		_
Unrealized gross loss on construction contracts	(243,011)	(180,230)
Unrealized foreign exchange gain	(1,130)	
Pension assets – net	_	(1,297)
	(244,141)	(181,527)
	₽938,621	₽1,114,735

The components of net deferred tax liabilities as of December 31, 2020 and 2019 follow:

	2020	2019
Deferred tax assets on:		_
Pension liabilities - net	₽103,142	₽111,413
Unrealized gross profit on construction contracts	27,880	_
Allowance for expected credit losses	21,421	21,421
Others	1,200	38,592
	153,643	171,426
Deferred tax liabilities on:		_
Excess of book over tax income pertaining to		
real estate sales	(2,867,112)	(3,192,118)
Unamortized fair value on nickel mining rights		
acquired	(1,283,165)	(1,338,826)
Capitalized interest on real estate for sale and		
development deducted in advance	(463,841)	(380,804)
Deferred commission expense	(174,471)	(51,269)
Unrealized foreign exchange gain - net	(76,918)	(77,741)
Pension assets - net	(50,820)	(34,743)
Unrealized gross profit on construction contracts	(27,193)	(166,610)
Unamortized transaction cost on loans payable	(46,372)	(32,986)
Mine rehabilitation	(4,682)	(4,524)
Others	(111,125)	(103,293)
	(5,105,699)	(5,382,914)
	(P 4,952,056)	(₱5,211,488)



The Group has the following deductible temporary differences, NOLCO and MCIT that are available for offset against future taxable income or tax payable for which deferred tax assets have not been recognized:

	2020	2019
Allowance for impairment losses	₽437,889	₽280,693
NOLCO	192,434	178,377
Allowance for probable losses	52,957	52,957
Pension liabilities - net	_	16,993
MCIT	12,184	3,498

Deferred tax assets are recognized only to the extent that taxable income will be available against which the deferred tax assets can be used.

The Group did not recognize deferred tax assets on NOLCO and MCIT from the following periods:

Year Incurred	NOLCO	MCIT	Expiry Year
2020	₽14,476	₽11,235	2023
2019	19,983	221	2022
2018	157,975	728	2021
	₽192,434	₽12,184	_

Rollforward analysis of the Group's NOLCO and MCIT follows:

_	NOLCO		MCIT	
_	2020	2019	2020	2019
Balances at beginning of year	₽178,377	₽2,104,911	₽3,498	₽3,499
Additions	14,476	19,983	11,235	221
Expirations and usage	(419)	(1,946,517)	(2,549)	(222)
Balances at end of year	₽192,434	₽178,377	₽12,184	₽3,498

The reconciliation of the statutory income tax rate to the effective income tax rate follows:

	2020	2019
Statutory income tax rate	30.00%	30.00%
Adjustments for:		
Nondeductible expenses	1.97	0.90
Effect of OSD availment	0.85	(0.34)
NOLCO	0.17	0.12
Changes in unrecognized deferred tax assets	(0.05)	0.98
Excess costs of construction contracts	(0.09)	(0.10)
Interest income subjected to final tax at a lower		
rate - net	(0.17)	(0.29)
Nontaxable equity in net earnings of associates		
and jointly controlled entities	(5.30)	(3.26)
Income under income tax holiday	(11.76)	(19.40)
Impairment of goodwill		2.96
Others	(0.26)	(0.98)
Effective income tax rate	15.36%	10.59%



Registrations with Department of Energy and BOI

a. Certain power generation companies - Registration with the BOI
Certain power generation companies in the Group have been registered with the BOI.
Accordingly, they are entitled, among others, to ITH incentives covering 4 to 10 years. To be able to avail of the incentives, these companies are required to maintain a minimum equity level.
As of December 31, 2020 and 2019, the Group have complied with the requirements.

In 2020 and 2019, the Group availed of tax incentive in the form of ITH on its income under registered activities amounting to ₱322.57 million and ₱1,039.74 million, respectively.

b. SMPC - Expanding Producer of Coal (Narra and Molave Minesite)
On August 31, 2012 and February 24, 2016, BOI has granted SMPC Certificate of Registration (COR) as New Producer of Coal in accordance with the provisions of the Omnibus Investments Code of 1987 in relation to the operation in Narra Minesite (formerly Bobog) (COR No. 2012-183) and Molave Minesite (COR No. 2017-042), respectively.

As a registered entity, SMPC is entitled to the following incentives for the two CORs, among others:

- (a) ITH incentive for four (4) years from January 2015 and January 2017 for Narra Minesite and Molave Minesite, respectively, or actual start of commercial operations, whichever is earlier, but in no case earlier than the date of registration.
- (b) Income qualified for ITH availment shall not exceed by more than 10%, the projected income represented by SMPC in its application provided the project's actual investments and employment match SMPC's representation in the application.

Corporate Recovery and Tax Incentive for Enterprise (CREATE) Act

In February 2021, the Bicameral Conference Committee of both the Senate and the Congress have ratified the Bicameral Committee's version of the proposed "Corporate Recovery and Tax Incentives for Enterprises (CREATE) Act", which seeks to reduce the corporate income tax rate and rationalize the current fiscal incentives by making them time-bound, targeted and performance-based. Once the approved bill is submitted to the Office of the President for approval, the President can either approve or veto the fully enrolled bill; or approve or veto only certain provisions of the bill. If the bill is approved or the 30-day time period for the Office of the President to veto the bill has lapsed, the bill will then be enacted as a law.

The key changes of the submitted CREATE bill for approval are as follows:

- Effective July 1, 2020, RCIT rate is decreased from 30% to 20% for corporations with total assets of \$\mathbb{P}\$100.0 million or below and taxable income of \$\mathbb{P}\$5.0 million and below. All other corporations not meeting the criteria will be subject to lowered RCIT rate of 25% from 30%;
- Effective July 1, 2020 and for a period of 3 years, MCIT rate will lowered from 2% to 1% of gross income; and
- Improperly accumulated earnings tax of 10% will be repealed.



The RCIT and MCIT applied in the preparation of the Group's financial statements as at and for the year December 31, 2020 are based on the substantially enacted tax rates existing as of the balance sheet date which are 30% RCIT and 2% MCIT. Should the CREATE bill be subsequently enacted as a law prior to the filing deadline of the 2020 annual income tax return on April 15, 2021 and the retrospective effectivity beginning July 1, 2020 for both RCIT and MCIT are carried in the enacted bill, the excess accrued RCIT and MCIT as of the balance sheet date will be considered as reversal of income tax accrual in 2021.

29. Earnings Per Share

The following table presents information necessary to calculate basic/diluted earnings per share on net income attributable to equity holders of the Parent Company (amounts in thousands, except basic/diluted earnings per share):

	2020	2019	2018
Net income attributable to equity holders			
of Parent Company	₽5,858,949	₽10,533,131	₽14,512,939
Divided by weighted average number			
of common shares	13,277,470	13,277,470	13,277,470
Basic/diluted earnings per share	₽0.44	₽0.79	₽1.09

There were no dilutive potential ordinary shares. Accordingly, no diluted earnings per share is presented in 2020, 2019 and 2018.

30. Coal Operating Contract with DOE

The DOE issued Coal Operating Contract (COC) to SMPC which gives it the exclusive right to conduct exploration, development and coal mining operations on Semirara Island. In return for the mining rights granted to SMPC, the Government is entitled to receive annual royalty payments consisting of the balance of the gross income after deducting operating expenses, operator's fee and special allowance. The DOE, through the Energy Resources Development Bureau, approved the exclusion of coal produced and used solely by SMPC to feed its power plant in determining the amount due to DOE. SMPC's provision for DOE's share under this contract and to the different LGU in the province of Antique, under the provisions of the Local Government Code of 1991, amounted to ₱1,813.59 million, ₱3,927.06 million and ₱3,569.02 million in 2020, 2019 and 2018, respectively, included under "Operating expenses" in the consolidated statements of income (see Note 24). Payable to DOE and LGU amounting to ₱1,034.08 million and ₱855.90 million as of December 31, 2020 and 2019, respectively, are included under the "Accounts and other payables" account in the consolidated statements of financial position (see Note 16).

31. Material Partly-Owned Subsidiary

The financial information of the Group's subsidiaries with material noncontrolling-interest are provided below. These information are based on amounts in the consolidated financial statements of the subsidiary.



Semirara Mining and Power Corporation (SMPC) and Subsidiaries

	2020	2019
Consolidated statements of financial position		
Current assets	₽23,978,257	₱21,603,135
Noncurrent assets	47,167,468	50,605,989
Total assets	71,145,725	72,209,124
Current liabilities	16,521,155	13,994,698
Noncurrent liabilities	12,439,559	13,978,526
Total liabilities	28,960,714	27,973,224
Equity	₽42,185,011	₽44,235,900
Consolidated statements of comprehensive		
Consolidated statements of comprehensive income		
Revenue	₽28,250,369	₱44,252,105
Cost of sales	19,699,417	26,647,159
Gross profit	8,550,952	17,604,946
Operating expenses	(4,554,062)	(7,364,921)
Other expenses - net	(577,542)	(856,360)
Income before income tax	3,419,348	9,383,665
Provision for (benefit from) income tax	132,598	(295,126)
Net income	3,286,750	9,678,791
Other comprehensive loss	(24,454)	(62,393)
Total comprehensive income	₽3,262,296	₽9,616,398
Cash flow information	· · · · · · · · · · · · · · · · · · ·	
Operating	₽9,816,715	₽24,138,059
Investing	(4,176,124)	(12,375,335)
Financing	(4,044,738)	(7,247,824)
Effect of exchange rate changes on cash and cash	(, , ,	(, , , ,
equivalents	31,652	39,233
Net increase in cash and cash equivalents	₽1,627,505	₽4,554,133

The accumulated balances of material noncontrolling-interest of SMPC and subsidiaries as at December 31, 2020 and 2019 amounted to ₱18,656.91 million and ₱19,546.85 million, respectively. Dividends paid to noncontrolling interests amounted to ₱2,303.47 million in 2020 and 2019.

32. Leases

The Group as a Lessee

The Group has lease contracts for various items of land, office spaces and foreshore leases used in its operations. Leases of land and foreshore lease generally have lease terms between five (5) and 25 years, while office spaces generally have lease terms of two (2) to seven (7) years. The Group also has certain leases of office spaces, warehouse and storage spaces which have lease terms of 12 months or less. The Group applies the 'short-term lease' recognition exemption for these leases.



Movements in the Group's right-of-use assets and lease liabilities follow:

Right of use assets

	Year ended December 31, 2020			
	Land	Office space	Total	
Cost			_	
Balances at beginning of year	₽ 169,020	₽ 165,677	₽334,697	
Additions	8,566	1,454	10,020	
Balances at end of year	177,586	167,131	344,717	
Accumulated amortization				
Balances at beginning of year	18,488	49,794	68,282	
Amortization (Notes 23 and 24)	18,718	10,660	29,378	
Balances at end of year	37,206	60,454	97,660	
Contract modification (Note 27)	_	(63,963)	(63,963)	
	₽140,380	₽42,714	₽183,094	

	Year ended December 31, 2019			
	Land	Office space	Total	
Effect of adoption of PFRS 16	₽169,020	₽161,326	₽330,346	
Additions	_	4,351	4,351	
Balances at end of year	169,020	165,677	334,697	
Amortization (Notes 23 and 24)	18,488	49,794	68,282	
	₽150,532	₽115,883	₽266,415	

Lease liabilities

	2020	2019
Beginning balance	₽218,217	₽261,096
Additions	10,020	4,361
Payment	(43,872)	(67,268)
Accretion (Note 26)	9,909	20,028
Contract modification (Note 27)	(66,287)	
	₽127,987	₽218,217

The following are the amounts recognized in consolidated statements of income in 2020 and 2019:

	2020	2019
Depreciation expense of right-of-use assets		
charged to:		
Cost of sales and services (Note 23)	₽ 7,268	₽23,296
Operating expenses (Note 24)	22,110	44,986
Expenses relating to short-term leases charged to		
operating expenses (Note 24)	209,688	179,788
Interest expense on lease liabilities (Note 26)	9,909	20,038
	₽248,975	₽268,108

The Group has several lease contracts that include extension and termination options. These options are negotiated by management to provide flexibility in managing the leased-asset portfolio and align with the Group's business needs. Management exercises significant judgement in determining whether these extension and termination options are reasonably certain to be exercised (see Note 3).



In 2020, the Group entered into lease contract modification in its office space to revise the lease term to 12 months. Following PFRS 16, the Group derecognized the outstanding right-of use assets and lease liabilities, and recognized gain on lease contract modification presented under "Other income (charges) - net" in consolidated statements of income amounting to ₱2.32 million (see Note 27).

As of December 31, 2020 and 2019, future undiscounted minimum lease payments under operating lease are as follows:

	2020	2019
Within one year	₽57,458	₽91,300
After one year but not more than five years	84,524	193,425
More than five years	48,469	56,690
	₽190,451	₽341,415

Operating Lease - As Lessor

The Group entered into lease agreements with third parties covering its investment property portfolio (see Note 11). The lease agreements provide for a fixed monthly rental with an escalation ranging from 5.00% to 7.00% and 3.00% to 7.00% annually in 2020 and 2019, respectively. These are renewable under the terms and condition agreed with the lessees.

As of December 31, 2020 and 2019, future minimum lease receivables under the aforementioned operating lease are as follows:

	2020	2019
Within one year	₽33,066	₽31,860
After one year but not more than five years	69,994	83,772
More than five years	16,470	24,538
	₽ 119,530	₽140,170

33. Operating Segments

Business Segment Information

For management purposes, the Group is organized into seven (7) major business units that are largely organized and managed separately according to industry. Reporting operating segments are as follows:

- Construction and others engaged in various construction projects and construction-related businesses such as production and trading of concrete products, handling steel fabrication and electrical and foundation works.
- Coal mining engaged in the exploration, mining and development of coal resources on Semirara Island in Caluya, Antique.
- Nickel mining engaged primarily in mining and selling nickel ore from existing stockpile in Acoje mines in Zambales and Berong mines in Palawan.
- Real estate focused in mid-income residential development carried under the brand name DMCI Homes. It is also engaged in hotel services and property management.
- On-grid Power engaged in power generation through coal-fired power plants providing electricity to distribution utilities and indirect members of WESM.



- Off-grid Power engaged in power generation through satellite power plants providing electricity to areas that are not connected to the main transmission grid.
- Water includes share in net earnings from associates, MWHCI and Subic Water, which are engaged in water services for the west portion of Metro Manila and Olongapo City and Subic Bay Freeport, respectively.

No operating segments have been aggregated to form the above reportable operating segments. Management monitors the operating results of its business units separately for the purpose of making decisions about resource allocation and performance assessment. Segment performance is evaluated based on revenue, earnings before interest, income taxes and depreciation and amortization (EBITDA) and operating profit or loss, and is measured consistently in the consolidated financial statements. The Group's management reporting and controlling systems use accounting policies that are the same as those described in Note 2 in the summary of significant accounting policies under PFRSs.

EBITDA is the measure of segment profit (loss) used in segment reporting and comprises of revenues, cost of sales and services and selling and general administrative expenses before interest, taxes and depreciation and amortization.

The Group disaggregates its revenue information in the same manner as it reports its segment information. The Group, through its on-grid power segment, has electricity sales to a power distribution utility company that accounts for about 5%, 7% and 10% of the Group's total revenue in 2020, 2019 and 2018, respectively.

Group financing (including finance costs and finance income) and income taxes are also managed per operating segments. Transfer prices between operating segments are on an arm's length basis in a manner similar to transactions with third parties.

Business Segments

The following tables present revenue, net income and depreciation and amortization information regarding business segments for the years ended December 31, 2020, 2019 and 2018 and property, plant and equipment additions, total assets and total liabilities for the business segments as of December 31, 2020, 2019 and 2018.



Year ended December 31, 2020 Real Estate Power Power Construction **Parent** and Others* **Coal Mining** Nickel Mining Development On-Grid Off-Grid Water Total Company ₽16,741,971 ₱16,488,547 ₽2,471,999 **₽16,266,887 ₽11,761,902** ₽3,968,793 ₽-**₽67,700,099** Revenue 1,546,131 Equity in net earnings of associates and joint ventures (307)(3,846)1,550,284 Other income (expense) (3,677)229,762 (30,036)733,125 102,816 700 1.868 1,034,558 1,550,284 70,280,788 16,738,294 16,718,002 2,441,963 16,996,166 11.864,718 3,969,493 1.868 Cost of sales and services (before depreciation and amortization 14,935,397 9,646,668 610,882 12,789,063 3,966,053 2,427,241 44,375,304 1,813,594 1,813,594 Government share (Note 24) General and administrative expense (before depreciation and amortization) 679,698 382,970 658,709 2,052,167 1,941,256 618,448 151,917 6,485,165 15,615,095 11,843,232 1,269,591 14,841,230 5,907,309 3,045,689 151,917 52,674,063 **EBITDA** 1,123,199 4,874,770 1,172,372 2,154,936 5,957,409 923,804 1,550,284 (150,049)17,606,725 Other income (expenses) Finance income (cost) (Notes 25 and 26) (20,271)(336,852)2,143 316,295 (705,016)(16,124)71,805 (688,020)Depreciation and amortization (Notes 23 and 24) (784,436)(2,680,127)(347,848)(445,781)(3,624,099)(278,490)(5,243)(8,166,024)Pretax income 318,492 1,857,791 826,667 2,025,450 1,628,294 629,190 1,550,284 (83,487)8,752,681 172,827 245,260 654,276 92,324 1,344,572 Provision for income tax (Note 28) 60,008 104,702 15,175 ₽145,665 ₽1,797,783 **₽581,407** ₽1,371,174 ₽1,523,592 ₽536,866 ₽1,550,284 (¥98,662) ₽7,408,109 Net income Net income attributable to noncontrolling-interests 24,957 779,408 98,584 1,471 644,740 1,549,160 Net income attributable to equity holders of the Parent Company ₽120,708 ₽1,018,375 ₽482,823 ₽1,369,703 ₽878,852 ₽536,866 ₽1,550,284 (₽98,662) ₽5,858,949 Segment Assets ₽5,662,912 **₽1.092.649** ₽2,421,678 ₽159,462 ₽3,349,381 ₱18,918,450 Cash ₽1,466,101 ₽4,766,267 ₽-2,065,604 11,504,253 1,562,046 131,152 21,907,872 1,236,647 2,788 38,410,362 Receivables and contract assets 1,690,932 6,856,198 268,322 40,892,821 3,883,945 303,171 53,895,389 Inventories Investment in associates and joint venture 58,380 807,049 15,725,132 16,590,561 Fixed assets** 3,601,813 8,740,323 4,991,661 37,797,435 5,223,732 62,385,520 2,025,565 4,991 Others 4.369.833 939,465 619,978 5,458,362 1.912.838 836,267 56.514 14,193,257 ₽22,691,312 ₽23,760,944 ₽7,103,762 ₽75,857,936 ₽7,759,279 ₽-₽19,138,806 ₽204,393,539 **₽48,081,500** Segment Liabilities ₽6,262,469 ₽32,193 ₽-₱10.378.964 ₽-₽-₽-₽-₽16,673,626 Contract liabilities Short-term and long-term debt 877,825 5,853,255 28,314,873 14.020.817 2,822,200 51,888,970 8,486,029 2,311,982 13,348,918 1,538,404 80,045 34,628,172 Others 6,601,009 2,261,785 ₽15,626,323 ₽12,486,457 ₽2,311,982 ₽52,042,755 **₽16,282,602** ₽4,360,604 ₽-₽80,045 ₽103,190,768 Other disclosures Property, plant and equipment additions (Note 12) ₽739,140 ₽3,179,867 ₱113,250 ₽453,883 ₽2,589,369 ₽869,332 ₽-₽1,103 ₽7,945,944 Acquisition of land for future development (Note 8) 3,213,209 3,213,209 362,568 362,568 Transfer of undeveloped land (Notes 8 and 12)



^{*}Revenue from construction segment includes sales and service revenue from Wire Rope.

^{**}Includes property, plant and equipment, investment properties and exploration and evaluation assets

				Year end	ded December 31, 2	019			
	Construction			Real Estate	Power	Power		Parent	
	and Others*	Coal Mining	Nickel Mining	Development	On-Grid	Off-Grid	Water	Company	Total
Revenue	₽18,770,559	₱29,085,433	₽1,610,297	₽18,584,388	₽15,169,123	₽4,541,421	₽–	₽-	₽87,761,221
Equity in net earnings of associates and joint ventures	_	691	_	(1,364)	_	_	1,803,058	_	1,802,385
Other income (expense)	33,378	(14,929)	42,153	1,118,345	214,361	21,366	_	3,360	1,418,034
	18,803,937	29,071,195	1,652,450	19,701,369	15,383,484	4,562,787	1,803,058	3,360	90,981,640
Cost of sales and services (before depreciation and									
amortization	15,852,434	13,855,809	432,747	13,000,136	5,961,492	2,917,280	_	_	52,019,898
Government share (Note 24)	_	3,927,055	_	_	_	_	_	_	3,927,055
General and administrative expense (before									
depreciation and amortization)	750,661	648,581	575,095	2,307,468	2,079,807	642,560	_	59,722	7,063,894
	16,603,095	18,431,445	1,007,842	15,307,604	8,041,299	3,559,840	_	59,722	63,010,847
EBITDA	2,200,842	10,639,750	644,608	4,393,765	7,342,185	1,002,947	1,803,058	(56,362)	27,970,793
Other income (expenses)								,	
Finance income (cost) (Notes 25 and 26)	(36,656)	(511,128)	7,597	331,161	(543,594)	(26,105)	_	251,810	(526,915)
Impairment of goodwill		· _	(1,637,430)	_			_	_	(1,637,430)
Depreciation and amortization (Notes 23 and 24)	(795,172)	(3,974,890)	(301,529)	(332,591)	(3,538,027)	(253,381)	_	(6,493)	(9,202,083)
Pretax income	1,369,014	6,153,732	(1,286,754)	4,392,335	3,260,564	723,461	1,803,058	188,955	16,604,365
Provision for income tax (Note 28)	384,914	(30,456)	100,874	1,363,867	(221,882)	112,278	_	49,314	1,758,909
Net income	₽984,100	₽6,184,188	(P 1,387,628)	₽3,028,468	₽3,482,446	₽611,183	₽1,803,058	₽139,641	₽14,845,456
Net income attributable to noncontrolling-interests	54,317	2,681,085	67,983	8,343	1,500,597	_	_	_	4,312,325
Net income attributable to equity holders of the Parent									
Company	₽929,783	₱3,503,103	(₱1,455,611)	₽3,020,125	₱1,981,849	₽611,183	₽1,803,058	₽139,641	₽10,533,131
Segment Assets									
Cash	₽3,392,025	₽3,243,914	₽865,148	₽5,897,157	₱3,213,170	₽46,963	₽-	₽4,939,446	₽21,597,823
Receivables and contract assets	9,710,153	1,281,338	49,645	20,192,449	2,654,612	1,483,069	_	6,551	35,377,817
Inventories	1,222,789	6,384,701	321,080	37,593,332	3,834,869	309,682	_	_	49,666,453
Investment in associates and joint venture	58,380	51,203	_	825,677	_	_	_	14,279,098	15,214,358
Fixed assets**	3,659,060	10,000,076	5,190,450	1,722,497	38,556,292	4,446,604	_	9,719	63,584,698
Others	4,052,613	1,632,117	583,995	5,433,339	2,681,923	908,722	_	53,143	15,345,852
	₽22,095,020	₱22,593,349	₽7,010,318	₽71,664,451	₽50,940,866	₽7,195,040	₽-	₽19,287,957	₽200,787,001
Segment Liabilities									
Contract liabilities	₽6,760,924	₽32,124	₽-	₽9,624,719	₽-	₽-	₽-	₽-	₽16,417,767
Short-term and long-term debt	218,562	4,900,000	_	25,786,129	13,697,035	2,304,000	_	_	46,905,726
Others	8,402,980	6,199,825	2,190,502	12,801,540	3,302,154	1,663,553	_	64,880	34,625,434
	₽15,382,466	₽11,131,949	₽2,190,502	₽48,212,388	₽16,999,189	₽3,967,553	₽-	₽64,880	₽97,948,927
Other disclosures									
Property, plant and equipment additions (Note 12)	₽1,999,822	₽3,380,166	₽92,428	₽722,283	₽8,413,577	₽999,141	₽ –	₽2,645	₽15,610,062
Acquisition of land for future development (Note 8)	_	_	_	6,649,655	_	_	_	_	6,649,655



^{*}Revenue from construction segment includes sales and service revenue from Wire Rope.

**Includes property, plant and equipment, investment properties and exploration and evaluation assets

Year ended December 31, 2018

				y ear end	ied December 31, 2	018			
	Construction			Real Estate	Power	Power		Parent	
	and Others*	Coal Mining	Nickel Mining	Development	On-Grid	Off-Grid	Water	Company	Total
Revenue	₽15,011,271	₽23,185,658	₽1,211,751	₽20,572,250	₽18,782,906	₽4,079,024	₽-	₽–	₽82,842,860
Equity in net earnings of associates and joint ventures	_	(430)	_	_	_	_	1,826,087	_	1,825,657
Other income (expense)	9,685	(328,621)	31,771	1,964,492	555,540	22,182	_	3,930	2,258,979
	15,020,956	22,856,607	1,243,522	22,536,742	19,338,446	4,101,206	1,826,087	3,930	86,927,496
Cost of sales and services (before depreciation and									
amortization	12,005,694	9,233,912	294,683	14,481,585	5,203,521	2,939,376	_	_	44,158,771
Government share (Note 24)	_	3,569,015	_	_	_	_	_	_	3,569,015
General and administrative expense (before									
depreciation and amortization)	633,521	727,021	509,665	2,263,714	1,822,599	335,980	_	76,906	6,369,406
	12,639,215	13,529,948	804,348	16,745,299	7,026,120	3,275,356	_	76,906	54,097,192
EBITDA	2,381,741	9,326,659	439,174	5,791,443	12,312,326	825,850	1,826,087	(72,976)	32,830,304
Other income (expenses)									
Finance income (cost) (Notes 25 and 26)	(4,124)	(361,787)	326	214,485	(452,138)	(33,508)	_	292,566	(344,180)
Depreciation and amortization (Notes 23 and 24)	(700,536)	(3,060,127)	(116,187)	(368,260)	(4,962,269)	(223,328)	_	(1,093)	(9,431,800)
Pretax income	1,677,081	5,904,745	323,313	5,637,668	6,897,919	569,014	1,826,087	218,497	23,054,324
Provision for income tax (Note 28)	404,678	19,906	128,397	1,762,763	724,427	104,468	_	60,600	3,205,239
Net income	₽1,272,403	₽5,884,839	₽194,916	₽3,874,905	₽6,173,492	₽464,546	₽1,826,087	₽157,897	₱19,849,085
Net income attributable to noncontrolling-interests	₽40,079	₽2,554,605	₽77,449	₽-	₽2,664,013	₽-	₽-	₽-	₽5,336,146
Net income attributable to equity holders of the									
Parent Company	₽1,232,324	₽3,330,234	₽117,467	₽3,874,905	₽3,509,479	₽464,546	₽1,826,087	₽157,897	₽14,512,939
Segment Assets									
Cash	₽1,881,020	₽863,765	₽605,546	₽6,158,935	₽1,039,043	₽308,805	₽-	₽4,624,850	₽15,481,964
Receivables and contract assets	6,770,091	2,433,171	164,572	17,627,209	4,885,401	1,306,806	_	10,110	33,197,360
Inventories	1,480,882	7,799,002	290,691	30,262,122	4,564,381	294,442	_	_	44,691,520
Investment in associates and joint venture	58,380	52,384	_	293,241	_	_	_	13,826,646	14,230,651
Fixed assets**	2,403,776	11,144,571	5,568,132	1,399,443	33,235,079	3,707,894	_	11,088	57,469,983
Others	3,392,404	2,426,216	2,297,993	5,004,160	3,635,478	501,136	_	75,850	17,333,237
	₽15,986,553	₽24,719,109	₽8,926,934	₽60,745,110	₽47,359,382	₽6,119,083	₽-	₽18,548,544	₽182,404,715
Segment Liabilities									
Contract liabilities	₽3,120,188	₽47,042	₽-	₽8,086,109	₽1,710,015	₽-	₽-	₽-	₽12,963,354
Short-term and long-term debt	175,756	7,906,388	_	18,771,488	12,583,200	2,084,500	_	_	41,521,332
Others	6,555,522	7,592,050	2,548,493	12,064,517	2,373,213	1,387,346	_	29,444	32,550,585
	₽9,851,466	₱15,545,480	₽2,548,493	₽38,922,114	₽16,666,428	₽3,471,846	₽ -	₽29,444	₽87,035,271
Other disclosures									
Property, plant and equipment additions (Note 12)	₽1,068,059	₽4,636,119	₽55,857	₽463,926	₽4,367,137	₽1,446,366	₽ –	₽1,753	₽12,039,217
Acquisition of land for future development (Note 8)	-	-	-	2,872,017	_	· –	_	_	2,872,017



^{*}Revenue from construction segment includes sales and service revenue from Wire Rope.

**Includes property, plant and equipment, investment properties and exploration and evaluation assets.

34. Financial Risk Management Objectives and Policies

The Group's principal financial instruments comprise interest-bearing loans and borrowings. The main purpose of these financial instruments is to raise financing for its operations and capital expenditures. The Group also has various significant other financial assets and liabilities, such as receivables and payables which arise directly from its operations.

The main risks arising from the use of financial instruments are liquidity risk, market risk and credit risk. The Group's BOD reviews and approves policies for managing each of these risks and they are summarized below.

a. Liquidity Risk

Liquidity risk is the risk that an entity will encounter difficulty in meeting obligations associated with financial liabilities. The Group seeks to manage its liquidity profile to be able to service its maturing debts and to finance capital requirements. The Group maintains a level of cash and cash equivalents deemed sufficient to finance operations.

A significant part of the Group's financial assets that are held to meet the cash outflows include cash equivalents and accounts receivables. Although accounts receivables are contractually collectible on a short-term basis, the Group expects continuous cash inflows. In addition, although the Group's short-term deposits are collectible at a short notice, the deposit base is stable over the long term as deposit rollovers and new deposits can offset cash outflows.

Moreover, the Group considers the following as mitigating factors for liquidity risk:

- It has available lines of credit that it can access to answer anticipated shortfall in sales and
 collection of receivables resulting from timing differences in programmed inflows and
 outflows.
- It has very diverse funding sources.
- It has internal control processes and contingency plans for managing liquidity risk. Cash flow reports and forecasts are reviewed on a weekly basis in order to quickly address liquidity concerns. Outstanding trade receivables are closely monitored to avoid past due collectibles.
- The Group regularly evaluates its projected and actual cash flows. It also continuously assesses conditions in the financial markets for opportunities to pursue fund-raising activities. Fund-raising activities may include bank loans and capital market issues both on-shore and off-shore which is included in the Group's corporate planning for liquidity management.

The following table summarizes the maturity profile of the Group's financial assets and financial liabilities as of December 31, 2020 and 2019, based on contractual undiscounted cash flows. The table also analyses the maturity profile of the Group's financial assets in order to provide a complete view of the Group's contractual commitments.

_			2020		
	Within	Beyond 1 year to 2	Beyond 2 years to 3	Beyond 3	
	1 year	years	years	years	Total
Financial assets at amortized cost Cash in banks and cash equivalents Receivables - net	₽18,896,749	₽–	₽-	₽-	₽18,896,749
Trade: General construction Real estate Electricity sales	7,339,232 6,492,700 2,745,277	196,883 - -	- - -	- - -	7,536,115 6,492,700 2,745,277

(Forward)



			2020		
		Beyond 1	Beyond 2		
	Within	year to 2	years to 3	Beyond 3	
	1 year	years	years	years	Total
Coal mining	₽1,439,960	₽-	₽-	₽-	₽1,439,960
Nickel mining	110,570	_	_	_	110,570
Merchandising and others	95,194	_	_	_	95,194
Receivables from related parties	591,216	-	-	-	591,216
Other receivables	1,411,223	_	_	_	1,411,223
Other assets					
Refundable deposits	243,036	86,222	6,486	_	335,744
Deposit in escrow fund	229,207	_	_	_	229,207
Security deposits	· –	_	2,886	_	2,886
	39,594,364	283,105	9,372	_	39,886,841
Other Financial Liabilities					
Short-term debt*	5,826,370	_	_	_	5,826,370
Accounts and other payables**	21,608,231	_	_	_	21,608,231
Liabilities for purchased land	1,833,515	19,303	60,985	105,803	2,019,606
Long-term debt*	11,430,839	10,877,318	11,451,269	19,761,308	53,520,734
Total undiscounted financial					
liabilities	40,698,955	10,896,621	11,512,254	19,867,111	82,974,941
Liquidity gap	(P 1,104,591)	(P 10,613,516)	(P 11,502,882)	(P 19,867,111)	(P 43,088,100)

^{*}Including future interest payment.
**Excluding nonfinancial liabilities.

			2019		
		Beyond 1	Beyond 2		
	Within	year to 2	years to 3	Beyond 3	
	1 year	years	years	years	Total
Financial assets at amortized cost		-			
Cash in banks and cash equivalents	₱21,575,120	₽-	₽-	₽-	₽21,575,120
Receivables - net					
Trade:					
General construction	5,146,716	1,353,069	_	_	6,499,785
Real estate	3,233,500	_	_	_	3,233,500
Electricity sales	3,779,023	_	_	_	3,779,023
Coal mining	813,416	_	_	_	813,416
Nickel mining	116,907	_	_	_	116,907
Merchandising and others	105,437	_	_	_	105,437
Receivables from related					
parties	493,464	_	_	_	493,464
Other receivables	1,217,991	_	_	_	1,217,991
Other assets					
Refundable deposits	356,828	68,491	_	_	425,319
Deposit in escrow fund	181,178	_	_	_	181,178
Security deposits	_	2,875	_	_	2,875
Total undiscounted financial assets	37,019,580	1,424,435	_	_	38,444,015
Other Financial Liabilities					
Short-term debt*	2,699,114	_	_	_	2,699,114
Accounts and other payables**	21,501,506	158,962	71,720	_	21,732,188
Liabilities for purchased land	673,025	1,037,047	19,303	166,788	1,896,163
Long-term debt*	16,837,644	6,635,018	9,438,986	14,206,431	47,118,079
Total undiscounted financial					
liabilities	41,711,289	7,831,027	9,530,009	14,373,219	73,445,544
Liquidity gap	(P 4,691,709)	(P 6,406,592)	(P 9,530,009)	(P 14,373,219)	(P 35,001,529)
*Including future interest navment					



^{*}Including future interest payment. **Excluding nonfinancial liabilities

b. Market Risk

Market risk is the risk of loss to future earnings, to fair values or to future cash flows that may result from changes in the price of a financial instrument. The value of a financial instrument may change as a result of changes in equity prices, market prices, interest rates and foreign currency exchange rates.

The sensitivity analyses have been prepared on the following bases:

- Equity price risk movements in equity indices
- Market price risk movements in one-year historical coal and nickel prices
- WESM price risk movement in WESM price for energy
- Interest rate risk movement in market interest rate on unsecured bank loans
- Foreign currency risk yearly movement in the foreign exchange rates

The assumption used in calculating the sensitivity analyses of the relevant income statement item is the effect of the assumed changes in respective market risks. This is based on the financial assets and financial liabilities held at December 31, 2020 and 2019.

c. Equity Price Risk

The Group's equity price risk exposure at year-end relates to financial assets whose values will fluctuate as a result of changes in market prices, principally, equity securities classified as Equity investment designated at FVOCI.

Quoted securities are subject to price risk due to changes in market values of instruments arising either from factors specific to individual instruments or their issuers or factors affecting all instruments traded in the market. The Group's market risk policy requires it to manage such risks by setting and monitoring objectives and constraints on investments; diversification plan; and limits on investment in each industry or sector.

The analyses below are performed for reasonably possible movements in the Philippine Stock Exchange (PSE) index for quoted shares and other sources for golf and club shares with all other variables held constant, showing the impact on equity:

			Effect on equity		
	Change in v	ariable	(Other comprehensi	ve income)	
	2020	2019	2020	2019	
PSE	+8.06%	+21.01%	(₽596)	(₱2,388)	
	-8.06%	-21.01%	596	2,388	
Others	+8.46%	+13.56%	626	1,541	
	-8.46%	-13.56%	(626)	(1,541)	

The sensitivity analyses shown above are based on the assumption that the movement in PSE composite index and other quoted equity securities will be most likely be limited to an upward or downward fluctuation of 8.06% and 8.46% in 2020 and 21.01% and 13.56% in 2019, respectively.

The Group, used as basis of these assumptions, the annual percentage change in PSE composite index and annual percentage change of quoted prices as obtained from published quotes of golf and club shares.



The impact of sensitivity of equity prices on the Group's equity excludes the impact on transactions affecting the consolidated statements of income.

d. Commodity Price Risk

Price risk is the risk that the fair value or future cash flows of a financial instrument will fluctuate because of changes in market prices (other than those arising from interest rate risk or currency risk), whether those changes are caused by factors specific to the individual financial instrument or its issuer, or factors affecting all similar financial instruments traded in the market.

Coal

The price that the Group can charge for its coal is directly and indirectly related to the price of coal in the world coal market. In addition, as the Group is not subject to domestic competition in the Philippines, the pricing of all of its coal sales is linked to the price of imported coal. World thermal coal prices are affected by numerous factors outside the Group's control, including the demand from customers which is influenced by their overall performance and demand for electricity. Prices are also affected by changes in the world supply of coal and may be affected by the price of alternative fuel supplies, availability of shipping vessels as well as shipping costs.

As the coal price is reset on a periodic basis under coal supply agreements, this may increase its exposure to short-term coal price volatility.

There can be no assurance that world coal prices will be sustained or that domestic and international competitors will not seek to replace the Group in its relationship with its key customers by offering higher quality, better prices or larger guaranteed supply volumes, any of which would have a materially adverse effect on the Group's profits.

To mitigate this risk, the Group continues to improve the quality of its coal and diversify its market from power industry, cement industry, other local industries and export market. This will allow flexibility in the distribution of coal to its target customers in such manner that minimum target average price of its coal sales across all its customers will still be achieved. Also, in order to mitigate any negative impact resulting from price changes, it is the Group's policy to set minimum contracted volume for customers with long term supply contracts for each given period (within the duration of the contract) and pricing is negotiated on a monthly basis to even out the impact of any fluctuation in coal prices, thus, protecting its target margin. The excess volumes are allocated to spot sales which may command different price than those contracted already since the latter shall follow pricing formula per contract.

Nevertheless, on certain cases temporary adjustments on coal prices with reference to customers following a certain pricing formula are requested in order to recover at least the cost of coal if the resulting price is abnormally low vis-à-vis cost of production (i.e., abnormal rise in cost of fuel, foreign exchange).

Below are the details of the Group's coal sales to the domestic market and to the export market (as a percentage of total coal sales volume):

	2020	2019
Domestic market	24.96%	21.46%
Export market	75.04%	78.54%
	100%	100.00%



The following table shows the effect on income before income tax should the change in the prices of coal occur based on the inventory of the Group as of December 31, 2020 and 2019 with all other variables held constant. The change in coal prices used in the simulation assumes fluctuation from the lowest and highest price based on 1-year historical price movements in 2020 and 2019.

	Effect on income before income tax		
Change in coal price	2020	2019	
Based on ending coal inventory			
Increase by 22% in 2020 and 27% in 2019	₽501,215,811	₽302,989	
Decrease by 22% in 2020 and 27% in 2019	(501,215,811)	(302,989)	
Based on coal sales volume			
Increase by 22% in 2020 and 27% in 2019	₽ 4,745,718,21	₽3,422,916	
Decrease by 22% in 2020 and 27% in 2019	(4,745,718,21)	(3,422,916)	

e. WESM Price Risk

This is the risk relating to the movement of WESM and its impact to the derivatives arising from the contract of differences discussed in Note 5.

The following table demonstrates the sensitivity to a reasonably possible change in WESM prices compared to the strike price of \$\mathbb{P}3.75\$ in 2019 (Nil in 2020), respectively, with all variables held constant of the Group's income before taxes (amounts in thousands).

	2020	2019
Increase by 2% in average WESM price	₽-	(P 1,069,563)
Decrease by 2% in average WESM price	_	219,000

f. Interest Rate Risk

Interest rate risk is the risk that the fair value or future cash flows of a financial instrument will fluctuate because of changes in market interest rates. The Group's exposure to market risk for changes in interest rates relates primarily to the Group's long-term debt obligations. The Group's policy is to manage its interest cost using a mix of fixed and variable rate debt.

The following table demonstrates the sensitivity of the Group's income before income tax and equity to a reasonably possible change in interest rates, with all variables held constant, through the impact on floating rate borrowings:

		2020	
	Ef	fect on income	
	Change in	before	
	basis points	income tax	Effect on equity
Peso floating rate borrowings	+100 bps	₽88,797	₽62,158
-	-100 bps	(88,797)	(62,158)



	2019			
	Effect on income			
	Change in	before		
	basis points	income tax	Effect on equity	
Peso floating rate borrowings	+100 bps	₽37,484	₽26,239	
-	-100 bps	(37,484)	(26,239)	

The sensitivity analyses shown above are based on the assumption that the interest movements will be more likely be limited to hundred basis points upward or downward fluctuation in both 2020 and 2019. The forecasted movements in percentages of interest rates used were derived based on the Group's historical changes in the market interest rates on unsecured bank loans.

g. Foreign Currency Risk

Foreign currency risk is the risk that the future cash flows of a financial instrument will fluctuate because of changes in foreign exchange rates. The Group's currency risks arise mainly from cash and cash equivalents, receivables, accounts and other payable, short-term loans and long-term loans of the Group which are denominated in a currency other than the Group's functional currency. The effect on the Group's consolidated statements of income is computed based on the carrying value of the floating rate receivables as at December 31, 2020 and 2019.

The Group does not have any foreign currency hedging arrangements.

The following tables demonstrates the sensitivity to a reasonably possible change in foreign exchange rates, with all variables held constant, of the Group's income before income tax (due to changes in the fair value of monetary assets and liabilities):

	,	Increase (decrease) in foreign currency rate		ome (in PHP)
	2020	2019	2020	2019
US Dollar ¹	+2.70%	+3.37%	(₽10,925)	(₱74,051)
	-2.70%	-3.37%	10,925	74,051
Japanese Yen ²	+3.90%	+3.90%	1,021	6,870
_	-3.90%	-3.90%	(1,021)	(6,870)
Singaporean Dollar ³	+0.60%	+3.5%	(1)	9,976
	-0.60%	-3.5%	1	(9,976)
UK Pounds ⁴	+3.51%	+6.47%	34	462
	-3.51%	-6.47%	(34)	(462)
E.M.U. Euro ⁵	+0.99%	+0.76%	403	(462)
	-0.99%	-0.76%	(403)	462
Australian Dollar ⁶	+2.59%	+12.82%	31,232	(53,738)
	-2.59%	-12.82%	(31,232)	53,738

- 1. The exchange rates used were P48.02 to \$1 and P50.64 to \$ for the year ended December 31, 2020 and 2019, respectively.
- 2 The exchange rates used were \$\frac{1}{2}\).46 to \$\frac{1}{2}\] and \$\frac{1}{2}\)0.46 to \$\frac{1}{2}\] and \$\frac{1}{2}\)0.46 to \$\frac{1}{2}\] for the year ended December 31, 2020 and 2019, respectively.
- 3.The exchange rates used were P36.12 to SGD 1 and P37.49 to SGD for the year ended December 31, 2020 and 2019, respectively.
- 4.The exchange rates used were \$\mathbb{P}65.99\$ to £1 and \$\mathbb{P}65.99\$ to £1 for the year ended December 31, 2020 and 2019, respectively.
- 5 The exchange rates used were ₱56.35 to €1 and ₱56.35 to €1 for the year ended December 31, 2020 and 2019, respectively.
- 6. The exchange rates used were \$\P35.26\$ to AUD 1 and \$\P35.26\$ to AUD 1 for the year ended December 31, 2020 and 2019, respectively.



Information on the Group's foreign currency-denominated monetary assets and liabilities and their Philippine Peso equivalents as of December 31, 2020 and 2019 follows:

				2020			
	U.S. Dollar	Japanese Yen	Singaporean Dollar	UK Pounds	E.M.U Euro	Australian Dollar	Equivalent in PHP
Financial assets							
Cash and cash							
equivalents	\$25,951	¥56,829	\$ -	£15	€202	\$ -	₽1,285,371
Receivables	13,991	_	-	_	174	33,190	1,890,003
	39,942	56,829		15	376	33,190	3,175,374
Financial liabilities							
Accounts payable							
and accrued							
expenses	(48,365)	(304)	(4)	_	(4)	_	(2,308,030)
*	(48,365)	(304)	(4)	_	(4)	_	(2,308,030)
	(\$8,423)	¥56,525	(\$4)	£15	€372	\$33,190	₽867,344
	, ,	•	, ,				
				2019			
-		Tamam 222	Cin con oncon	2019		Australian	Equivalent
	U.S. Dollar	Japanese Yen	Singaporean Dollar	UK Pounds	E.M.U Euro	Dollar	in PHP
Financial assets	U.S. Dollar	1 611	Donai	OK Founds	E.M.O Euro	Donai	штпг
Cash and cash							
equivalents	\$55,216	¥37,306	_	£26	€164	\$-	₽2,824,458
Receivables	17,136	343,638	\$287	82	1,251	44,215	2,673,609
Advances	300	5 4 5,056	\$207 —	-	1,231	44,213	15,191
Advances	72,652	380,944	287	108	1,415	44,215	5,513,258
	12,032	360,944	201	106	1,413	44,213	3,313,236
Financial liabilities							
Accounts payable							
and accrued							
expenses	(27,774)	(9)	(2)	_	(344)	_	(1,426,204)
Long-term loans	(1,449)	_		_	` _'	_	(73,521)
	(29,223)	(9)	(2)	_	(344)	_	(1,499,725)
	\$43,429	¥380,935	\$285	£108	€1,071	\$44,215	₽4,013,533

The effect on the Group's income before tax is computed on the carrying value of the Group's foreign currency denominated financial assets and liabilities as at December 31, 2020 and 2019.

h. Credit Risk

Credit risk is the risk that one party to a financial instrument will cause a financial loss for the other party by failing to discharge an obligation. The Group's maximum exposure to credit risk for the components of the consolidated statements of financial position at December 31, 2020 and 2019 is the carrying amounts except for real estate receivables. The Group's exposure to credit risk arises from default of the counterparties which include certain financial institutions, real estate buyers, subcontractors, suppliers and various electric companies. Credit risk management involves dealing only with recognized, creditworthy third parties. It is the Group's policy that all counterparties who wish to trade on credit terms are subject to credit verification procedures. The Treasury Department's policy sets a credit limit for each counterparty. In addition, receivable balances are monitored on an ongoing basis. The Group's financial assets are not subject to collateral and other credit enhancement except for real estate receivables. As of December 31, 2020 and 2019, the Group's exposure to bad debts is significant for the power on-grid segment and those with doubtful of collection had been provided with allowance as discussed in Note 6.



Real estate contracts

Customer credit risk is managed by each business unit subject to the Group's established policy, procedures and control relating to customer credit risk management. Credit quality of a customer is assessed based on an extensive credit rating scorecard and individual credit limits are defined in accordance with this assessment. Outstanding customer receivables and contract assets are regularly monitored.

Impairment analysis is performed at each reporting date using a provision matrix to measure expected credit losses. The provision rates are based on days past due for groupings of various customer segments with similar loss patterns (i.e., by geographical region, product type, customer type and rating, and coverage by letters of credit or other forms of credit insurance). The calculation reflects the probability-weighted outcome, the time value of money and reasonable and supportable information that is available at the reporting date about past events, current conditions and forecasts of future economic conditions.

The maximum exposure to credit risk at the reporting date is the carrying value of each class of financial assets disclosed in Note 2. Title of the real estate property is only transferred to the customer if the consideration had been fully paid. In case of default, after enforcement activities, the Group has the right to cancel the sale and enter into another CTS to another customer after certain proceedings (e.g. grace period, referral to legal, cancellation process, reimbursement of previous payments) had been completed. Given this, based on the experience of the Group, the maximum exposure to credit risk at the reporting date is nil considering that fair value less cost to repossess of the real estate projects is higher than the exposure at default (i.e., recovery rate is more than 100%). The Group evaluates the concentration of risk with respect to trade receivables and contract assets as low, as its customers are located in several jurisdictions and industries and operate in largely independent markets.

Electricity sales

The Group earns substantially all of its revenue from bilateral contracts, WESM and from various electric companies. WESM and the various electric companies are committed to pay for the energy generated by the power plant facilities.

Under the current regulatory regime, the generation rate charged by the Group to WESM is determined in accordance with the WESM Price Determination Methodology (PDM) approved by the ERC and are complete pass-through charges to WESM. PDM is intended to provide the specific computational formula that will enable the market participants to verify the correctness of the charges being imposed. Likewise, the generation rate charged by the Group to various electric companies is not subject to regulations and are complete pass-through charges to various electric companies.

Mining

The Group evaluates the financial condition of the local customers before deliveries are made to them. On the other hand, export sales are covered by sight letters of credit issued by foreign banks subject to the Group's approval, hence, mitigating the risk on collection.

The Group generally offers 80% of coal delivered payable within thirty (30) days upon receipt of billing and the remaining 20% payable within 15 days after receipt of final billing based on final analysis of coal delivered.



Construction contracts

The credit risk for construction receivables is mitigated by the fact that the Group can resort to carry out its contractor's lien over the project with varying degrees of effectiveness depending on the jurisprudence applicable on location of the project. A contractor's lien is the legal right of the Group to take over the projects-in-progress and have priority in the settlement of contractor's receivables and claims on the projects-in-progress and have priority in the settlement of contractor's receivables and claims on the projects in progress is usually higher than receivables from and future commitments with the project owners. Trade and retention receivables from project owners are normally high standard because of the creditworthiness of project owners and collection remedy of contractor's lien accorded contractor in certain cases.

The provision matrix is initially based on the Group's historical observed default rates. The Group will calibrate the matrix to adjust the historical credit loss experience with forward-looking information.

Generally, trade receivables are written off when deemed unrecoverable and are not subject to enforcement activity. The maximum exposure to credit risk at the reporting date is the carrying value of each class of financial assets.

With respect to the credit risk arising from the other financial assets of the Group, which comprise cash and cash equivalents, the Group's exposure to credit risk arises from default of the counterparty, with a maximum exposure equal to the carrying amount of these instruments. The Group transacts only with institutions or banks that have proven track record in financial soundness.

Given the Group's diverse base of counterparties, it is not exposed to large concentrations of credit risk.

The information about the credit risk exposure on the Group's receivables and contract assets using a provision matrix and the credit quality of other financial assets is as follows:

	2020				
	Neither past due nor impaired			Past due or Individually	
	Grade A	Grade B	Grade C	Impaired	Total
Cash in bank and cash					
equivalents	₽18,896,749	₽-	₽-	₽-	₽18,896,749
Equity investment designated at					
FVOCI					
Quoted	_	153,616	_	_	153,616
Unquoted	_	2,177	_	108,211	110,388
Receivables					
Trade					
General construction	5,434,829	_	_	2,101,286	7,536,115
Real estate	749,622	_	_	5,743,078	6,492,700
Electricity sales	1,046,817	_	_	2,565,492	3,612,309
Coal mining	1,050,445	_	_	431,442	1,481,887
Nickel mining	110,570	_	_	_	110,570
Merchandising	95,194	_	_	_	95,194
Receivable from related					
parties	591,216	_	_	_	591,216
Other receivables	1,411,223	_	_	829,308	2,240,531
Refundable deposits	335,744	_	_	_	335,744
Deposit in escrow funds	229,207	_	_	_	229,207
Security deposits	2,886	_	_	_	2,886
	₽29,954,502	₽155,793	₽-	₽11,778,817	₽41,889,112

(Forward)



			2020		
	Neither past due nor impaired			Past due or Individually	
	Grade A	Grade B	Grade C	Impaired	Total
Allowance for expected					
credit losses:					
Electricity sales	₽-	₽-	₽-	₽867,032	₽867,032
Coal mining	_	_	_	41,927	41,927
Other receivables	_	_	_	829,308	829,308
Total allowance	_	_	_	1,738,267	1,738,267
Net amount	₽29,954,502	₽155,793	₽-	₽10,040,550	₽40,150,845
	, ,				
			2019		
				Past due or	
	Neither 1	past due nor impa	ired	Individually	
	Grade A	Grade B	Grade C	Impaired	Total
Cash in bank and cash					
equivalents	₽21,575,120	₽-	₽-	₽-	₽21,575,120
Equity investment designated at FVOCI					
Quoted	_	145,700	_	_	145,700
Unquoted	_	2,177	_	108,211	110,388
Receivables		2,177		100,211	110,500
Trade					
General construction	3,133,120	_	_	3,366,665	6,499,785
Real estate	871,752	_	_	2,361,748	3,233,500
Electricity sales	2,377,145	_	313,547	1,955,363	4,646,055
Coal mining	659,880	_	-	195,463	855,343
Nickel mining	116,907	_	_	_	116,907
Merchandising	77,925	17,506	10,006	_	105,437
Receivable from related	,	.,	-,		
parties	493,464	_	_	_	493,464
Other receivables	1,217,991	_	_	785,529	2,003,520
Refundable deposits	425,319	_	_	´ –	425,319
Deposit in escrow funds	181,178	_	_	_	181,178
Security deposits	2,875	_	_	_	2,875
	31,132,676	165,383	323,553	8,772,979	40,394,591
A11					
Allowance for expected credit losses:					
				967.022	067.022
Electricity sales	_	_	_	867,032 41,927	867,032
Coal mining	_	_	_		41,927
Other receivables				785,529	785,529
Total allowance	D21 122 676	D165 202	D222 552	1,694,488	1,694,488
Net amount	₽31,132,676	₽165,383	₽323,553	₽7,078,491	₽38,700,103

Cash and Cash Equivalents and deposits in escrow fund

Cash and cash equivalents are short-term placements and working cash fund placed, invested or deposited in foreign and local banks belonging to top 10 banks in the Philippines in terms of resources and profitability. Deposit in escrow fund pertains to fund deposits for securing LTS of Group's real estate projects. These financial assets are classified as Grade A due to the counterparties' low probability of insolvency.

Equity investment designated at FVOCI

The Group's Equity investment designated at FVOCI are classified as Grade B because these assets are susceptible to untoward consequences due to the current financial positions of counterparties.



Receivables

Included under Grade A are accounts considered to be of high value and are covered with coal supply, power supply, and construction contracts. The counterparties have a very remote likelihood of default and have consistently exhibited good paying habits. Grade B accounts are active accounts with minimal to regular instances of payment default, due to collection issues or due to government actions or regulations. These accounts are typically not impaired as the counterparties generally respond to credit actions and update their payments accordingly. The Group determines financial assets as impaired when probability of recoverability is remote and in consideration of lapse in period which the asset is expected to be recovered.

For real estate receivables, and other receivables, Grade A are classified as financial assets with high credit worthiness and probability of default is minimal. While receivables under Grade B and C have favorable and acceptable risk attributes, respectively, with average credit worthiness.

Receivable from related parties are considered Grade A due to the Group's positive collection experience.

Impairment is performed at each reporting date using a provision matrix to measure expected credit losses. The provision rates are based on days past due for groupings of customer segments with similar loss patterns (i.e., by geographical region, payment scheme, type of customers, etc.). The calculation reflects the probability-weighted outcome and reasonable and supportable information that is available at the reporting date about past events, current conditions and forecasts of future economic conditions.

Security and Refundable Deposits

Security and refundable deposits are classified as Grade A since these are to be refunded by the lessor and utility companies at the end of lease term and holding period, respectively, as stipulated in the agreements.

The tables below present the summary of the Group's exposure to credit risk as of December 31 and show the credit quality of the assets by indicating whether the assets are subjected to the 12-month ECL or lifetime ECL.

		2020		
	12-month ECL	Lifetime ECL Not credit impaired	Lifetime ECL Credit impaired	Total
Cash in bank and cash equivalents Equity investment designated at FVOCI	₽18,896,749	₽-	₽-	₽18,896,749
Quoted	153,616	_	_	153,616
Unquoted	2,177	_	108,211	110,388
Receivables				
Trade				
General construction	_	7,536,115	_	7,536,115
Real estate	_	6,492,700	_	6,492,700
Electricity sales	_	2,745,277	867,032	3,612,309
Coal mining	_	1,439,960	41,927	1,481,887
Nickel mining	_	110,570	_	110,570
Merchandising	_	95,194	_	95,194
Receivable from related parties	_	591,216	_	591,216
Other receivables		1,411,224	829,308	2,240,532

(Forward)



		2020 Lifetime ECL		
		Not credit	Lifetime ECL	
	12-month ECL	impaired	Credit impaired	Total
Security deposits	₽2,886	₽-	₽-	₽2,886
Refundable deposits	335,744	_	_	335,744
Deposit in escrow funds	229,207			229,207
Total	₽19,620,379	₽20,422,256	₽1,846,478	₽41,889,113
		2019		
		Lifetime ECL		
		Not credit	Lifetime ECL	
	12-month ECL	impaired	Credit impaired	Total
		•	•	
Cash in bank and cash equivalents	₽21,575,120	₽-	₽-	₽21,575,120
Equity investment designated at FVOCI				
Quoted	145,700	_	_	145,700
Unquoted	2,177	_	108,211	110,388
Receivables				
Trade				
General construction	_	6,499,785	_	6,499,785
Real estate	_	3,233,500	_	3,233,500
Electricity sales	_	3,779,023	867,032	4,646,055
Coal mining	_	813,416	41,927	855,343
Nickel mining	_	116,907	_	116,907
Merchandising	_	105,437	_	105,437
Receivable from related				
parties	_	493,464	_	493,464
Other receivables		1,217,991	785,529	2,003,520
Security deposits	2,875	-	_	2,875
Refundable deposits	425,319	_	_	425,319
Deposit in escrow funds	181,178	_	_	181,178
Total	₱22,332,369	₽16,259,523	₽1,802,699	₽40,394,591

As of December 31, 2020 and 2019, the aging analysis of the Group's past due trade receivables per class follows:

				2020			
		Past due but not impaired		Past due and			
	<30 days	30-60 days	61-90 days	91-120 days	>120 days	impaired	Total
Receivables							
Trade							
Real estate	₽2,816,904	₽825,448	₽624,714	₽1,476,012	₽-	₽-	₽5,743,078
Electricity sales	559,802	95,644	45,782	255,285	741,947	867,032	2,565,492
General							
construction	_	173,583	39,317	1,888,386	_	_	2,101,286
Coal mining	311,764	77,750	· –	_	_	41,928	431,442
	₽3,688,470	₽1,172,425	₽709,813	₽3,619,683	₽741,947	₽908,960	₽10,841,298



2019 Past due and Past due but not impaired <30 days 30-60 days 61-90 days 91-120 days >120 days impaired Total Receivables Trade General construction ₽315.889 ₽222,911 ₽2,827,865 ₽-₽-₽3,366,665 15,930 18,977 846,361 Real estate 1,480,480 2,361,748 Electricity sales 198,990 251,294 131,237 13,364 867,032 1,955,363 146,338 7,197 41,928 195,463 Coal mining ₽2,978,079 ₽859,725 ₽493,446 ₽2,141,697 ₽497,332 ₽908,960 ₽7,879,239

The Group did not accrue any interest income on impaired financial assets.

Fair Value of Financial Instruments

The table below presents a comparison by category of carrying amounts and estimated fair values of all the Group's financial instruments as of December 31, 2020 and 2019:

	2020		2019	
	Carrying Value	Fair Value	Carrying Value	Fair Value
Financial assets at amortized cost				
Cash and cash equivalents				
Cash in banks	₽9,601,156	₽9,601,156	₽6,894,723	₽6,894,723
Cash equivalents	9,295,593	9,295,593	14,680,397	14,680,397
Receivables - net				
Trade				
General construction	7,536,115	7,536,115	6,499,785	6,499,785
Real estate	6,492,700	6,492,700	3,233,500	3,233,500
Electricity sales	2,745,277	2,745,277	3,779,023	3,779,023
Coal mining	1,439,960	1,439,960	813,416	813,416
Nickel mining	110,570	110,570	116,907	116,907
Merchandising and others	95,194	95,194	105,437	105,437
Receivable from related parties	591,216	591,216	493,464	493,464
Other receivables	1,411,223	1,411,223	1,217,991	1,217,991
Refundable deposits	335,744	335,744	425,319	425,319
Deposit in escrow fund	229,207	229,207	181,178	181,178
Security deposits	2,886	2,886	2,875	2,875
	39,886,841	39,886,841	38,444,015	38,444,015
Equity investment designated at				
FVOCI			1.45.700	145 700
Quoted securities	153,616	153,616	145,700	145,700
Unquoted securities	2,177	2,177	2,177	2,177
	155,793	155,793	147,877	147,877
	₽40,042,634	₽40,042,634	₽38,591,892	₽38,591,892
Other Financial Liabilities				
Accounts and other payables	₽24,813,775	₽24,813,775	₽24,558,551	₱24,558,551
Liabilities for purchased land	2,019,605	1,946,962	1,896,163	1,762,404
Short-term and long-term debt	51,888,970	54,221,693	46,905,726	50,118,367
	₽78,722,350	₽80,982,430	₽73,360,440	₽76,439,322

Financial assets

The fair values of cash and cash equivalents and receivables approximate their carrying amounts as of reporting dates due to the short-term nature of the transactions.

Refundable deposits are carried at cost since these are mostly deposits to a utility company as a consequence of its subscription to the electricity services of the said utility company needed for the Group's residential units.



Financial liabilities

The fair values of accounts and other payables and accrued expenses and payables to related parties approximate their carrying amounts as of reporting dates due to the short-term nature of the transactions.

Estimated fair value of long-term fixed rate loans and liabilities for purchased land are based on the discounted value of future cash flows using the applicable rates for similar types of loans with maturities consistent with those remaining for the liability being valued. For floating rate loans, the carrying value approximates the fair value because of recent and regular repricing (quarterly) based on market conditions.

The discount rates used for long term debt range from 1.71% to 2.66% and 3.11% to 7.02% in 2020 and 2019. The discount rates used for liabilities for purchased land range from 1.12% to 2.78% in 2020 and 3.42% to 4.06% in 2019.

Fair values of receivables, long-term debt, liabilities for purchased land and investment properties are based on Level 3 inputs while that of quoted Equity investment designated at FVOCI and financial assets at FVTPL are from Level 1 inputs.

There has been no reclassification from Level 1 to Level 2 or 3 category as of December 31, 2020 and 2019.

35. Contingencies and Commitments

a. Power Supply Agreement with MERALCO

On December 20, 2011, SCPC entered into a new power supply agreement with MERALCO which took effect on December 26, 2011 and shall have a term of seven (7) years, extendable upon mutual agreement by the parties for another three (3) years. Based on this agreement, SCPC shall provide MERALCO with an initial contracted capacity of 210MW and shall be increased to 420MW upon commercial operation of the plant's Unit 1. Commercial operation of plant's Unit 1 started in June 2013.

On March 12, 2012, MERALCO filed an application for the Approval of the Power Supply Agreement (PSA) between MERALCO and SCPC, with a Prayer for Provisional Authority, docketed as ERC Case No. 2011-037 RC.

In the said application, MERALCO alleged and presented on the following: a.) the salient provisions of the PSA; b.) payment structure under the PSA; c.) the impact of the approval of the proposed generation rates on MERALCO's customers; and d.) the relevance and urgent need for the implementation of the PSA.

On December 17, 2012, ERC issued a Decision approving the application with modification. On January 7, 2013, applicant MERALCO filed a Motion for Partial Reconsideration of the ERC Decision dated December 17, 2012 to introduce additional material evidence not available at the time of the filing of the application, in support of the reconsideration of the approved Fixed O&M Fee of \$\frac{P}{4}\$,785.12/Kw/year. On February 8, 2013, MERALCO filed its Supplemental Motion for Partial Reconsideration with Motion for Clarification (Supplemental Motion) to include the recovery of cost of diesel not as part of the variable O&M Fee.



On May 2, 2018, the ERC issued an Order of even date, requiring submission of documentary requirements to support its Motion for Partial Reconsideration and the Supplemental Motion. On May 23, 2018, SCPC submitted its Compliance with Motion for Early Resolution to the ERC. On May 29, 2108, SCPC received an Order from the ERC allowing recovery of the Cost of Diesel during Power Plant's Startup and Shutdown under Reimbursable Cost but deferred MERALCOs prayer to adjust the approved FOM of ₱4,785.12/kW-Year to ₱4,977.45/kW-Year. On July 17, 2018, further to ERC Order dated May 29, 2018, SCPC issued a Debit Memo to MERALCO and MERALCO RES in the amounts of ₱1,170.44 million and ₱407.46 million, respectively.

On August 20, 2018, SCPC received a copy of MERALCO's Motion for Clarification with Manifestation seeking to clarify the details of the approved components of the Fixed O&M Fee, including the amounts pertaining to diesel and bunker oil. MERALCO also sought to clarify that the ERC grant of the Power Plant's Startup and Shutdown under Reimbursable Cost refers to Component E of the Payment Structure discussed in Appendix E of the PSA to avert any erroneous/invalid billing from SCPC regarding Reimbursable Costs. On August 30, 2018 MERALCO filed with the ERC its Urgent Motion for Resolution of its earlier Motion for Clarification with Manifestation.

As of March 4, 2021, ERC has yet to resolve the pending motions filed by MERALCO.

b. Power Supply Agreement with MERALCO RES

On May 5, 2017, SCPC entered into a new power supply agreement with MPower, MERALCO's local retail electricity supply business segment which will take effect on June 26, 2019 with a term of 10 years, extendable upon mutual agreement for another four (4) years. On February 24, 2020, SCPC and MPower amended the agreement, shortening the term until October 25, 2021 and reducing the contract capacity of 170MW until the end of the term.

c. Dispute Resolution Proceedings with MERALCO (Line Loss Rental)

On August 29, 2013, MERALCO filed a Petition for Dispute Resolution before the ERC against SCPC and other generating companies praying for refund of the amount of line loss allegedly collected by the said generating companies.

On September 20, 2013, the generating companies filed a Joint Motion to Dismiss arguing that MERALCO's Petition failed to state a cause of action and the ERC has no jurisdiction over the subject matter of the case.

On September 25, 2013, the ERC directed MERALCO to file its comments on the Joint Motion to Dismiss. The ERC likewise set the hearing on the Joint Motion to Dismiss on October 14, 2013.

On October 14, 2013 during the hearing on the Joint Motion to Dismiss, ERC directed MERALCO to furnish the generating companies of its Comment and Pre-Trial Brief; granted MERALCO a period of three (3) days from receipt of the generating companies Reply within which to file a Rejoinder; granted the generating companies a period of five (5) days from receipt of MERALCO's Rejoinder to file a Sur-Rejoinder.



The ERC denied the generating companies prayer to hold in abeyance the conduct of the initial heating on October 17, 2013 and shall proceed on said date only insofar as the jurisdictional hearing is concerned without prejudice to the ERC's resolution of the Joint Motion to Dismiss.

The generating companies' Joint Motion to Dismiss has been submitted for resolution. As of March 4, 2021, the Joint Motion to Dismiss has yet to be resolved.

d. Temporary Restraining Order on MERALCO

On December 23, 2013, the Supreme Court (SC) issued a temporary restraining order (TRO) to MERALCO enjoining it from increasing the generation rates it charges to its consumers arising from the increased generation costs from its suppliers for the supply month of November 2013. The said TRO also enjoined the ERC from implementing its December 9, 2013 Order authorizing MERALCO to stagger the collection of its increased generation costs for the supply month of November 2013. The TRO was for a period of 60 days from December 23, 2013 to February 21, 2014

On January 10, 2014, the SC impleaded MERALCO's suppliers of generation costs, including Philippine Electricity Market Corporation (PEMC), the operator of the WESM, as parties-respondents in the cases.

On February 18, 2014, the SC extended the TRO for another 60 days up to April 22, 2014.

On April 24, 2014, the SC issued a resolution and corresponding TRO, extending indefinitely the TRO issued on December 23, 2013 and February 18, 2014.

As a result of the TRO, MERALCO has not been able to fully bill its consumers for the generation costs for the supply month of November 2013; and in turn, it has not been able to fully pay its suppliers of generation costs, including PEMC.

On March 11, 2014, the ERC released its ERC Order (Case No 2014-021MC, dated March 3, 2014) voiding the Luzon WESM prices during the November and December 2013 supply months and declaring the imposition of regulated prices in lieu thereof. PEMC was hereby directed within 7 days from receipt of the Order to calculate these regulated prices and implement the same in the revised WESM bills of the concerned Distribution Utilities (DUs) in Luzon for the November and December 2013 supply months for their immediate settlement, except for MERALCO whose November 2013 WESM bill shall be maintained in compliance with the TRO issued by the SC.

Several generation companies and distribution companies filed their respective Motions for Reconsideration of the March 3, 2014 ERC Order. SCPC filed its Motion for Reconsideration with Motion for Deferment of implementation of the Order dated March 3, 2014 on March 31, 2014. The said Motions were set for hearing on April 28, 2014.

In the meantime, PEMC issued the adjusted WESM bills to the market participants, including SCPC. In an Order dated March 27, 2014, the ERC directed PEMC to provide the market participants an additional period of 45 days from receipt of the Order within which to comply with the settlement of the adjusted WESM bills in view of the pendency of the various submissions before the ERC.



During the hearing held on April 28, 2014, the ERC directed the parties to submit their respective memoranda by May 2, 2014. In compliance with the directive, SCPC filed a Manifestation on May 2, 2014 that it is adopting its Motion for Reconsideration in lieu of filing a Memorandum. In an Order dated October 15, 2014, the ERC denied SCPC's Motion for Reconsideration.

On December 11, 2014, SCPC filed a Petition for Review with Prayer for Issuance of Temporary Restraining Order and/or Writ of Injunction with the Court of Appeals seeking reversal of the ERC Orders dated March 3, 2014 and October 15, 2014. In a resolution dated April 30, 2015, the SCPC's Petition was consolidated with other related cases filed by other generation companies before the Court of Appeals. PEMC and ERC filed their respective Consolidated Comments on the consolidated Petitions to which the SCPC filed its Reply.

MERALCO filed its Consolidated Motion for Leave to Intervene with Opposition to Prayers for issuance of Temporary Restraining Order and/or Writ of Injunction. SCPC filed its Comment to MERALCO's Consolidated Motion on November 2, 2015.

Pending the finality of the ERC Order dated March 3, 2014 on recalculation of the WESM prices for the November and December 2013 supply months and its effect on each generation company that trade in the WESM, SCPC estimated its exposure to the said ERC order. In relation to the ERC Order, SCPC entered into a special payment arrangement with PEMC for the payment of the customer's reimbursement, through PEMC, in excess of the regulated price for the purchases through spot market in November and December 2013. The payments are over 24 months from June 2014 to May 2016. Total payments amounted to ₱674.00 million.

On December 14, 2017, SCPC received Meralco's and ERC's Motion for Reconsideration of the Court Appeal's Decision dated December 8 and 12, 2017, respectively. Likewise, SCPC received Motions for Leave to Intervene with Motion to Admit Attach Motion for Reconsideration filed by several third parties such as Mercury Drug Corporation, Riverbanks Development Corporation, Philippine Steelmakers Association and Ateneo de Manila University, seeking intervention in the instant case and reconsideration of the Court of Appeal's Decision.

On July 30, 2018, SCPC filed its Consolidated Comment on MERALCO's and ERC's Motion for Reconsideration. On November 29, 2018, the CA directed SCPC to comment on the Motion for Leave to Intervene and to Admit Motion for Reconsideration in Intervention of the CA's decision filed by movant-intervenors PRHC Property Managers Inc. and the Philippine Stock Exchange Centre Condominium Corporation. On December 2018, SCPC instead submitted a Manifestation in lieu of a comment since the grounds relied upon by the movants are similar to the grounds to the other movants already addressed by SCPC in its Consolidated Comment and duly passed upon by the CA in its Resolution dated March 22, 2018.

As of March 4, 2021, the CA has yet to resolve ERC and MERALCO'S Motion for Reconsideration.

e. Application for Approval on the Ancillary Services Procurement Agreement (ASPA) between the National Grip Corporation of the Philippines (NGCP)

On July 12, 2018, SLPGC and NGCP filed an Application for approval of the Ancillary Services Procurement Agreement, with a Prayer for the Issuance of Provisional Authority, docketed as ERC Case No. 2018-074-RC, where NGCP agreed to procure and SLPGC agreed to supply Ancillary Services in the form of Regulating Reserve under a firm and non-firm arrangement and Contingency Reserve and Dispatchable Reserve under a non-firm arrangement.



Both SLPGC and NGCP filed their Joint Pre-trial brief and filed their Compliance with the Jurisdictional Requirements before the ERC. On October 11, 2018, the case was set for jurisdictional hearing, expository presentation, pre-trial conference and evidentiary hearing. ERC directed SLPGC and NGCP to submit additional documents to file its Formal Offer of Evidence.

On November 9, 2018, SLPGC and NGCP filed their Formal Offer of Evidence and Compliance.

On May 21, 2019, SLPGC received the ERC Order dated May 20, 2019 granting interim relief in favor of SLPGC and NGCP to implement the ASPA. The ERC Order, however, disallowed the recovery of the cost of minimum stable load (Pmin) Capacity of the ancillary gas turbine.

On June 6, 2019, SLPGC filed a Motion for Partial Reconsideration with Manifestation of the Order dated May 20, 2019, praying for the recovery of the cost of Pmin capacity of ancillary gas turbine. On September 5, 2019, the ERC resolved to deny SLPGC's Motion for Partial Reconsideration with Manifestation for lack of merit.

On November 19, 2019, SLPGC and NGCP filed their Joint Manifestation with Motion to Withdraw in view of the decision to terminate the ASPA. As of March 4, 2021, ERC has yet to rule on the Joint Manifestation with Motion to Withdraw filed by SLPGC and NGCP. While no supply agreement has been secured yet, the plant is being used by SLPGC for electricity generation and sale through WESM (see Note 12).

f. LLA with PSALM

SCPC entered into an LLA with PSALM for the lease of land in which its plant is situated, for a period of 25 years, renewable for another 25 years, with the mutual agreement of both parties.

Provisions of the LLA include that SCPC has the option to buy the Option Assets upon issuance of an Option Existence Notice (OEN) by the lessor. Optioned assets are parcels of land that form part of the leased premises which the lessor offers for the sale to the lease.

In the event that the lessor issues an OEN and SCPC buys the option assets, the land purchase price should be equivalent to the highest of the following and/or amounts: (i) assessment of the Provincial Assessors of Batangas Province; (ii) the assessment of the Municipal or City Assessor having jurisdiction over the particular portion of the leased premises; (iii) the zonal valuation of Bureau of Internal Revenue or, (iv) 21.00 per square meter (dollar). Valuation basis for (i) to (iii) shall be based on the receipt of PSALM of the option to exercise notice.

On July 12, 2010, PSALM issued an OEN and granted SCPC the "Option" to purchase parcels of land (Optioned Assets) that form part of the leased premises. SCPC availed of the "Option" and paid the Option Price amounting to US\$0.32 million (or \$\mathbb{P}\$14.72 million), exercisable within one year from the issuance of the OEN.

On April 28, 2011, SCPC sent a letter to PSALM requesting for the assignment of the option to purchase a lot with an area of 82,740 sqm in favor of its Parent Company (SMPC). On May 5, 2011, PSALM approved the assignment. On June 1, 2011, SCPC exercised the land lease option at a purchase price of \$\frac{1}{2}\$22.62 million and is included as part of 'Property, plant and equipment. The 82,740 sqm lot was later assigned to and purchased by SLPGC.



On October 12, 2011, SCPC reiterated its proposal to purchase the remainder of the Leased Premises not identified as Optioned Assets. One of the salient features of the proposal included the execution of CTS between SCPC and PSALM. This included the proposal of SCPC to assign its option to purchase and sublease in favor of SLPGC.

On February 13, 2012, PSALM held off the approval of the proposal to purchase the portion of Calaca Leased Premises not identified as Optioned Assets, subject to further studies. On the same date, PSALM's Board approved SCPC's request to sub-lease a portion of the Calaca Leased Premises to SLPGC for the purpose of constructing and operating a power plant.

On February 14, 2014, SCPC reiterated its proposal to purchase the Calaca Leased Premises not identified as Optioned Assets. On February 1, 2017, SCPC again reiterated to PSALM its proposal to purchase the Calaca Leased Premises.

On September 24, 2019, PSALM informed SCPC regarding lots ready for OEN issuance. On February 11, 2020, SCPC wrote PSALM seeking clarifications on the status of lots available for OEN. On December 3, 2020, PSALM replied addressing SCPC's clarifications.

As of March 4, 2021, SCPC is still evaluating its position on whether to proceed with the purchase taking into considerations the status of the lots and its current zonal valuations.

g. DMCI Joint ventures and consortium agreements

DMCI entered into the following joint venture and consortium agreements:

2017

• Cebu Link Joint Venture (CLJV), unincorporated joint venture between Acciona Construccion S.A, First Balfour, Inc and DMCI and is engaged in Engineering, Procurement and Construction contract related to the concession for the Cebu-Cordova Link Expressway. Corresponding interest of DMCI in CLJV is at 15%.

2018

- Taisei DMCI Joint Venture (TDJV), unincorporated joint venture between Taisei Corporation
 and DMCI and is engaged to construct the elevated structures, stations and depot of the
 North-South Commuter Railways Project (Malolos-Tutuban; the Project). Corresponding
 interest of DMCI in TDJV is at 49%.
- VA Tech Wabag-DMCI Joint Venture, unincorporated joint venture between VA Tech Wabag Limited and DMCI and is engaged in the rehabilitation, retrofitting and process improvement of La Mesa Water Treatment Plant 2 Project. The scope of work and allocation of contract price is agreed by the partners in the consortium agreement.

2019

• *Marubeni-DMCI Consortium*, consortium between Marubeni Corporation and DMCI and is engaged for the Procurement of Trackwork, Electrical and Mechanical Systems and Integration with Existing System for LRT 2 - East (Masinag) Extension Project. The scope of work and allocation of contract price is agreed by the partners in the consortium agreement. DMCI was allocated 29% of total contract price.



• *PBD Joint Venture (PBDJV)*, unincorpoated joint venture between Prime Metro BMD Corporation and DMCI and is engaged to construct the Solaire Metro North. Corresponding interest of DMCI in PBDJV is at 50%.

2020

AA-DMCI Consortium, consortium between Acciona Agua, S.A and DMCI and is engaged
for the design and build of 150 MLD Laguna Lake Water Treatment Plant. The scope of
work and allocation of contract price is agreed by the partners in the consortium agreement.
DMCI allocated is 60% of total contract price.

h. Others

The Group is contingently liable with respect to certain taxation matters, lawsuits and other claims which are being contested by management, the outcome of which are not presently determinable. Management believes that the final resolution of these claims will not have a material effect on the consolidated financial statements.

The information usually required by PAS 37 is not disclosed on the grounds that it can be expected to prejudice the outcome of these lawsuits, claims and assessments. No provisions were made in 2020, 2019 and 2018 for these lawsuits, claims and assessments.

36. Other Matters

a. Electric Power Industry Reform Act (EPIRA)

In June 2001, the Congress of the Philippines approved and passed into law R.A. No. 9136, otherwise known as the EPIRA, providing the mandate and the framework to introduce competition in the electricity market. EPIRA also provides for the privatization of the assets of NPC, including its generation and transmission assets, as well as its contract with Independent Power Producers (IPPs). EPIRA provides that competition in the retail supply of electricity and open access to the transmission and distribution systems would occur within three years from EPIRA's effective date. Prior to June 2002, concerned government agencies were to establish WESM, ensure the unbundling of transmission and distribution wheeling rates, and remove existing cross subsidies provided by industrial and commercial users to residential customers. The WESM was officially launched on June 23, 2006 and began commercial operations for Luzon.

The ERC has already implemented a cross subsidy removal scheme. The inter-regional grid cross subsidy was fully phased-out in June 2002. ERC has already approved unbundled rates for Transmission Group (TRANSCO) and majority of the distribution utilities.

Under EPIRA, NPC's generation assets are to be sold through transparent, competitive public bidding, while all transmission assets are to be transferred to TRANSCO, initially a government-owned entity that was eventually privatized. The privatization of these NPC assets has been delayed and is considerably behind the schedule set by the DOE. EPIRA also created PSALM, which is to accept transfers of all assets and assume all outstanding obligations of NPC, including its obligations to IPPs. One of PSALM's responsibilities is to manage these contracts with IPPs after NPC's privatization. PSALM is also responsible for privatizing at least 70% of the transferred generating assets and IPP contracts within three years from the effective date of EPIRA.



In August 2005, the ERC issued a resolution reiterating the statutory mandate under the EPIRA law for the generation and distribution companies, which are not publicly listed, to make an initial public offering (IPO) of at least 15% of their common shares. Provided, however, that generation companies, distribution utilities or their respective holding companies that are already listed in the Philippine Stock Exchange (PSE) are deemed in compliance. SCPC was already compliant with this requirement given that SMPC, its parent company, is a publicly listed company.

WESM

With the objective of providing competitive price of electricity, the EPIRA authorized DOE to constitute an independent entity to be represented equitably by electric power industry participants and to administer and operate WESM. WESM will provide a mechanism for identifying and setting the price of actual variations from the quantities transacted under contracts between sellers and purchasers of electricity.

In addition, the DOE was tasked to formulate the detailed rules for WESM which include the determination of electricity price in the market. The price determination methodology will consider accepted economic principles and should provide a level playing field to all electric power industry participants. The price determination methodology was subject to the approval of the ERC.

In this regard, the DOE created PEMC to act as the market operator governing the operation of WESM. On June 26, 2006, WESM became operational in the Luzon grid and adopts the model of a "gross pool, net settlement" electricity market.

In 2017, the Board of PEMC has approved the transition plan for the creation of an independent market operator (IMO), paving the way for the state firm to finally relinquish control of the WESM.

On February 4, 2018, the DOE published Department Circular No. DC2018-01-0002, "Adopting Policies for the Effective and Efficient Transition to the Independent Market Operator for the Wholesale Electricity Spot Market". This Circular shall take effect immediately after its publication in two newspapers of general circulation and shall remain in effect until otherwise revoked. Pursuant to Section 37 and Section 30 of the EPIRA, jointly with the electric power participants, the DOE shall formulate the detailed rules for the wholesale electricity spot market. Said rules shall provide the mechanism for determining the price of electricity not covered by bilateral contracts between sellers and purchasers of electricity users. The price determination methodology contained in said rules shall be subject to the approval of ERC. Said rules shall also reflect accepted economic principles and provide a level playing field to all electric power industry participants.

b. Clean Air Act

On November 25, 2000, the Implementing Rules and Regulations (IRR) of the Philippine Clean Air Act (PCAA) took effect. The IRR contains provisions that have an impact on the industry as a whole that need to be complied within 44 months from the effectivity date, subject to the approval by DENR. The Group's power plant uses thermal coal and uses a facility to test and monitor gas emissions to conform with Ambient and Source Emissions Standards and other provisions of the Clean Air Act and its IRR. Based on the Group's assessment of its existing power plant facilities, the Group believes that it is in full compliance with the applicable provisions of the IRR of the PCAA.



c. Contract for the Fly Ash of the Power Plant

On April 30, 2012, SCPC and Pozzolanic Australia Pty, Ltd. ("Pozzolanic") executed the Contract for the Purchase of Fly Ash of the Power Plant (the "Pozzolanic Contract"). The Pozzolanic contract is valid and effective for a period of fifteen (15) years beginning February 1, 2012. Pozzolanic, as agreed, shall purchase 100 % percent of fly ashes produced or generated by the Power Plant of SCPC.

On February 24, 2015, SLPGC, owner of the 2x150 MW CFB Power Plant and Transpacific Resource Recovery Inc. executed a Contract for CFB fly ash which is valid until January 31, 2027.

d. Nickel Sales Agreement

BNC and ZDMC entered into various sales agreements with different customers to sell and deliver nickel laterite ores. The selling price of the nickel laterite ores depends on its ore grading. The sales agreements are subject to price adjustments depending on the final nickel and moisture content agreed by both parties. BNC exported a total of 1.1 million wet metric tons (WMT), 1.0 million WMT and 0.6 million WMT in 2020, 2019 and 2018, respectively. ZDMC, on the other hand, exported a total of 0.5 million WMT and 0.2 million WMT in 2020 and 2019, respectively, upon lifting of suspension order in 2019.

e. COVID-19 Outbreak

The declaration of COVID-19 by the World Health Organization (WHO) as a pandemic and declaration of nationwide state of calamity and implementation of community quarantine measures throughout the country starting March 16, 2020 have caused disruptions in the Group's business activities. However, there have been easing of the quarantine measures in key areas in the Philippines and the rollout of the national vaccination program is expected to further improve market activities.

The Group continues to implement measures to alleviate the effects and believes that its business would remain relevant despite the challenges posed by the COVID-19 pandemic.

37. Notes to Consolidated Statements of Cash Flows

Supplemental disclosure of noncash investing activities follows:

2020	2019	2018
		_
₽ 438,822	₽271,546	₽891,670
362,568	83,536	_
_	182,722	_
	₽438,822	₽438,822 ₽ 271,546 362,568 83,536



Changes in liabilities arising from financing activities

		2020		
	January 1,			December 31,
	2020	Cash flows	Others	2020
Short-term debt	₽2,492,122	₽3,307,938	₽-	₽5,800,060
Long-term debt*	44,413,604	1,607,499	67,807	46,088,910
Dividends	116,661	(8,781,424)	8,794,997	130,234
Interest payable	407,264	(2,405,419)	(2,286,155)	288,000
Lease liabilities	218,217	(43,872)	(46,358)	127,987
Other noncurrent				
liabilities	5,875,750	(3,314,421)	(172,314)	2,389,015
*Includes current portion				
		2019		
•	January 1,			December 31,
	2019	Cash flows	Others	2019
Short-term debt	₽7,015,276	(₱4,523,154)	₽-	₽2,492,122
Long-term debt*	34,506,056	9,990,258	(82,710)	44,413,604
Dividends	116,661	(8,763,431)	8,763,431	116,661
Interest payable	469,946	(2,772,300)	2,709,618	407,264
Lease liabilities	261,096	(67,268)	(24,389)	218,217
Other noncurrent		, ,		
liabilities *Includes current portion	2,503,786	2,651,082	452,836	5,875,750

Other changes in liabilities above includes amortization of debt issuance cost, accretion of unamortized discount and effect of change in estimate on provision for decommissioning and site rehabilitation, change in pension liabilities and dividends declared by the Parent Company and its partially-owned subsidiaries to noncontrolling-interests.





SyCip Gorres Velayo & Co. 6760 Ayala Avenue 1226 Makati City Philippines Tel: (632) 8891 0307 Fax: (632) 8819 0872 ey.com/ph BOA/PRC Reg. No. 0001, October 4, 2018, valid until August 24, 2021 SEC Accreditation No. 0012-FR-5 (Group A), November 6, 2018, valid until November 5, 2021

INDEPENDENT AUDITOR'S REPORT ON SUPPLEMENTARY SCHEDULES

The Stockholders and the Board of Directors DMCI Holdings, Inc. 3rd Floor, Dacon Building 2281 Don Chino Roces Avenue Makati City

We have audited in accordance with Philippine Standards on Auditing, the consolidated financial statements of DMCI Holdings, Inc. and its subsidiaries (the Group) as at December 31, 2020 and 2019, and for each of the three years in the period ended December 31, 2020, included in this Form 17-A and have issued our report thereon dated March 4, 2021. Our audits were made for the purpose of forming an opinion on the basic consolidated financial statements taken as a whole. The schedules listed in the Index to the Financial Statements and Supplementary Schedules are the responsibility of the Group's management. These schedules are presented for purposes of complying with the Revised Securities Regulation Code Rule 68, and are not part of the basic consolidated financial statements. These schedules have been subjected to the auditing procedures applied in the audit of the basic consolidated financial statements and, in our opinion, fairly state, in all material respects, the financial information required to be set forth therein in relation to the basic consolidated financial statements taken as a whole.

SYCIP GORRES VELAYO & CO.

Thonabee B. Señeres

Partner

CPA Certificate No. 97133

SEC Accreditation No. 1196-AR-2 (Group A),

honatee B. Senvu

October 18, 2018, valid until October 17, 2021

Tax Identification No. 201-959-816

BIR Accreditation No. 08-001998-098-2020,

November 27, 2020, valid until November 26, 2023

PTR No. 8534366, January 4, 2021, Makati City

March 4, 2021





SyCip Gorres Velayo & Co. 6760 Ayala Avenue 1226 Makati City Philippines Tel: (632) 8891 0307 Fax: (632) 8819 0872 ey.com/ph BOA/PRC Reg. No. 0001, October 4, 2018, valid until August 24, 2021 SEC Accreditation No. 0012-FR-5 (Group A), November 6, 2018, valid until November 5, 2021

INDEPENDENT AUDITOR'S REPORT COMPONENTS OF FINANCIAL SOUNDNESS INDICATORS

The Stockholders and the Board of Directors DMCI Holdings, Inc. 3rd Floor, Dacon Building 2281 Don Chino Roces Avenue Makati City

We have audited in accordance with Philippine Standards on Auditing, the financial statements of DMCI Holdings, Inc. and its subsidiaries (the Group) as at December 31, 2020 and 2019, and for each of the three years in the period ended December 31, 2020, and have issued our report thereon dated March 4, 2021. Our audits were made for the purpose of forming an opinion on the basic consolidated financial statements taken as a whole. The Supplementary Schedule on Financial Soundness Indicators, including their definitions, formulas, calculation, and their appropriateness or usefulness to the intended users, are the responsibility of the Group's management. These financial soundness indicators are not measures of operating performance defined by Philippine Financial Reporting Standards (PFRSs) and may not be comparable to similarly titled measures presented by other companies. This schedule is presented for the purpose of complying with the Revised Securities Regulation Code Rule 68 issued by the Securities and Exchange Commission, and is not a required part of the basic consolidated financial statements prepared in accordance with PFRSs. The components of these financial soundness indicators have been traced to the Group's financial statements as at December 31, 2020 and for each of the three years in the period ended December 31, 2020 and no material exceptions were noted.

SYCIP GORRES VELAYO & CO.

Dhonabee B. Señeres

Partner

CPA Certificate No. 97133

SEC Accreditation No. 1196-AR-2 (Group A),

honatee B. Senura

October 18, 2018, valid until October 17, 2021

Tax Identification No. 201-959-816

BIR Accreditation No. 08-001998-098-2020,

November 27, 2020, valid until November 26, 2023

PTR No. 8534366, January 4, 2021, Makati City

March 4, 2021



DMCI HOLDINGS, INC. AND SUBSIDIARIES INDEX TO CONSOLIDATED COMPANY FINANCIAL STATEMENTS AND SUPPLEMENTARY SCHEDULES

CONSOLIDATED COMPANY FINANCIAL STATEMENTS

Statement of Management's Responsibility for Consolidated Financial Statements

Report of Independent Auditor's Report

Consolidated Statements of Financial Position as of December 31, 2020 and 2019

Consolidated Statements of Comprehensive Income for the Years Ended December 31, 2020, 2019 and 2018

Consolidated Statements of Changes in Equity for the Years Ended December 31, 2020, 2019 and 2018

Consolidated Statements of Cash flows for the Years Ended December 31, 2020, 2019 and 2018

Notes to Consolidated Financial Statements

SUPPLEMENTARY SCHEDULES

Report of Independent Auditors on Supplementary Schedules

- I. Schedules required by Annex 68-J
 - A. Financial Assets
 - B. Amounts Receivable from Directors, Officers, Employees, Related Parties and Principal Stockholders (Other than Related Parties)
 - C. Amounts Receivable from Related Parties which are Eliminated during the Consolidation of Financial Statements
 - D. Long-term Debt
 - E. Indebtedness to Related Parties
 - F. Guarantees of Securities of Other Issuers
 - G. Capital Stock
- II. Reconciliation of Retained Earnings Available for Dividend Declaration (Annex 68-D)
- III. Schedule of Financial Soundness Indicators (Annex 68-E)
- IV. Map of the relationship of the companies within the Group

DMCI HOLDINGS, INC.

SUPPLEMENTARY SCHEDULE OF RETAINED EARNINGS AVAILABLE FOR DIVIDENDS DECLARATION

FOR THE YEAR ENDED DECEMBER 31, 2020

Unappropriated retained earnings, beginning		₽3,804,824,387
Adjustment to beginning unappropriated retained earnings: Treasury shares		7,068,577
Unappropriated retained earnings, adjusted to available for dividend declaration, beginning		3,797,755,810
Net income actually earned/realized during the period:		
Net income during the period closed to retained earnings	4,861,478,496	
Less: Non actual/unrealized income net of tax		
Equity in net income of associate/joint venture	_	
Unrealized actuarial gain	_	
Fair value adjustment (M2M gains)	_	
Fair value adjustment of Investment Property resulting to		
gain	_	
Adjustment due to deviation from PFRS/GAAP-gain	_	
Other unrealized gains or adjustments to the retained		
earnings as a result of certain transactions accounted for		
under the PFRS	_	
Deferred tax asset that reduced the amount of income tax expense	_	
Add: Non-actual losses		
Depreciation on revaluation increment (after tax)	_	
Adjustment due to deviation from PFRS/GAAP-loss	_	
Loss on fair value adjustment of investment property (after		
tax)	_	
Unrealized foreign exchange loss – net (except those		
attributable to cash and cash equivalents)	_	4,861,478,496
Net income actually earned during the period		4,861,478,496
Add (Less):		, , ,
Dividend declarations during the period		(6,373,185,600)
Appropriations of retained earnings during the period		(0,272,102,000)
Reversals of appropriations		
Effects of prior period adjustments		
Treasury shares		
TOTAL RETAINED EARNINGS, END		
AVAILABLE FOR DIVIDEND DECLARATION		₽2,286,048,706

DMCI HOLDINGS, INC. AND SUBSIDIARIES

SUPPLEMENTARY INFORMATION AND DISCLOSURES REQUIRED ON REVISED SRC RULE 68 DECEMBER 31, 2020

Philippine Securities and Exchange Commission (SEC) issued the amended Revised Securities Regulation Code Rule 68, which consolidates the two separate rules and labeled in the amendment as "Part I" and "Part II", respectively. It also prescribed the additional information and schedule requirements for issuers of securities to the public.

Below are the additional information and schedules required by Revised SRC Rule 68, that are relevant to the Group. This information is presented for purposes of filing with the SEC and is not required part of the basic consolidated financial statements.

Schedule A. Financial Assets

Name of issuing entity and association of each issue	Number of shares or principal amount of bonds and notes	Amount shown in the consolidated statements of financial position	Value based on market quotation at end of reporting period	Income received and accrued
Gold and Club Shares* Manila Electric Company	11 38,533	₱138,394,317 11,251,636	₱138,394,317 11,251,636	
Mabuhay Vinyl Corp.	34,889	158,047	158,047	_
Others	1	5,989,000	5,989,000	_
	73,434	₽155,793,000	₽155,793,000	

^{*}Includes shares of stocks from golf and country clubs memberships

Schedule B. Amounts Receivable from Directors, Officers, Employees, Related Parties and Principal Stockholders (other than related parties)

Name and Designation of debtor	Balance at beginning of period	Additions	Amounts collected	Amounts written off	Current	Not current	Balance at end of period
--------------------------------	--------------------------------------	-----------	-------------------	------------------------	---------	-------------	--------------------------

Not applicable. The Group's receivables from officers and employees pertain to ordinary purchases subject to usual terms, travel and expense advances and other transactions arising from the Group's ordinary course of business.

Schedule C. Amounts Receivable from/Payable to Related Parties which are Eliminated during the Consolidation of Financial Statements

The following is the schedule of receivables from related parties, which are eliminated in the consolidated financial statements as at December 31, 2020:

Entity with Receivable Balance	Name of Entity with Payable Balance	Due from related party	Due to related party
Semirara Mining and Power Corporation	Sem-Calaca Power Corporation	₽1,605,464,291	(₱1,605,464,291)
Fil-Euro Asia Nickel Corporation	Zambales Diversified Metals Corporation	863,368,781	(863,368,781)
DMCI Mining Corporation	Fil-Euro Asia Nickel Corporation	853,085,196	(853,085,196)
DMCI Holdings, Inc.	DMCI Mining Corporation	717,719,511	(717,719,511)
DMCI Holdings, Inc.	DMCI Project Developers, Inc.	700,000,000	(700,000,000)
DMCI Mining Corporation	Fil-Asian Strategic Resources & Properties Corporation	656,917,665	(656,917,665)
Fil-Asian Strategic Resources & Properties Corporation	Zambales Diversified Metals Corporation	307,066,425	(307,066,425)
Semirara Mining and Power Corporation	Semirara Claystone, Inc.	222,567,613	(222,567,613)
Semirara Mining and Power Corporation	Southwest Luzon Power Generation Corporation	169,304,543	(169,304,543)
Riviera Land Corporation	DMCI Project Developers, Inc.	134,334,336	(134,334,336)
Beta Electric Corporation	D.M. Consunji, Inc.	115,767,699	(115,767,699)
Fil-Euro Asia Nickel Corporation	Zambales Chromite Mining Company Inc.	96,016,882	(96,016,882)
D.M. Consunji, Inc.	DMCI Project Developers, Inc.	94,105,428	(94,105,428)
D.M. Consunji, Inc.	Semirara Mining and Power Corporation	93,695,090	(93,695,090)
Fil-Asian Strategic Resources & Properties Corporation	Montemina Resources Corporation	85,662,222	(85,662,222)
Hampstead Gardens Corporation	DMCI Project Developers, Inc.	85,447,210	(85,447,210)
D.M. Consunji, Inc.	Sem-Calaca Power Corporation	81,625,288	(81,625,288)

Entity with Receivable Balance	Name of Entity with Payable Balance	Due from related party	Due to related party
DMCI Project Developers, Inc.	DMCI Homes Property Management Corporation	75,530,968	(75,530,968)
Southwest Luzon Power Generation Corporation	Sem-Calaca RES Corporation	66,899,479	(66,899,479)
Fil-Asian Strategic Resources & Properties Corporation	Montague Resources Philippines Corporation	42,004,257	(42,004,257)
Semirara Mining and Power Corporation	DMCI Masbate Power Corporation	38,709,058	(38,709,058)
D.M. Consunji, Inc.	DMCI Masbate Power Corporation	36,500,324	(36,500,324)
Zambales Diversified Metals Corporation	Zambales Chromite Mining Company Inc.	29,064,608	(29,064,608)
DMCI Project Developers, Inc.	DMCI-PDI Hotels, Inc.	26,020,496	(26,020,496)
Berong Nickel Corporation	Ulugan Nickel Corporation	23,346,386	(23,346,386)
DMCI Mining Corporation	Berong Nickel Corporation	21,555,792	(21,555,792)
DMCI Mining Corporation	Ulugan Nickel Corporation	19,068,056	(19,068,056)
Semirara Mining and Power Corporation	Southeast Luzon Power Generation Corporation	17,606,172	(17,606,172)
Fil-Euro Asia Nickel Corporation	Zamnorth Holdings Corporation	14,932,314	(14,932,314)
Semirara Mining and Power Corporation	St. Raphael Power Generation Corporation	10,468,829	(10,468,829)
DMCI Mining Corporation	TMM Management, Inc.	7,379,227	(7,379,227)
D.M. Consunji, Inc.	DMCI Power Corportion	5,147,557	(5,147,557)
Montemina Resources Corporation	Zamnorth Holdings Corporation	2,753,502	(2,753,502)
Zamnorth Holdings Corporation	Zambales Chromite Mining Company Inc.	2,738,271	(2,738,271)
Sem-Calaca Power Corporation	Southwest Luzon Power Generation Corporation	2,582,821	(2,582,821)
Fil-Asian Strategic Resources & Properties Corporation	Zambales Chromite Mining Company Inc.	2,480,941	(2,480,941)
Fil-Asian Strategic Resources & Properties Corporation	ZDMC Holdings Corporation	2,475,582	(2,475,582)
Berong Nickel Corporation	TMM Management, Inc.	2,397,111	(2,397,111)
Montemina Resources Corporation	Zambales Chromite Mining Company Inc.	2,291,646	(2,291,646)
DMCI Mining Corporation	Zambales Chromite Mining Company Inc.	1,986,639	(1,986,639)
DMCI Mining Corporation	Zambales Diversified Metals Corporation	1,678,936	(1,678,936)
Sem-Calaca Power Corporation	St. Raphael Power Generation Corporation	1,042,628	(1,042,628)
D.M. Consunji, Inc.	Southwest Luzon Power Generation Corporation	914,858	(914,858)
D.M. Consunji, Inc.	DMCI Technical Training Center	830,535	(830,535)

Entity with Receivable Balance	Name of Entity with Payable Balance	Due from related party	Due to related party
D.M. Consunji, Inc.	Raco Haven Automation Philippines, Inc.	752,120	(752,120)
Berong Nickel Corporation	Ulugan Resouces Holdings, Inc.	730,763	(730,763)
Fil-Asian Strategic Resources & Properties Corporation	Zambales Nickel Processing Corporation	711,502	(711,502)
DMCI Power Corportion	St. Raphael Power Generation Corporation	626,175	(626,175)
Semirara Mining and Power Corporation	Semirara Energy Utilities, Inc.	610,193	(610,193)
Fil-Asian Strategic Resources & Properties Corporation	Heraan Holdings, Inc.	551,678	(551,678)
Fil-Euro Asia Nickel Corporation	Zambales Nickel Processing Corporation	362,913	(362,913)
DMCI Mining Corporation	Ulugan Resouces Holdings, Inc.	358,492	(358,492)
D.M. Consunji, Inc.	DMCI Homes Property Management Corporation	276,409	(276,409)
Semirara Mining and Power Corporation	Sem-Calaca Industrial Park Developers, Inc.	238,320	(238,320)
DMCI Project Developers, Inc.	Zenith	236,658	(236,658)
Fil-Asian Strategic Resources & Properties Corporation	Mt. Lanat Metals Corporation	226,421	(226,421)
Fil-Asian Strategic Resources & Properties Corporation	Zamnorth Holdings Corporation	189,827	(189,827)
Montemina Resources Corporation	Zambales Nickel Processing Corporation	100,889	(100,889)
Zambales Chromite Mining Company Inc.	Montague Resources Philippines Corporation	86,069	(86,069)
Sem-Calaca Power Corporation	Sem-Calaca Industrial Park Developers, Inc.	83,606	(83,606)
Sem-Calaca Power Corporation	Southeast Luzon Power Generation Corporation	83,606	(83,606)
Fil-Asian Strategic Resources & Properties Corporation	Fil-Euro Asia Nickel Corporation	54,558	(54,558)
D.M. Consunji, Inc.	DMCI-PDI Hotels, Inc.	14,370	(14,370)
Berong Nickel Corporation	DMCI Mining Corporation	1,120	(1,120)
Zambales Diversified Metals Corporation	Heraan Holdings, Inc.	950	(950)
Zambales Diversified Metals Corporation	Zambales Nickel Processing Corporation	700	(700)
DMCI Homes Property Management Corporation	DMCI-PDI Hotels, Inc.	394	(394)

As of December 31, 2020, the balances above of due from and due to related parties are expected to be realized and settled within twelve months from the reporting date and are classified under current assets and liabilities. There were no amounts written off during the year.

Schedule D. Long-term Debt
Below is the schedule of long-term debt (net of unamortized debt issue cost) of the Group:

Title of issue and type of obligation	Amount authorized by indenture	Amount shown under caption "Current portion of long-term debt" in related balance sheet	"Long-term debt" in related
Peso denominated loans	₽17,774,036,659	₽2,593,396,913	₽15,180,639,746
Term loan and corporate notes	28,060,427,388	2,616,374,733	25,444,052,655
Liabilities on Installment Contract			
Receivable	55,652,871	17,179,947	38,472,924
HomeSaver Bonds	198,793,240	198,793,240	
	46,088,910,158	₽5,425,744,833	₽40,663,165,325

Schedule E. Indebtedness to Related Parties (Long-term Loans from Related Companies)

Name of related party	Balance at beginning of period	Balance at end of period
-----------------------	--------------------------------	--------------------------

NOT APPLICABLE

Schedule F. Guarantees of Securities of Other Issuers

Name of issuing entity of securities guaranteed by the group for which this statements is filed	Title of issue of each class of securities guaranteed	Total amount guaranteed and outstanding	Amount of owned by person for which statement is filed	Nature of guarantee
---	---	---	--	---------------------

NOT APPLICABLE

Schedule G. Capital Stock

		Number of shares	Number of shares	Number of shares held by		
Title of issue	Number of shares authorized	issued and outstanding at shown under related balance sheet caption	reserved for options, warrants, conversion and other rights	Related parties	Directors, officers and employees	Others
Preferred stock - ₱1 par value						
cumulative and convertible	100,000,000	960	_	_	_	960
Common stock - ₱1 par value	19,900,000,000	13,277,470,000	_	9,083,741,300	591,956,664	3,601,772,036
	20,000,000,000	13,277,470,960	_	9,083,741,300	591,956,664	3,601,772,996

DMCI HOLDINGS, INC. AND SUBSIDIARIES

SCHEDULE OF FINANCIAL SOUNDNESS INDICATORS FOR THE YEAR ENDED DECEMBER 31, 2020 AND 2019

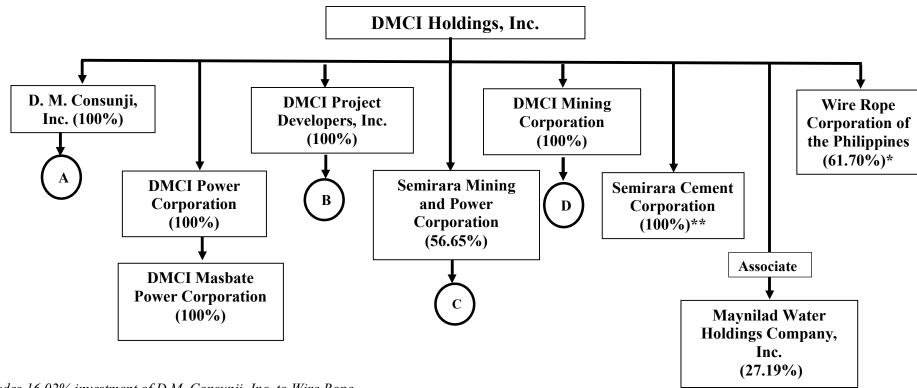
Ratio	Formula	Current Year	Prior Year
Current ratio	Current assets/Current liabilities	231%	218%
Acid test ratio	Quick assets/Current liabilities	81%	76%
Solvency ratio	Net income plus Depreciation / Total liabilities	15%	25%
Debt-to-equity ratio	Total interest-bearing debt/Total stockholders' equity	51%	46%
Net debt-to-equity ratio	Total interest-bearing debt less Cash and cash equivalents /Total stockholders' equity	33%	25%
Asset-to-equity ratio	Total assets/Total stockholders' equity	202%	195%
Interest coverage ratio	EBIT/Interest paid during the year	4x	6x
Return on equity	Net income attributable to equity holders/Average total stockholders' equity	7%	13%
Return on assets	Net income /Average total assets	4%	9%
Net profit margin	Net income /Revenue	11%	17%

DMCI HOLDINGS, INC.

MAP OF RELATIONSHIPS OF THE COMPANIES WITHIN THE GROUP

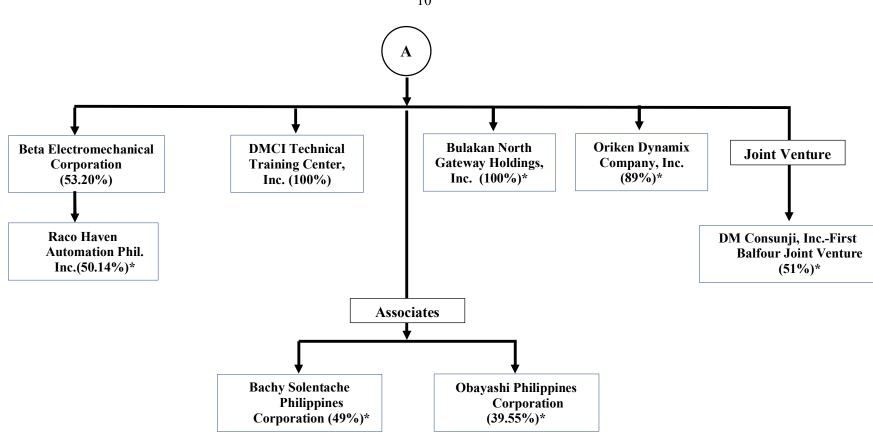
Group Structure

Below is a map showing the relationship between and among the Group as of December 31, 2020:

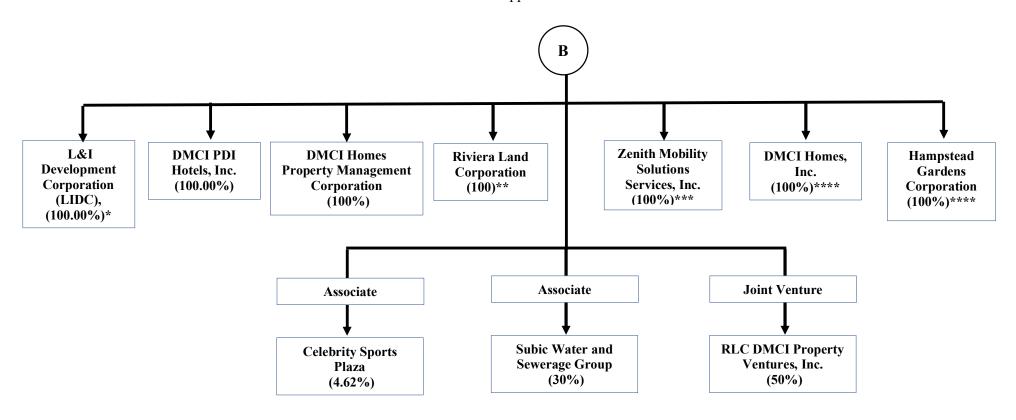


^{*} Includes 16.02% investment of D.M. Consunji, Inc. to Wire Rope.

^{**}Non-operating entity



^{*}Non-operating entities

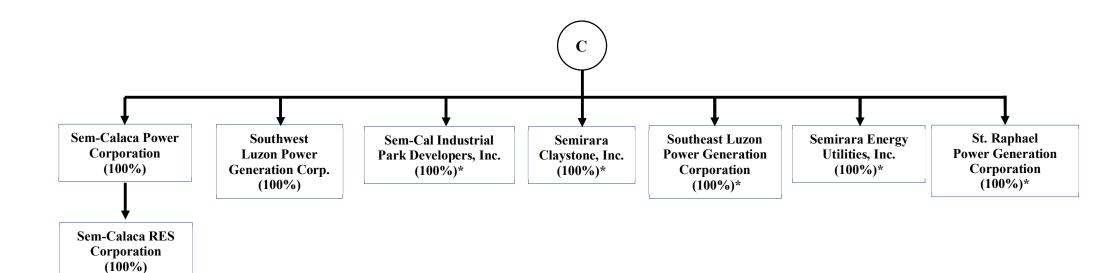


* Acquired in 2020

** Includes the 34.12% interest of DMCI

*** Equity interest increased from 51% to 100% in 2020

**** Liquidating as of December 31, 2020



^{*}Non-operating entities

